

Global 1,3,5,2,4,6-triazatriphosphorine Market Growth 2023-2029

https://marketpublishers.com/r/GD4F7F96A948EN.html

Date: November 2023

Pages: 82

Price: US\$ 3,660.00 (Single User License)

ID: GD4F7F96A948EN

Abstracts

The report requires updating with new data and is sent in 48 hours after order is placed.

According to our LPI (LP Information) latest study, the global 1,3,5,2,4,6-triazatriphosphorine market size was valued at US\$ million in 2022. With growing demand in downstream market, the 1,3,5,2,4,6-triazatriphosphorine is forecast to a readjusted size of US\$ million by 2029 with a CAGR of % during review period.

The research report highlights the growth potential of the global 1,3,5,2,4,6-triazatriphosphorine market. 1,3,5,2,4,6-triazatriphosphorine are expected to show stable growth in the future market. However, product differentiation, reducing costs, and supply chain optimization remain crucial for the widespread adoption of 1,3,5,2,4,6-triazatriphosphorine. Market players need to invest in research and development, forge strategic partnerships, and align their offerings with evolving consumer preferences to capitalize on the immense opportunities presented by the 1,3,5,2,4,6-triazatriphosphorine market.

Key Features:

The report on 1,3,5,2,4,6-triazatriphosphorine market reflects various aspects and provide valuable insights into the industry.

Market Size and Growth: The research report provide an overview of the current size and growth of the 1,3,5,2,4,6-triazatriphosphorine market. It may include historical data, market segmentation by Type (e.g., 99.5% Purity, 99.9% Purity), and regional breakdowns.



Market Drivers and Challenges: The report can identify and analyse the factors driving the growth of the 1,3,5,2,4,6-triazatriphosphorine market, such as government regulations, environmental concerns, technological advancements, and changing consumer preferences. It can also highlight the challenges faced by the industry, including infrastructure limitations, range anxiety, and high upfront costs.

Competitive Landscape: The research report provides analysis of the competitive landscape within the 1,3,5,2,4,6-triazatriphosphorine market. It includes profiles of key players, their market share, strategies, and product offerings. The report can also highlight emerging players and their potential impact on the market.

Technological Developments: The research report can delve into the latest technological developments in the 1,3,5,2,4,6-triazatriphosphorine industry. This include advancements in 1,3,5,2,4,6-triazatriphosphorine technology, 1,3,5,2,4,6-triazatriphosphorine new entrants, 1,3,5,2,4,6-triazatriphosphorine new investment, and other innovations that are shaping the future of 1,3,5,2,4,6-triazatriphosphorine.

Downstream Procumbent Preference: The report can shed light on customer procumbent behaviour and adoption trends in the 1,3,5,2,4,6-triazatriphosphorine market. It includes factors influencing customer ' purchasing decisions, preferences for 1,3,5,2,4,6-triazatriphosphorine product.

Government Policies and Incentives: The research report analyse the impact of government policies and incentives on the 1,3,5,2,4,6-triazatriphosphorine market. This may include an assessment of regulatory frameworks, subsidies, tax incentives, and other measures aimed at promoting 1,3,5,2,4,6-triazatriphosphorine market. The report also evaluates the effectiveness of these policies in driving market growth.

Environmental Impact and Sustainability: The research report assess the environmental impact and sustainability aspects of the 1,3,5,2,4,6-triazatriphosphorine market.

Market Forecasts and Future Outlook: Based on the analysis conducted, the research report provide market forecasts and outlook for the 1,3,5,2,4,6-triazatriphosphorine industry. This includes projections of market size, growth rates, regional trends, and predictions on technological advancements and policy developments.

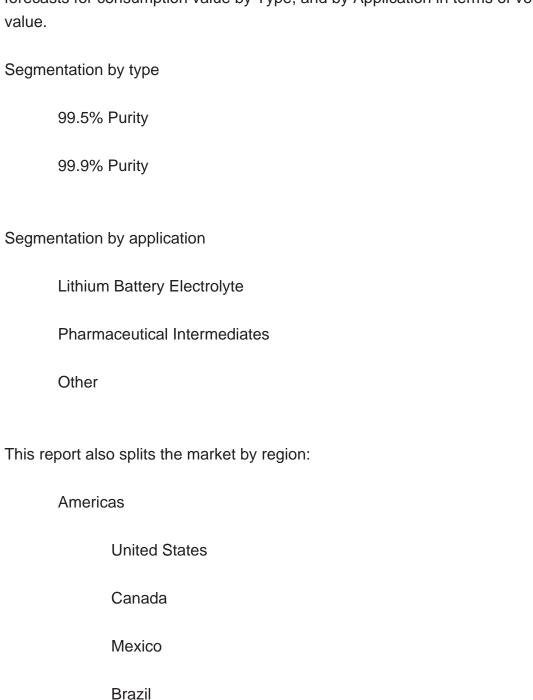
Recommendations and Opportunities: The report conclude with recommendations for industry stakeholders, policymakers, and investors. It highlights potential opportunities



for market players to capitalize on emerging trends, overcome challenges, and contribute to the growth and development of the 1,3,5,2,4,6-triazatriphosphorine market.

Market Segmentation:

1,3,5,2,4,6-triazatriphosphorine market is split by Type and by Application. For the period 2018-2029, the growth among segments provides accurate calculations and forecasts for consumption value by Type, and by Application in terms of volume and value.





	China	
	Japan	
	Korea	
	Southeast Asia	
	India	
	Australia	
Europe		
	Germany	
	France	
	UK	
	Italy	
	Russia	
Middle East & Africa		
	Egypt	
	South Africa	
	Israel	
	Turkey	
	GCC Countries	

The below companies that are profiled have been selected based on inputs gathered



from primary experts and analyzing the company's coverage, product portfolio, its market penetration.

Yuji SiFluo

Hubei Yunmei Technology

Suzhou Yacoo Science

Key Questions Addressed in this Report

What is the 10-year outlook for the global 1,3,5,2,4,6-triazatriphosphorine market?

What factors are driving 1,3,5,2,4,6-triazatriphosphorine market growth, globally and by region?

Which technologies are poised for the fastest growth by market and region?

How do 1,3,5,2,4,6-triazatriphosphorine market opportunities vary by end market size?

How does 1,3,5,2,4,6-triazatriphosphorine break out type, application?



Contents

The report requires updating with new data and is sent in 48 hours after order is placed.

According to our LPI (LP Information) latest study, the global 1,3,5,2,4,6-triazatriphosphorine market size was valued at US\$ million in 2022. With growing demand in downstream market, the 1,3,5,2,4,6-triazatriphosphorine is forecast to a readjusted size of US\$ million by 2029 with a CAGR of % during review period.

The research report highlights the growth potential of the global 1,3,5,2,4,6-triazatriphosphorine market. 1,3,5,2,4,6-triazatriphosphorine are expected to show stable growth in the future market. However, product differentiation, reducing costs, and supply chain optimization remain crucial for the widespread adoption of 1,3,5,2,4,6-triazatriphosphorine. Market players need to invest in research and development, forge strategic partnerships, and align their offerings with evolving consumer preferences to capitalize on the immense opportunities presented by the 1,3,5,2,4,6-triazatriphosphorine market.

Key Features:

The report on 1,3,5,2,4,6-triazatriphosphorine market reflects various aspects and provide valuable insights into the industry.

Market Size and Growth: The research report provide an overview of the current size and growth of the 1,3,5,2,4,6-triazatriphosphorine market. It may include historical data, market segmentation by Type (e.g., 99.5% Purity, 99.9% Purity), and regional breakdowns.

Market Drivers and Challenges: The report can identify and analyse the factors driving the growth of the 1,3,5,2,4,6-triazatriphosphorine market, such as government regulations, environmental concerns, technological advancements, and changing consumer preferences. It can also highlight the challenges faced by the industry, including infrastructure limitations, range anxiety, and high upfront costs.

Competitive Landscape: The research report provides analysis of the competitive landscape within the 1,3,5,2,4,6-triazatriphosphorine market. It includes profiles of key players, their market share, strategies, and product offerings. The report can also highlight emerging players and their potential impact on the market.



Technological Developments: The research report can delve into the latest technological developments in the 1,3,5,2,4,6-triazatriphosphorine industry. This include advancements in 1,3,5,2,4,6-triazatriphosphorine technology,

1,3,5,2,4,6-triazatriphosphorine new entrants, 1,3,5,2,4,6-triazatriphosphorine new investment, and other innovations that are shaping the future of 1,3,5,2,4,6-triazatriphosphorine.

Downstream Procumbent Preference: The report can shed light on customer procumbent behaviour and adoption trends in the 1,3,5,2,4,6-triazatriphosphorine market. It includes factors influencing customer 'purchasing decisions, preferences for 1,3,5,2,4,6-triazatriphosphorine product.

Government Policies and Incentives: The research report analyse the impact of government policies and incentives on the 1,3,5,2,4,6-triazatriphosphorine market. This may include an assessment of regulatory frameworks, subsidies, tax incentives, and other measures aimed at promoting 1,3,5,2,4,6-triazatriphosphorine market. The report also evaluates the effectiveness of these policies in driving market growth.

Environmental Impact and Sustainability: The research report assess the environmental impact and sustainability aspects of the 1,3,5,2,4,6-triazatriphosphorine market.

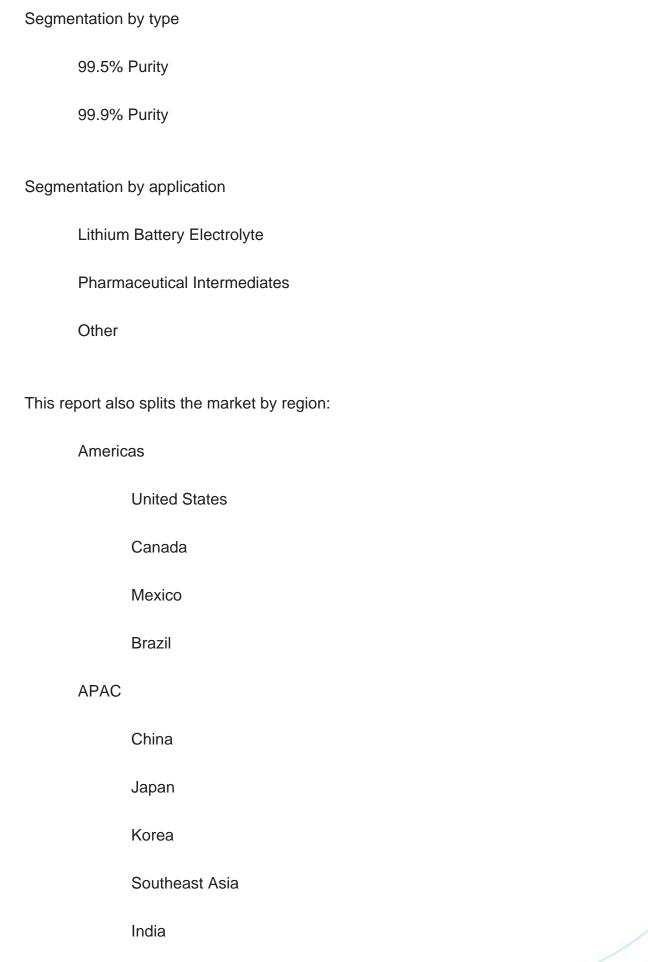
Market Forecasts and Future Outlook: Based on the analysis conducted, the research report provide market forecasts and outlook for the 1,3,5,2,4,6-triazatriphosphorine industry. This includes projections of market size, growth rates, regional trends, and predictions on technological advancements and policy developments.

Recommendations and Opportunities: The report conclude with recommendations for industry stakeholders, policymakers, and investors. It highlights potential opportunities for market players to capitalize on emerging trends, overcome challenges, and contribute to the growth and development of the 1,3,5,2,4,6-triazatriphosphorine market.

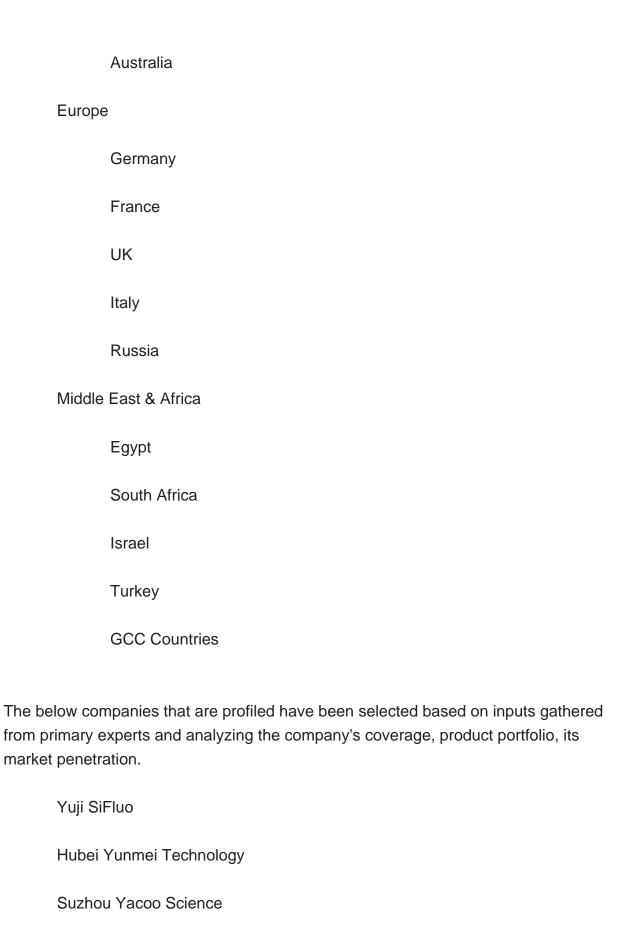
Market Segmentation:

1,3,5,2,4,6-triazatriphosphorine market is split by Type and by Application. For the period 2018-2029, the growth among segments provides accurate calculations and forecasts for consumption value by Type, and by Application in terms of volume and value.











Key Questions Addressed in this Report

What is the 10-year outlook for the global 1,3,5,2,4,6-triazatriphosphorine market?

What factors are driving 1,3,5,2,4,6-triazatriphosphorine market growth, globally and by region?

Which technologies are poised for the fastest growth by market and region?

How do 1,3,5,2,4,6-triazatriphosphorine market opportunities vary by end market size?

How does 1,3,5,2,4,6-triazatriphosphorine break out type, application?



List Of Tables

LIST OF TABLES

Table 1. 1,3,5,2,4,6-triazatriphosphorine Annual Sales CAGR by Geographic Region (2018, 2022 & 2029) & (\$ millions)

Table 2. 1,3,5,2,4,6-triazatriphosphorine Annual Sales CAGR by Country/Region (2018, 2022 & 2029) & (\$ millions)

Table 3. Major Players of 99.5% Purity

Table 4. Major Players of 99.9% Purity

Table 5. Global 1,3,5,2,4,6-triazatriphosphorine Sales by Type (2018-2023) & (Tons)

Table 6. Global 1,3,5,2,4,6-triazatriphosphorine Sales Market Share by Type (2018-2023)

Table 7. Global 1,3,5,2,4,6-triazatriphosphorine Revenue by Type (2018-2023) & (\$million)

Table 8. Global 1,3,5,2,4,6-triazatriphosphorine Revenue Market Share by Type (2018-2023)

Table 9. Global 1,3,5,2,4,6-triazatriphosphorine Sale Price by Type (2018-2023) & (US\$/Ton)

Table 10. Global 1,3,5,2,4,6-triazatriphosphorine Sales by Application (2018-2023) & (Tons)

Table 11. Global 1,3,5,2,4,6-triazatriphosphorine Sales Market Share by Application (2018-2023)

Table 12. Global 1,3,5,2,4,6-triazatriphosphorine Revenue by Application (2018-2023)

Table 13. Global 1,3,5,2,4,6-triazatriphosphorine Revenue Market Share by Application (2018-2023)

Table 14. Global 1,3,5,2,4,6-triazatriphosphorine Sale Price by Application (2018-2023) & (US\$/Ton)

Table 15. Global 1,3,5,2,4,6-triazatriphosphorine Sales by Company (2018-2023) & (Tons)

Table 16. Global 1,3,5,2,4,6-triazatriphosphorine Sales Market Share by Company (2018-2023)

Table 17. Global 1,3,5,2,4,6-triazatriphosphorine Revenue by Company (2018-2023) (\$ Millions)

Table 18. Global 1,3,5,2,4,6-triazatriphosphorine Revenue Market Share by Company (2018-2023)

Table 19. Global 1,3,5,2,4,6-triazatriphosphorine Sale Price by Company (2018-2023) & (US\$/Ton)

Table 20. Key Manufacturers 1,3,5,2,4,6-triazatriphosphorine Producing Area



Distribution and Sales Area

Table 21. Players 1,3,5,2,4,6-triazatriphosphorine Products Offered

Table 22. 1,3,5,2,4,6-triazatriphosphorine Concentration Ratio (CR3, CR5 and CR10) & (2018-2023)

Table 23. New Products and Potential Entrants

Table 24. Mergers & Acquisitions, Expansion

Table 25. Global 1,3,5,2,4,6-triazatriphosphorine Sales by Geographic Region (2018-2023) & (Tons)

Table 26. Global 1,3,5,2,4,6-triazatriphosphorine Sales Market Share Geographic Region (2018-2023)

Table 27. Global 1,3,5,2,4,6-triazatriphosphorine Revenue by Geographic Region (2018-2023) & (\$ millions)

Table 28. Global 1,3,5,2,4,6-triazatriphosphorine Revenue Market Share by Geographic Region (2018-2023)

Table 29. Global 1,3,5,2,4,6-triazatriphosphorine Sales by Country/Region (2018-2023) & (Tons)

Table 30. Global 1,3,5,2,4,6-triazatriphosphorine Sales Market Share by Country/Region (2018-2023)

Table 31. Global 1,3,5,2,4,6-triazatriphosphorine Revenue by Country/Region (2018-2023) & (\$ millions)

Table 32. Global 1,3,5,2,4,6-triazatriphosphorine Revenue Market Share by Country/Region (2018-2023)

Table 33. Americas 1,3,5,2,4,6-triazatriphosphorine Sales by Country (2018-2023) & (Tons)

Table 34. Americas 1,3,5,2,4,6-triazatriphosphorine Sales Market Share by Country (2018-2023)

Table 35. Americas 1,3,5,2,4,6-triazatriphosphorine Revenue by Country (2018-2023) & (\$ Millions)

Table 36. Americas 1,3,5,2,4,6-triazatriphosphorine Revenue Market Share by Country (2018-2023)

Table 37. Americas 1,3,5,2,4,6-triazatriphosphorine Sales by Type (2018-2023) & (Tons)

Table 38. Americas 1,3,5,2,4,6-triazatriphosphorine Sales by Application (2018-2023) & (Tons)

Table 39. APAC 1,3,5,2,4,6-triazatriphosphorine Sales by Region (2018-2023) & (Tons)

Table 40. APAC 1,3,5,2,4,6-triazatriphosphorine Sales Market Share by Region (2018-2023)

Table 41. APAC 1,3,5,2,4,6-triazatriphosphorine Revenue by Region (2018-2023) & (\$ Millions)



- Table 42. APAC 1,3,5,2,4,6-triazatriphosphorine Revenue Market Share by Region (2018-2023)
- Table 43. APAC 1,3,5,2,4,6-triazatriphosphorine Sales by Type (2018-2023) & (Tons)
- Table 44. APAC 1,3,5,2,4,6-triazatriphosphorine Sales by Application (2018-2023) & (Tons)
- Table 45. Europe 1,3,5,2,4,6-triazatriphosphorine Sales by Country (2018-2023) & (Tons)
- Table 46. Europe 1,3,5,2,4,6-triazatriphosphorine Sales Market Share by Country (2018-2023)
- Table 47. Europe 1,3,5,2,4,6-triazatriphosphorine Revenue by Country (2018-2023) & (\$ Millions)
- Table 48. Europe 1,3,5,2,4,6-triazatriphosphorine Revenue Market Share by Country (2018-2023)
- Table 49. Europe 1,3,5,2,4,6-triazatriphosphorine Sales by Type (2018-2023) & (Tons)
- Table 50. Europe 1,3,5,2,4,6-triazatriphosphorine Sales by Application (2018-2023) & (Tons)
- Table 51. Middle East & Africa 1,3,5,2,4,6-triazatriphosphorine Sales by Country (2018-2023) & (Tons)
- Table 52. Middle East & Africa 1,3,5,2,4,6-triazatriphosphorine Sales Market Share by Country (2018-2023)
- Table 53. Middle East & Africa 1,3,5,2,4,6-triazatriphosphorine Revenue by Country (2018-2023) & (\$ Millions)
- Table 54. Middle East & Africa 1,3,5,2,4,6-triazatriphosphorine Revenue Market Share by Country (2018-2023)
- Table 55. Middle East & Africa 1,3,5,2,4,6-triazatriphosphorine Sales by Type (2018-2023) & (Tons)
- Table 56. Middle East & Africa 1,3,5,2,4,6-triazatriphosphorine Sales by Application (2018-2023) & (Tons)
- Table 57. Key Market Drivers & Growth Opportunities of 1,3,5,2,4,6-triazatriphosphorine
- Table 58. Key Market Challenges & Risks of 1,3,5,2,4,6-triazatriphosphorine
- Table 59. Key Industry Trends of 1,3,5,2,4,6-triazatriphosphorine
- Table 60. 1,3,5,2,4,6-triazatriphosphorine Raw Material
- Table 61. Key Suppliers of Raw Materials
- Table 62. 1,3,5,2,4,6-triazatriphosphorine Distributors List
- Table 63. 1,3,5,2,4,6-triazatriphosphorine Customer List
- Table 64. Global 1,3,5,2,4,6-triazatriphosphorine Sales Forecast by Region (2024-2029) & (Tons)
- Table 65. Global 1,3,5,2,4,6-triazatriphosphorine Revenue Forecast by Region (2024-2029) & (\$ millions)



Table 66. Americas 1,3,5,2,4,6-triazatriphosphorine Sales Forecast by Country (2024-2029) & (Tons)

Table 67. Americas 1,3,5,2,4,6-triazatriphosphorine Revenue Forecast by Country (2024-2029) & (\$ millions)

Table 68. APAC 1,3,5,2,4,6-triazatriphosphorine Sales Forecast by Region (2024-2029) & (Tons)

Table 69. APAC 1,3,5,2,4,6-triazatriphosphorine Revenue Forecast by Region (2024-2029) & (\$ millions)

Table 70. Europe 1,3,5,2,4,6-triazatriphosphorine Sales Forecast by Country (2024-2029) & (Tons)

Table 71. Europe 1,3,5,2,4,6-triazatriphosphorine Revenue Forecast by Country (2024-2029) & (\$ millions)

Table 72. Middle East & Africa 1,3,5,2,4,6-triazatriphosphorine Sales Forecast by Country (2024-2029) & (Tons)

Table 73. Middle East & Africa 1,3,5,2,4,6-triazatriphosphorine Revenue Forecast by Country (2024-2029) & (\$ millions)

Table 74. Global 1,3,5,2,4,6-triazatriphosphorine Sales Forecast by Type (2024-2029) & (Tons)

Table 75. Global 1,3,5,2,4,6-triazatriphosphorine Revenue Forecast by Type (2024-2029) & (\$ Millions)

Table 76. Global 1,3,5,2,4,6-triazatriphosphorine Sales Forecast by Application (2024-2029) & (Tons)

Table 77. Global 1,3,5,2,4,6-triazatriphosphorine Revenue Forecast by Application (2024-2029) & (\$ Millions)

Table 78. Yuji SiFluo Basic Information, 1,3,5,2,4,6-triazatriphosphorine Manufacturing Base, Sales Area and Its Competitors

Table 79. Yuji SiFluo 1,3,5,2,4,6-triazatriphosphorine Product Portfolios and Specifications

Table 80. Yuji SiFluo 1,3,5,2,4,6-triazatriphosphorine Sales (Tons), Revenue (\$ Million), Price (US\$/Ton) and Gross Margin (2018-2023)

Table 81. Yuji SiFluo Main Business

Table 82. Yuji SiFluo Latest Developments

Table 83. Hubei Yunmei Technology Basic Information, 1,3,5,2,4,6-triazatriphosphorine Manufacturing Base, Sales Area and Its Competitors

Table 84. Hubei Yunmei Technology 1,3,5,2,4,6-triazatriphosphorine Product Portfolios and Specifications

Table 85. Hubei Yunmei Technology 1,3,5,2,4,6-triazatriphosphorine Sales (Tons),

Revenue (\$ Million), Price (US\$/Ton) and Gross Margin (2018-2023)

Table 86. Hubei Yunmei Technology Main Business



Table 87. Hubei Yunmei Technology Latest Developments

Table 88. Suzhou Yacoo Science Basic Information, 1,3,5,2,4,6-triazatriphosphorine Manufacturing Base, Sales Area and Its Competitors

Table 89. Suzhou Yacoo Science 1,3,5,2,4,6-triazatriphosphorine Product Portfolios and Specifications

Table 90. Suzhou Yacoo Science 1,3,5,2,4,6-triazatriphosphorine Sales (Tons),

Revenue (\$ Million), Price (US\$/Ton) and Gross Margin (2018-2023)

Table 91. Suzhou Yacoo Science Main Business

Table 92. Suzhou Yacoo Science Latest Developments



List Of Figures

LIST OF FIGURES

- Figure 1. Picture of 1,3,5,2,4,6-triazatriphosphorine
- Figure 2. 1,3,5,2,4,6-triazatriphosphorine Report Years Considered
- Figure 3. Research Objectives
- Figure 4. Research Methodology
- Figure 5. Research Process and Data Source
- Figure 6. Global 1,3,5,2,4,6-triazatriphosphorine Sales Growth Rate 2018-2029 (Tons)
- Figure 7. Global 1,3,5,2,4,6-triazatriphosphorine Revenue Growth Rate 2018-2029 (\$ Millions)
- Figure 8. 1,3,5,2,4,6-triazatriphosphorine Sales by Region (2018, 2022 & 2029) & (\$ Millions)
- Figure 9. Product Picture of 99.5% Purity
- Figure 10. Product Picture of 99.9% Purity
- Figure 11. Global 1,3,5,2,4,6-triazatriphosphorine Sales Market Share by Type in 2022
- Figure 12. Global 1,3,5,2,4,6-triazatriphosphorine Revenue Market Share by Type (2018-2023)
- Figure 13. 1,3,5,2,4,6-triazatriphosphorine Consumed in Lithium Battery Electrolyte
- Figure 14. Global 1,3,5,2,4,6-triazatriphosphorine Market: Lithium Battery Electrolyte (2018-2023) & (Tons)
- Figure 15. 1,3,5,2,4,6-triazatriphosphorine Consumed in Pharmaceutical Intermediates
- Figure 16. Global 1,3,5,2,4,6-triazatriphosphorine Market: Pharmaceutical Intermediates (2018-2023) & (Tons)
- Figure 17. 1,3,5,2,4,6-triazatriphosphorine Consumed in Other
- Figure 18. Global 1,3,5,2,4,6-triazatriphosphorine Market: Other (2018-2023) & (Tons)
- Figure 19. Global 1,3,5,2,4,6-triazatriphosphorine Sales Market Share by Application (2022)
- Figure 20. Global 1,3,5,2,4,6-triazatriphosphorine Revenue Market Share by Application in 2022
- Figure 21. 1,3,5,2,4,6-triazatriphosphorine Sales Market by Company in 2022 (Tons)
- Figure 22. Global 1,3,5,2,4,6-triazatriphosphorine Sales Market Share by Company in 2022
- Figure 23. 1,3,5,2,4,6-triazatriphosphorine Revenue Market by Company in 2022 (\$ Million)
- Figure 24. Global 1,3,5,2,4,6-triazatriphosphorine Revenue Market Share by Company in 2022
- Figure 25. Global 1,3,5,2,4,6-triazatriphosphorine Sales Market Share by Geographic



Region (2018-2023)

Figure 26. Global 1,3,5,2,4,6-triazatriphosphorine Revenue Market Share by Geographic Region in 2022

Figure 27. Americas 1,3,5,2,4,6-triazatriphosphorine Sales 2018-2023 (Tons)

Figure 28. Americas 1,3,5,2,4,6-triazatriphosphorine Revenue 2018-2023 (\$ Millions)

Figure 29. APAC 1,3,5,2,4,6-triazatriphosphorine Sales 2018-2023 (Tons)

Figure 30. APAC 1,3,5,2,4,6-triazatriphosphorine Revenue 2018-2023 (\$ Millions)

Figure 31. Europe 1,3,5,2,4,6-triazatriphosphorine Sales 2018-2023 (Tons)

Figure 32. Europe 1,3,5,2,4,6-triazatriphosphorine Revenue 2018-2023 (\$ Millions)

Figure 33. Middle East & Africa 1,3,5,2,4,6-triazatriphosphorine Sales 2018-2023 (Tons)

Figure 34. Middle East & Africa 1,3,5,2,4,6-triazatriphosphorine Revenue 2018-2023 (\$ Millions)

Figure 35. Americas 1,3,5,2,4,6-triazatriphosphorine Sales Market Share by Country in 2022

Figure 36. Americas 1,3,5,2,4,6-triazatriphosphorine Revenue Market Share by Country in 2022

Figure 37. Americas 1,3,5,2,4,6-triazatriphosphorine Sales Market Share by Type (2018-2023)

Figure 38. Americas 1,3,5,2,4,6-triazatriphosphorine Sales Market Share by Application (2018-2023)

Figure 39. United States 1,3,5,2,4,6-triazatriphosphorine Revenue Growth 2018-2023 (\$ Millions)

Figure 40. Canada 1,3,5,2,4,6-triazatriphosphorine Revenue Growth 2018-2023 (\$ Millions)

Figure 41. Mexico 1,3,5,2,4,6-triazatriphosphorine Revenue Growth 2018-2023 (\$ Millions)

Figure 42. Brazil 1,3,5,2,4,6-triazatriphosphorine Revenue Growth 2018-2023 (\$ Millions)

Figure 43. APAC 1,3,5,2,4,6-triazatriphosphorine Sales Market Share by Region in 2022

Figure 44. APAC 1,3,5,2,4,6-triazatriphosphorine Revenue Market Share by Regions in 2022

Figure 45. APAC 1,3,5,2,4,6-triazatriphosphorine Sales Market Share by Type (2018-2023)

Figure 46. APAC 1,3,5,2,4,6-triazatriphosphorine Sales Market Share by Application (2018-2023)

Figure 47. China 1,3,5,2,4,6-triazatriphosphorine Revenue Growth 2018-2023 (\$ Millions)

Figure 48. Japan 1,3,5,2,4,6-triazatriphosphorine Revenue Growth 2018-2023 (\$



Millions)

Figure 49. South Korea 1,3,5,2,4,6-triazatriphosphorine Revenue Growth 2018-2023 (\$ Millions)

Figure 50. Southeast Asia 1,3,5,2,4,6-triazatriphosphorine Revenue Growth 2018-2023 (\$ Millions)

Figure 51. India 1,3,5,2,4,6-triazatriphosphorine Revenue Growth 2018-2023 (\$ Millions)

Figure 52. Australia 1,3,5,2,4,6-triazatriphosphorine Revenue Growth 2018-2023 (\$ Millions)

Figure 53. China Taiwan 1,3,5,2,4,6-triazatriphosphorine Revenue Growth 2018-2023 (\$ Millions)

Figure 54. Europe 1,3,5,2,4,6-triazatriphosphorine Sales Market Share by Country in 2022

Figure 55. Europe 1,3,5,2,4,6-triazatriphosphorine Revenue Market Share by Country in 2022

Figure 56. Europe 1,3,5,2,4,6-triazatriphosphorine Sales Market Share by Type (2018-2023)

Figure 57. Europe 1,3,5,2,4,6-triazatriphosphorine Sales Market Share by Application (2018-2023)

Figure 58. Germany 1,3,5,2,4,6-triazatriphosphorine Revenue Growth 2018-2023 (\$ Millions)

Figure 59. France 1,3,5,2,4,6-triazatriphosphorine Revenue Growth 2018-2023 (\$ Millions)

Figure 60. UK 1,3,5,2,4,6-triazatriphosphorine Revenue Growth 2018-2023 (\$ Millions)

Figure 61. Italy 1,3,5,2,4,6-triazatriphosphorine Revenue Growth 2018-2023 (\$ Millions)

Figure 62. Russia 1,3,5,2,4,6-triazatriphosphorine Revenue Growth 2018-2023 (\$ Millions)

Figure 63. Middle East & Africa 1,3,5,2,4,6-triazatriphosphorine Sales Market Share by Country in 2022

Figure 64. Middle East & Africa 1,3,5,2,4,6-triazatriphosphorine Revenue Market Share by Country in 2022

Figure 65. Middle East & Africa 1,3,5,2,4,6-triazatriphosphorine Sales Market Share by Type (2018-2023)

Figure 66. Middle East & Africa 1,3,5,2,4,6-triazatriphosphorine Sales Market Share by Application (2018-2023)

Figure 67. Egypt 1,3,5,2,4,6-triazatriphosphorine Revenue Growth 2018-2023 (\$ Millions)

Figure 68. South Africa 1,3,5,2,4,6-triazatriphosphorine Revenue Growth 2018-2023 (\$ Millions)



Figure 69. Israel 1,3,5,2,4,6-triazatriphosphorine Revenue Growth 2018-2023 (\$ Millions)

Figure 70. Turkey 1,3,5,2,4,6-triazatriphosphorine Revenue Growth 2018-2023 (\$ Millions)

Figure 71. GCC Country 1,3,5,2,4,6-triazatriphosphorine Revenue Growth 2018-2023 (\$ Millions)

Figure 72. Manufacturing Cost Structure Analysis of 1,3,5,2,4,6-triazatriphosphorine in 2022

Figure 73. Manufacturing Process Analysis of 1,3,5,2,4,6-triazatriphosphorine

Figure 74. Industry Chain Structure of 1,3,5,2,4,6-triazatriphosphorine

Figure 75. Channels of Distribution

Figure 76. Global 1,3,5,2,4,6-triazatriphosphorine Sales Market Forecast by Region (2024-2029)

Figure 77. Global 1,3,5,2,4,6-triazatriphosphorine Revenue Market Share Forecast by Region (2024-2029)

Figure 78. Global 1,3,5,2,4,6-triazatriphosphorine Sales Market Share Forecast by Type (2024-2029)

Figure 79. Global 1,3,5,2,4,6-triazatriphosphorine Revenue Market Share Forecast by Type (2024-2029)

Figure 80. Global 1,3,5,2,4,6-triazatriphosphorine Sales Market Share Forecast by Application (2024-2029)

Figure 81. Global 1,3,5,2,4,6-triazatriphosphorine Revenue Market Share Forecast by Application (2024-2029)



I would like to order

Product name: Global 1,3,5,2,4,6-triazatriphosphorine Market Growth 2023-2029

Product link: https://marketpublishers.com/r/GD4F7F96A948EN.html

Price: US\$ 3,660.00 (Single User License / Electronic Delivery)

If you want to order Corporate License or Hard Copy, please, contact our Customer

Service:

info@marketpublishers.com

Payment

To pay by Credit Card (Visa, MasterCard, American Express, PayPal), please, click button on product page https://marketpublishers.com/r/GD4F7F96A948EN.html

To pay by Wire Transfer, please, fill in your contact details in the form below:

First name:	
Last name:	
Email:	
Company:	
Address:	
City:	
Zip code:	
Country:	
Tel:	
Fax:	
Your message:	
	**All fields are required
	Custumer signature

Please, note that by ordering from marketpublishers.com you are agreeing to our Terms & Conditions at https://marketpublishers.com/docs/terms.html

To place an order via fax simply print this form, fill in the information below and fax the completed form to +44 20 7900 3970