

Global 1,12-Benzoperylene Market Growth 2024-2030

https://marketpublishers.com/r/G562685FC119EN.html

Date: June 2024

Pages: 113

Price: US\$ 3,660.00 (Single User License)

ID: G562685FC119EN

Abstracts

The report requires updating with new data and is sent in 48 hours after order is placed.

According to our LPI (LP Information) latest study, the global 1,12-Benzoperylene market size was valued at US\$ million in 2023. With growing demand in downstream market, the 1,12-Benzoperylene is forecast to a readjusted size of US\$ million by 2030 with a CAGR of % during review period.

The research report highlights the growth potential of the global 1,12-Benzoperylene market. 1,12-Benzoperylene are expected to show stable growth in the future market. However, product differentiation, reducing costs, and supply chain optimization remain crucial for the widespread adoption of 1,12-Benzoperylene. Market players need to invest in research and development, forge strategic partnerships, and align their offerings with evolving consumer preferences to capitalize on the immense opportunities presented by the 1,12-Benzoperylene market.

1,12-Benzoperylene (cas#191-24-2) is a colorless crystalline solid, which is mainly used as bulk medicine and n-channel organic semiconductor.

Key Features:

The report on 1,12-Benzoperylene market reflects various aspects and provide valuable insights into the industry.

Market Size and Growth: The research report provide an overview of the current size and growth of the 1,12-Benzoperylene market. It may include historical data, market segmentation by Type (e.g., Purity ?98%, Purity ?99%), and regional breakdowns.

Market Drivers and Challenges: The report can identify and analyse the factors driving



the growth of the 1,12-Benzoperylene market, such as government regulations, environmental concerns, technological advancements, and changing consumer preferences. It can also highlight the challenges faced by the industry, including infrastructure limitations, range anxiety, and high upfront costs.

Competitive Landscape: The research report provides analysis of the competitive landscape within the 1,12-Benzoperylene market. It includes profiles of key players, their market share, strategies, and product offerings. The report can also highlight emerging players and their potential impact on the market.

Technological Developments: The research report can delve into the latest technological developments in the 1,12-Benzoperylene industry. This include advancements in 1,12-Benzoperylene technology, 1,12-Benzoperylene new entrants, 1,12-Benzoperylene new investment, and other innovations that are shaping the future of 1,12-Benzoperylene.

Downstream Procumbent Preference: The report can shed light on customer procumbent behaviour and adoption trends in the 1,12-Benzoperylene market. It includes factors influencing customer ' purchasing decisions, preferences for 1,12-Benzoperylene product.

Government Policies and Incentives: The research report analyse the impact of government policies and incentives on the 1,12-Benzoperylene market. This may include an assessment of regulatory frameworks, subsidies, tax incentives, and other measures aimed at promoting 1,12-Benzoperylene market. The report also evaluates the effectiveness of these policies in driving market growth.

Environmental Impact and Sustainability: The research report assess the environmental impact and sustainability aspects of the 1,12-Benzoperylene market.

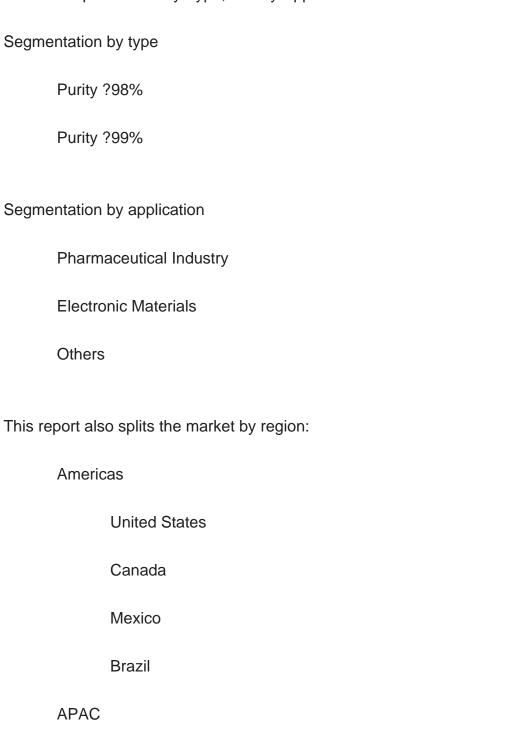
Market Forecasts and Future Outlook: Based on the analysis conducted, the research report provide market forecasts and outlook for the 1,12-Benzoperylene industry. This includes projections of market size, growth rates, regional trends, and predictions on technological advancements and policy developments.

Recommendations and Opportunities: The report conclude with recommendations for industry stakeholders, policymakers, and investors. It highlights potential opportunities for market players to capitalize on emerging trends, overcome challenges, and contribute to the growth and development of the 1,12-Benzoperylene market.



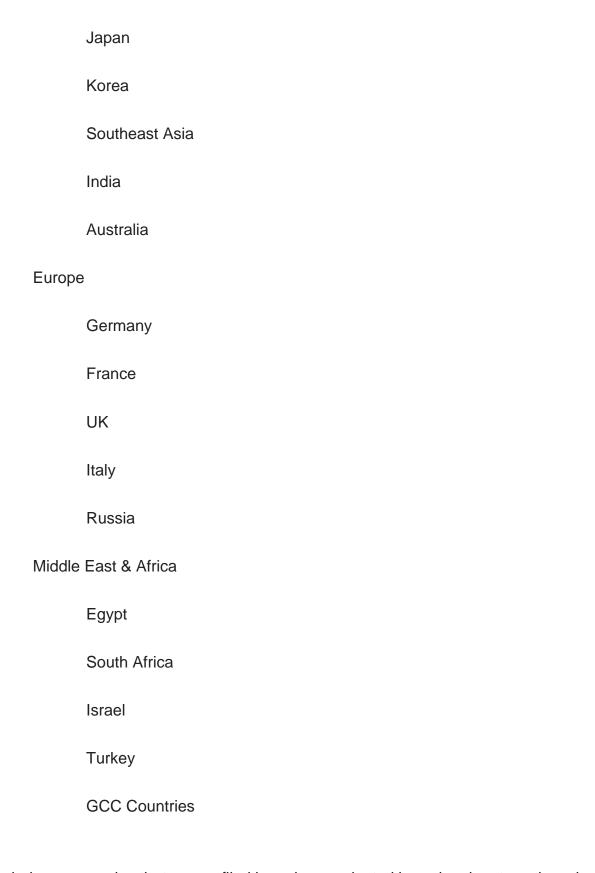
Market Segmentation:

1,12-Benzoperylene market is split by Type and by Application. For the period 2019-2030, the growth among segments provides accurate calculations and forecasts for consumption value by Type, and by Application in terms of volume and value.



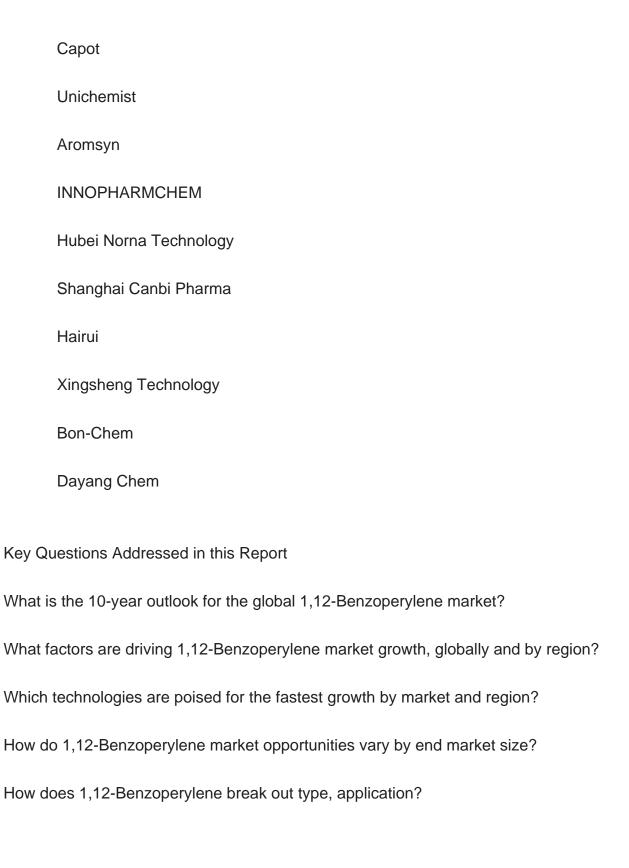
China





The below companies that are profiled have been selected based on inputs gathered from primary experts and analyzing the company's coverage, product portfolio, its market penetration.







Contents

1 SCOPE OF THE REPORT

- 1.1 Market Introduction
- 1.2 Years Considered
- 1.3 Research Objectives
- 1.4 Market Research Methodology
- 1.5 Research Process and Data Source
- 1.6 Economic Indicators
- 1.7 Currency Considered
- 1.8 Market Estimation Caveats

2 EXECUTIVE SUMMARY

- 2.1 World Market Overview
 - 2.1.1 Global 1,12-Benzoperylene Annual Sales 2019-2030
- 2.1.2 World Current & Future Analysis for 1,12-Benzoperylene by Geographic Region, 2019, 2023 & 2030
- 2.1.3 World Current & Future Analysis for 1,12-Benzoperylene by Country/Region, 2019, 2023 & 2030
- 2.2 1,12-Benzoperylene Segment by Type
 - 2.2.1 Purity ?98%
 - 2.2.2 Purity ?99%
- 2.3 1,12-Benzoperylene Sales by Type
 - 2.3.1 Global 1,12-Benzoperylene Sales Market Share by Type (2019-2024)
 - 2.3.2 Global 1,12-Benzoperylene Revenue and Market Share by Type (2019-2024)
 - 2.3.3 Global 1,12-Benzoperylene Sale Price by Type (2019-2024)
- 2.4 1,12-Benzoperylene Segment by Application
 - 2.4.1 Pharmaceutical Industry
 - 2.4.2 Electronic Materials
 - 2.4.3 Others
- 2.5 1,12-Benzoperylene Sales by Application
 - 2.5.1 Global 1,12-Benzoperylene Sale Market Share by Application (2019-2024)
- 2.5.2 Global 1,12-Benzoperylene Revenue and Market Share by Application (2019-2024)
 - 2.5.3 Global 1,12-Benzoperylene Sale Price by Application (2019-2024)

3 GLOBAL 1,12-BENZOPERYLENE BY COMPANY



- 3.1 Global 1,12-Benzoperylene Breakdown Data by Company
 - 3.1.1 Global 1,12-Benzoperylene Annual Sales by Company (2019-2024)
- 3.1.2 Global 1,12-Benzoperylene Sales Market Share by Company (2019-2024)
- 3.2 Global 1,12-Benzoperylene Annual Revenue by Company (2019-2024)
 - 3.2.1 Global 1,12-Benzoperylene Revenue by Company (2019-2024)
 - 3.2.2 Global 1,12-Benzoperylene Revenue Market Share by Company (2019-2024)
- 3.3 Global 1,12-Benzoperylene Sale Price by Company
- 3.4 Key Manufacturers 1,12-Benzoperylene Producing Area Distribution, Sales Area, Product Type
 - 3.4.1 Key Manufacturers 1,12-Benzoperylene Product Location Distribution
 - 3.4.2 Players 1,12-Benzoperylene Products Offered
- 3.5 Market Concentration Rate Analysis
 - 3.5.1 Competition Landscape Analysis
 - 3.5.2 Concentration Ratio (CR3, CR5 and CR10) & (2019-2024)
- 3.6 New Products and Potential Entrants
- 3.7 Mergers & Acquisitions, Expansion

4 WORLD HISTORIC REVIEW FOR 1,12-BENZOPERYLENE BY GEOGRAPHIC REGION

- 4.1 World Historic 1,12-Benzoperylene Market Size by Geographic Region (2019-2024)
 - 4.1.1 Global 1,12-Benzoperylene Annual Sales by Geographic Region (2019-2024)
- 4.1.2 Global 1,12-Benzoperylene Annual Revenue by Geographic Region (2019-2024)
- 4.2 World Historic 1,12-Benzoperylene Market Size by Country/Region (2019-2024)
 - 4.2.1 Global 1,12-Benzoperylene Annual Sales by Country/Region (2019-2024)
 - 4.2.2 Global 1,12-Benzoperylene Annual Revenue by Country/Region (2019-2024)
- 4.3 Americas 1,12-Benzoperylene Sales Growth
- 4.4 APAC 1,12-Benzoperylene Sales Growth
- 4.5 Europe 1,12-Benzoperylene Sales Growth
- 4.6 Middle East & Africa 1,12-Benzoperylene Sales Growth

5 AMERICAS

- 5.1 Americas 1,12-Benzoperylene Sales by Country
 - 5.1.1 Americas 1,12-Benzoperylene Sales by Country (2019-2024)
 - 5.1.2 Americas 1,12-Benzoperylene Revenue by Country (2019-2024)
- 5.2 Americas 1,12-Benzoperylene Sales by Type
- 5.3 Americas 1,12-Benzoperylene Sales by Application



- 5.4 United States
- 5.5 Canada
- 5.6 Mexico
- 5.7 Brazil

6 APAC

- 6.1 APAC 1,12-Benzoperylene Sales by Region
 - 6.1.1 APAC 1,12-Benzoperylene Sales by Region (2019-2024)
 - 6.1.2 APAC 1,12-Benzoperylene Revenue by Region (2019-2024)
- 6.2 APAC 1,12-Benzoperylene Sales by Type
- 6.3 APAC 1,12-Benzoperylene Sales by Application
- 6.4 China
- 6.5 Japan
- 6.6 South Korea
- 6.7 Southeast Asia
- 6.8 India
- 6.9 Australia
- 6.10 China Taiwan

7 EUROPE

- 7.1 Europe 1,12-Benzoperylene by Country
 - 7.1.1 Europe 1,12-Benzoperylene Sales by Country (2019-2024)
- 7.1.2 Europe 1,12-Benzoperylene Revenue by Country (2019-2024)
- 7.2 Europe 1,12-Benzoperylene Sales by Type
- 7.3 Europe 1,12-Benzoperylene Sales by Application
- 7.4 Germany
- 7.5 France
- 7.6 UK
- 7.7 Italy
- 7.8 Russia

8 MIDDLE EAST & AFRICA

- 8.1 Middle East & Africa 1,12-Benzoperylene by Country
- 8.1.1 Middle East & Africa 1,12-Benzoperylene Sales by Country (2019-2024)
- 8.1.2 Middle East & Africa 1,12-Benzoperylene Revenue by Country (2019-2024)
- 8.2 Middle East & Africa 1,12-Benzoperylene Sales by Type



- 8.3 Middle East & Africa 1,12-Benzoperylene Sales by Application
- 8.4 Egypt
- 8.5 South Africa
- 8.6 Israel
- 8.7 Turkey
- 8.8 GCC Countries

9 MARKET DRIVERS, CHALLENGES AND TRENDS

- 9.1 Market Drivers & Growth Opportunities
- 9.2 Market Challenges & Risks
- 9.3 Industry Trends

10 MANUFACTURING COST STRUCTURE ANALYSIS

- 10.1 Raw Material and Suppliers
- 10.2 Manufacturing Cost Structure Analysis of 1,12-Benzoperylene
- 10.3 Manufacturing Process Analysis of 1,12-Benzoperylene
- 10.4 Industry Chain Structure of 1,12-Benzoperylene

11 MARKETING, DISTRIBUTORS AND CUSTOMER

- 11.1 Sales Channel
 - 11.1.1 Direct Channels
 - 11.1.2 Indirect Channels
- 11.2 1,12-Benzoperylene Distributors
- 11.3 1,12-Benzoperylene Customer

12 WORLD FORECAST REVIEW FOR 1,12-BENZOPERYLENE BY GEOGRAPHIC REGION

- 12.1 Global 1,12-Benzoperylene Market Size Forecast by Region
 - 12.1.1 Global 1,12-Benzoperylene Forecast by Region (2025-2030)
 - 12.1.2 Global 1,12-Benzoperylene Annual Revenue Forecast by Region (2025-2030)
- 12.2 Americas Forecast by Country
- 12.3 APAC Forecast by Region
- 12.4 Europe Forecast by Country
- 12.5 Middle East & Africa Forecast by Country
- 12.6 Global 1,12-Benzoperylene Forecast by Type



12.7 Global 1,12-Benzoperylene Forecast by Application

13 KEY PLAYERS ANALYSIS

- 13.1.1 Capot Company Information
- 13.1.2 Capot 1,12-Benzoperylene Product Portfolios and Specifications
- 13.1.3 Capot 1,12-Benzoperylene Sales, Revenue, Price and Gross Margin (2019-2024)
 - 13.1.4 Capot Main Business Overview
 - 13.1.5 Capot Latest Developments
- 13.2 Unichemist
 - 13.2.1 Unichemist Company Information
 - 13.2.2 Unichemist 1,12-Benzoperylene Product Portfolios and Specifications
- 13.2.3 Unichemist 1,12-Benzoperylene Sales, Revenue, Price and Gross Margin (2019-2024)
 - 13.2.4 Unichemist Main Business Overview
 - 13.2.5 Unichemist Latest Developments
- 13.3 Aromsyn
 - 13.3.1 Aromsyn Company Information
 - 13.3.2 Aromsyn 1,12-Benzoperylene Product Portfolios and Specifications
- 13.3.3 Aromsyn 1,12-Benzoperylene Sales, Revenue, Price and Gross Margin (2019-2024)
 - 13.3.4 Aromsyn Main Business Overview
 - 13.3.5 Aromsyn Latest Developments
- 13.4 INNOPHARMCHEM
- 13.4.1 INNOPHARMCHEM Company Information
- 13.4.2 INNOPHARMCHEM 1,12-Benzoperylene Product Portfolios and Specifications
- 13.4.3 INNOPHARMCHEM 1,12-Benzoperylene Sales, Revenue, Price and Gross Margin (2019-2024)
 - 13.4.4 INNOPHARMCHEM Main Business Overview
 - 13.4.5 INNOPHARMCHEM Latest Developments
- 13.5 Hubei Norna Technology
 - 13.5.1 Hubei Norna Technology Company Information
- 13.5.2 Hubei Norna Technology 1,12-Benzoperylene Product Portfolios and Specifications
- 13.5.3 Hubei Norna Technology 1,12-Benzoperylene Sales, Revenue, Price and Gross Margin (2019-2024)
 - 13.5.4 Hubei Norna Technology Main Business Overview



- 13.5.5 Hubei Norna Technology Latest Developments
- 13.6 Shanghai Canbi Pharma
 - 13.6.1 Shanghai Canbi Pharma Company Information
- 13.6.2 Shanghai Canbi Pharma 1,12-Benzoperylene Product Portfolios and Specifications
- 13.6.3 Shanghai Canbi Pharma 1,12-Benzoperylene Sales, Revenue, Price and Gross Margin (2019-2024)
 - 13.6.4 Shanghai Canbi Pharma Main Business Overview
 - 13.6.5 Shanghai Canbi Pharma Latest Developments
- 13.7 Hairui
 - 13.7.1 Hairui Company Information
 - 13.7.2 Hairui 1,12-Benzoperylene Product Portfolios and Specifications
- 13.7.3 Hairui 1,12-Benzoperylene Sales, Revenue, Price and Gross Margin (2019-2024)
 - 13.7.4 Hairui Main Business Overview
 - 13.7.5 Hairui Latest Developments
- 13.8 Xingsheng Technology
 - 13.8.1 Xingsheng Technology Company Information
- 13.8.2 Xingsheng Technology 1,12-Benzoperylene Product Portfolios and Specifications
- 13.8.3 Xingsheng Technology 1,12-Benzoperylene Sales, Revenue, Price and Gross Margin (2019-2024)
 - 13.8.4 Xingsheng Technology Main Business Overview
 - 13.8.5 Xingsheng Technology Latest Developments
- 13.9 Bon-Chem
 - 13.9.1 Bon-Chem Company Information
 - 13.9.2 Bon-Chem 1,12-Benzoperylene Product Portfolios and Specifications
- 13.9.3 Bon-Chem 1,12-Benzoperylene Sales, Revenue, Price and Gross Margin (2019-2024)
 - 13.9.4 Bon-Chem Main Business Overview
 - 13.9.5 Bon-Chem Latest Developments
- 13.10 Dayang Chem
 - 13.10.1 Dayang Chem Company Information
 - 13.10.2 Dayang Chem 1,12-Benzoperylene Product Portfolios and Specifications
- 13.10.3 Dayang Chem 1,12-Benzoperylene Sales, Revenue, Price and Gross Margin (2019-2024)
 - 13.10.4 Dayang Chem Main Business Overview
 - 13.10.5 Dayang Chem Latest Developments



14 RESEARCH FINDINGS AND CONCLUSION



List Of Tables

LIST OF TABLES

- Table 1. 1,12-Benzoperylene Annual Sales CAGR by Geographic Region (2019, 2023 &
- 2030) & (\$ millions)
- Table 2. 1,12-Benzoperylene Annual Sales CAGR by Country/Region (2019, 2023 &
- 2030) & (\$ millions)
- Table 3. Major Players of Purity ?98%
- Table 4. Major Players of Purity ?99%
- Table 5. Global 1,12-Benzoperylene Sales by Type (2019-2024) & (Tons)
- Table 6. Global 1,12-Benzoperylene Sales Market Share by Type (2019-2024)
- Table 7. Global 1,12-Benzoperylene Revenue by Type (2019-2024) & (\$ million)
- Table 8. Global 1,12-Benzoperylene Revenue Market Share by Type (2019-2024)
- Table 9. Global 1,12-Benzoperylene Sale Price by Type (2019-2024) & (US\$/Ton)
- Table 10. Global 1,12-Benzoperylene Sales by Application (2019-2024) & (Tons)
- Table 11. Global 1,12-Benzoperylene Sales Market Share by Application (2019-2024)
- Table 12. Global 1,12-Benzoperylene Revenue by Application (2019-2024)
- Table 13. Global 1,12-Benzoperylene Revenue Market Share by Application (2019-2024)
- Table 14. Global 1,12-Benzoperylene Sale Price by Application (2019-2024) & (US\$/Ton)
- Table 15. Global 1,12-Benzoperylene Sales by Company (2019-2024) & (Tons)
- Table 16. Global 1,12-Benzoperylene Sales Market Share by Company (2019-2024)
- Table 17. Global 1,12-Benzoperylene Revenue by Company (2019-2024) (\$ Millions)
- Table 18. Global 1,12-Benzoperylene Revenue Market Share by Company (2019-2024)
- Table 19. Global 1,12-Benzoperylene Sale Price by Company (2019-2024) & (US\$/Ton)
- Table 20. Key Manufacturers 1,12-Benzoperylene Producing Area Distribution and Sales Area
- Table 21. Players 1,12-Benzoperylene Products Offered
- Table 22. 1,12-Benzoperylene Concentration Ratio (CR3, CR5 and CR10) & (2019-2024)
- Table 23. New Products and Potential Entrants
- Table 24. Mergers & Acquisitions, Expansion
- Table 25. Global 1,12-Benzoperylene Sales by Geographic Region (2019-2024) & (Tons)
- Table 26. Global 1,12-Benzoperylene Sales Market Share Geographic Region (2019-2024)
- Table 27. Global 1,12-Benzoperylene Revenue by Geographic Region (2019-2024) & (\$



millions)

- Table 28. Global 1,12-Benzoperylene Revenue Market Share by Geographic Region (2019-2024)
- Table 29. Global 1,12-Benzoperylene Sales by Country/Region (2019-2024) & (Tons)
- Table 30. Global 1,12-Benzoperylene Sales Market Share by Country/Region (2019-2024)
- Table 31. Global 1,12-Benzoperylene Revenue by Country/Region (2019-2024) & (\$ millions)
- Table 32. Global 1,12-Benzoperylene Revenue Market Share by Country/Region (2019-2024)
- Table 33. Americas 1,12-Benzoperylene Sales by Country (2019-2024) & (Tons)
- Table 34. Americas 1,12-Benzoperylene Sales Market Share by Country (2019-2024)
- Table 35. Americas 1,12-Benzoperylene Revenue by Country (2019-2024) & (\$ Millions)
- Table 36. Americas 1,12-Benzoperylene Revenue Market Share by Country (2019-2024)
- Table 37. Americas 1,12-Benzoperylene Sales by Type (2019-2024) & (Tons)
- Table 38. Americas 1,12-Benzoperylene Sales by Application (2019-2024) & (Tons)
- Table 39. APAC 1,12-Benzoperylene Sales by Region (2019-2024) & (Tons)
- Table 40. APAC 1,12-Benzoperylene Sales Market Share by Region (2019-2024)
- Table 41. APAC 1,12-Benzoperylene Revenue by Region (2019-2024) & (\$ Millions)
- Table 42. APAC 1,12-Benzoperylene Revenue Market Share by Region (2019-2024)
- Table 43. APAC 1,12-Benzoperylene Sales by Type (2019-2024) & (Tons)
- Table 44. APAC 1,12-Benzoperylene Sales by Application (2019-2024) & (Tons)
- Table 45. Europe 1,12-Benzoperylene Sales by Country (2019-2024) & (Tons)
- Table 46. Europe 1,12-Benzoperylene Sales Market Share by Country (2019-2024)
- Table 47. Europe 1,12-Benzoperylene Revenue by Country (2019-2024) & (\$ Millions)
- Table 48. Europe 1,12-Benzoperylene Revenue Market Share by Country (2019-2024)
- Table 49. Europe 1,12-Benzoperylene Sales by Type (2019-2024) & (Tons)
- Table 50. Europe 1,12-Benzoperylene Sales by Application (2019-2024) & (Tons)
- Table 51. Middle East & Africa 1,12-Benzoperylene Sales by Country (2019-2024) & (Tons)
- Table 52. Middle East & Africa 1,12-Benzoperylene Sales Market Share by Country (2019-2024)
- Table 53. Middle East & Africa 1,12-Benzoperylene Revenue by Country (2019-2024) & (\$ Millions)
- Table 54. Middle East & Africa 1,12-Benzoperylene Revenue Market Share by Country (2019-2024)
- Table 55. Middle East & Africa 1,12-Benzoperylene Sales by Type (2019-2024) &



(Tons)

- Table 56. Middle East & Africa 1,12-Benzoperylene Sales by Application (2019-2024) & (Tons)
- Table 57. Key Market Drivers & Growth Opportunities of 1,12-Benzoperylene
- Table 58. Key Market Challenges & Risks of 1,12-Benzoperylene
- Table 59. Key Industry Trends of 1,12-Benzoperylene
- Table 60. 1,12-Benzoperylene Raw Material
- Table 61. Key Suppliers of Raw Materials
- Table 62. 1,12-Benzoperylene Distributors List
- Table 63. 1,12-Benzoperylene Customer List
- Table 64. Global 1,12-Benzoperylene Sales Forecast by Region (2025-2030) & (Tons)
- Table 65. Global 1,12-Benzoperylene Revenue Forecast by Region (2025-2030) & (\$ millions)
- Table 66. Americas 1,12-Benzoperylene Sales Forecast by Country (2025-2030) & (Tons)
- Table 67. Americas 1,12-Benzoperylene Revenue Forecast by Country (2025-2030) & (\$ millions)
- Table 68. APAC 1,12-Benzoperylene Sales Forecast by Region (2025-2030) & (Tons)
- Table 69. APAC 1,12-Benzoperylene Revenue Forecast by Region (2025-2030) & (\$ millions)
- Table 70. Europe 1,12-Benzoperylene Sales Forecast by Country (2025-2030) & (Tons)
- Table 71. Europe 1,12-Benzoperylene Revenue Forecast by Country (2025-2030) & (\$ millions)
- Table 72. Middle East & Africa 1,12-Benzoperylene Sales Forecast by Country (2025-2030) & (Tons)
- Table 73. Middle East & Africa 1,12-Benzoperylene Revenue Forecast by Country (2025-2030) & (\$ millions)
- Table 74. Global 1,12-Benzoperylene Sales Forecast by Type (2025-2030) & (Tons)
- Table 75. Global 1,12-Benzoperylene Revenue Forecast by Type (2025-2030) & (\$ Millions)
- Table 76. Global 1,12-Benzoperylene Sales Forecast by Application (2025-2030) & (Tons)
- Table 77. Global 1,12-Benzoperylene Revenue Forecast by Application (2025-2030) & (\$ Millions)
- Table 78. Capot Basic Information, 1,12-Benzoperylene Manufacturing Base, Sales Area and Its Competitors
- Table 79. Capot 1,12-Benzoperylene Product Portfolios and Specifications
- Table 80. Capot 1,12-Benzoperylene Sales (Tons), Revenue (\$ Million), Price (US\$/Ton) and Gross Margin (2019-2024)



Table 81. Capot Main Business

Table 82. Capot Latest Developments

Table 83. Unichemist Basic Information, 1,12-Benzoperylene Manufacturing Base,

Sales Area and Its Competitors

Table 84. Unichemist 1,12-Benzoperylene Product Portfolios and Specifications

Table 85. Unichemist 1,12-Benzoperylene Sales (Tons), Revenue (\$ Million), Price

(US\$/Ton) and Gross Margin (2019-2024)

Table 86. Unichemist Main Business

Table 87. Unichemist Latest Developments

Table 88. Aromsyn Basic Information, 1,12-Benzoperylene Manufacturing Base, Sales

Area and Its Competitors

Table 89. Aromsyn 1,12-Benzoperylene Product Portfolios and Specifications

Table 90. Aromsyn 1,12-Benzoperylene Sales (Tons), Revenue (\$ Million), Price

(US\$/Ton) and Gross Margin (2019-2024)

Table 91. Aromsyn Main Business

Table 92. Aromsyn Latest Developments

Table 93. INNOPHARMCHEM Basic Information, 1,12-Benzoperylene Manufacturing

Base, Sales Area and Its Competitors

Table 94. INNOPHARMCHEM 1,12-Benzoperylene Product Portfolios and

Specifications

Table 95. INNOPHARMCHEM 1,12-Benzoperylene Sales (Tons), Revenue (\$ Million),

Price (US\$/Ton) and Gross Margin (2019-2024)

Table 96. INNOPHARMCHEM Main Business

Table 97. INNOPHARMCHEM Latest Developments

Table 98. Hubei Norna Technology Basic Information, 1,12-Benzoperylene

Manufacturing Base, Sales Area and Its Competitors

Table 99. Hubei Norna Technology 1,12-Benzoperylene Product Portfolios and

Specifications

Table 100. Hubei Norna Technology 1,12-Benzoperylene Sales (Tons), Revenue (\$

Million), Price (US\$/Ton) and Gross Margin (2019-2024)

Table 101. Hubei Norna Technology Main Business

Table 102. Hubei Norna Technology Latest Developments

Table 103. Shanghai Canbi Pharma Basic Information, 1,12-Benzoperylene

Manufacturing Base, Sales Area and Its Competitors

Table 104. Shanghai Canbi Pharma 1,12-Benzoperylene Product Portfolios and

Specifications

Table 105. Shanghai Canbi Pharma 1,12-Benzoperylene Sales (Tons), Revenue (\$

Million), Price (US\$/Ton) and Gross Margin (2019-2024)

Table 106. Shanghai Canbi Pharma Main Business



Table 107. Shanghai Canbi Pharma Latest Developments

Table 108. Hairui Basic Information, 1,12-Benzoperylene Manufacturing Base, Sales Area and Its Competitors

Table 109. Hairui 1,12-Benzoperylene Product Portfolios and Specifications

Table 110. Hairui 1,12-Benzoperylene Sales (Tons), Revenue (\$ Million), Price

(US\$/Ton) and Gross Margin (2019-2024)

Table 111. Hairui Main Business

Table 112. Hairui Latest Developments

Table 113. Xingsheng Technology Basic Information, 1,12-Benzoperylene

Manufacturing Base, Sales Area and Its Competitors

Table 114. Xingsheng Technology 1,12-Benzoperylene Product Portfolios and Specifications

Table 115. Xingsheng Technology 1,12-Benzoperylene Sales (Tons), Revenue (\$

Million), Price (US\$/Ton) and Gross Margin (2019-2024)

Table 116. Xingsheng Technology Main Business

Table 117. Xingsheng Technology Latest Developments

Table 118. Bon-Chem Basic Information, 1,12-Benzoperylene Manufacturing Base,

Sales Area and Its Competitors

Table 119. Bon-Chem 1,12-Benzoperylene Product Portfolios and Specifications

Table 120. Bon-Chem 1,12-Benzoperylene Sales (Tons), Revenue (\$ Million), Price

(US\$/Ton) and Gross Margin (2019-2024)

Table 121. Bon-Chem Main Business

Table 122. Bon-Chem Latest Developments

Table 123. Dayang Chem Basic Information, 1,12-Benzoperylene Manufacturing Base,

Sales Area and Its Competitors

Table 124. Dayang Chem 1,12-Benzoperylene Product Portfolios and Specifications

Table 125. Dayang Chem 1,12-Benzoperylene Sales (Tons), Revenue (\$ Million), Price

(US\$/Ton) and Gross Margin (2019-2024)

Table 126. Dayang Chem Main Business

Table 127. Dayang Chem Latest Developments



List Of Figures

LIST OF FIGURES

- Figure 1. Picture of 1,12-Benzoperylene
- Figure 2. 1,12-Benzoperylene Report Years Considered
- Figure 3. Research Objectives
- Figure 4. Research Methodology
- Figure 5. Research Process and Data Source
- Figure 6. Global 1,12-Benzoperylene Sales Growth Rate 2019-2030 (Tons)
- Figure 7. Global 1,12-Benzoperylene Revenue Growth Rate 2019-2030 (\$ Millions)
- Figure 8. 1,12-Benzoperylene Sales by Region (2019, 2023 & 2030) & (\$ Millions)
- Figure 9. Product Picture of Purity ?98%
- Figure 10. Product Picture of Purity ?99%
- Figure 11. Global 1,12-Benzoperylene Sales Market Share by Type in 2023
- Figure 12. Global 1,12-Benzoperylene Revenue Market Share by Type (2019-2024)
- Figure 13. 1,12-Benzoperylene Consumed in Pharmaceutical Industry
- Figure 14. Global 1,12-Benzoperylene Market: Pharmaceutical Industry (2019-2024) & (Tons)
- Figure 15. 1,12-Benzoperylene Consumed in Electronic Materials
- Figure 16. Global 1,12-Benzoperylene Market: Electronic Materials (2019-2024) & (Tons)
- Figure 17. 1,12-Benzoperylene Consumed in Others
- Figure 18. Global 1,12-Benzoperylene Market: Others (2019-2024) & (Tons)
- Figure 19. Global 1,12-Benzoperylene Sales Market Share by Application (2023)
- Figure 20. Global 1,12-Benzoperylene Revenue Market Share by Application in 2023
- Figure 21. 1,12-Benzoperylene Sales Market by Company in 2023 (Tons)
- Figure 22. Global 1,12-Benzoperylene Sales Market Share by Company in 2023
- Figure 23. 1,12-Benzoperylene Revenue Market by Company in 2023 (\$ Million)
- Figure 24. Global 1,12-Benzoperylene Revenue Market Share by Company in 2023
- Figure 25. Global 1,12-Benzoperylene Sales Market Share by Geographic Region (2019-2024)
- Figure 26. Global 1,12-Benzoperylene Revenue Market Share by Geographic Region in 2023
- Figure 27. Americas 1,12-Benzoperylene Sales 2019-2024 (Tons)
- Figure 28. Americas 1,12-Benzoperylene Revenue 2019-2024 (\$ Millions)
- Figure 29. APAC 1,12-Benzoperylene Sales 2019-2024 (Tons)
- Figure 30. APAC 1,12-Benzoperylene Revenue 2019-2024 (\$ Millions)
- Figure 31. Europe 1,12-Benzoperylene Sales 2019-2024 (Tons)



- Figure 32. Europe 1,12-Benzoperylene Revenue 2019-2024 (\$ Millions)
- Figure 33. Middle East & Africa 1,12-Benzoperylene Sales 2019-2024 (Tons)
- Figure 34. Middle East & Africa 1,12-Benzoperylene Revenue 2019-2024 (\$ Millions)
- Figure 35. Americas 1,12-Benzoperylene Sales Market Share by Country in 2023
- Figure 36. Americas 1,12-Benzoperylene Revenue Market Share by Country in 2023
- Figure 37. Americas 1,12-Benzoperylene Sales Market Share by Type (2019-2024)
- Figure 38. Americas 1,12-Benzoperylene Sales Market Share by Application (2019-2024)
- Figure 39. United States 1,12-Benzoperylene Revenue Growth 2019-2024 (\$ Millions)
- Figure 40. Canada 1,12-Benzoperylene Revenue Growth 2019-2024 (\$ Millions)
- Figure 41. Mexico 1,12-Benzoperylene Revenue Growth 2019-2024 (\$ Millions)
- Figure 42. Brazil 1,12-Benzoperylene Revenue Growth 2019-2024 (\$ Millions)
- Figure 43. APAC 1,12-Benzoperylene Sales Market Share by Region in 2023
- Figure 44. APAC 1,12-Benzoperylene Revenue Market Share by Regions in 2023
- Figure 45. APAC 1,12-Benzoperylene Sales Market Share by Type (2019-2024)
- Figure 46. APAC 1,12-Benzoperylene Sales Market Share by Application (2019-2024)
- Figure 47. China 1,12-Benzoperylene Revenue Growth 2019-2024 (\$ Millions)
- Figure 48. Japan 1,12-Benzoperylene Revenue Growth 2019-2024 (\$ Millions)
- Figure 49. South Korea 1,12-Benzoperylene Revenue Growth 2019-2024 (\$ Millions)
- Figure 50. Southeast Asia 1,12-Benzoperylene Revenue Growth 2019-2024 (\$ Millions)
- Figure 51. India 1,12-Benzoperylene Revenue Growth 2019-2024 (\$ Millions)
- Figure 52. Australia 1,12-Benzoperylene Revenue Growth 2019-2024 (\$ Millions)
- Figure 53. China Taiwan 1,12-Benzoperylene Revenue Growth 2019-2024 (\$ Millions)
- Figure 54. Europe 1,12-Benzoperylene Sales Market Share by Country in 2023
- Figure 55. Europe 1,12-Benzoperylene Revenue Market Share by Country in 2023
- Figure 56. Europe 1,12-Benzoperylene Sales Market Share by Type (2019-2024)
- Figure 57. Europe 1,12-Benzoperylene Sales Market Share by Application (2019-2024)
- Figure 58. Germany 1,12-Benzoperylene Revenue Growth 2019-2024 (\$ Millions)
- Figure 59. France 1,12-Benzoperylene Revenue Growth 2019-2024 (\$ Millions)
- Figure 60. UK 1,12-Benzoperylene Revenue Growth 2019-2024 (\$ Millions)
- Figure 61. Italy 1,12-Benzoperylene Revenue Growth 2019-2024 (\$ Millions)
- Figure 62. Russia 1,12-Benzoperylene Revenue Growth 2019-2024 (\$ Millions)
- Figure 63. Middle East & Africa 1,12-Benzoperylene Sales Market Share by Country in 2023
- Figure 64. Middle East & Africa 1,12-Benzoperylene Revenue Market Share by Country in 2023
- Figure 65. Middle East & Africa 1,12-Benzoperylene Sales Market Share by Type (2019-2024)
- Figure 66. Middle East & Africa 1,12-Benzoperylene Sales Market Share by Application



(2019-2024)

Figure 67. Egypt 1,12-Benzoperylene Revenue Growth 2019-2024 (\$ Millions)

Figure 68. South Africa 1,12-Benzoperylene Revenue Growth 2019-2024 (\$ Millions)

Figure 69. Israel 1,12-Benzoperylene Revenue Growth 2019-2024 (\$ Millions)

Figure 70. Turkey 1,12-Benzoperylene Revenue Growth 2019-2024 (\$ Millions)

Figure 71. GCC Country 1,12-Benzoperylene Revenue Growth 2019-2024 (\$ Millions)

Figure 72. Manufacturing Cost Structure Analysis of 1,12-Benzoperylene in 2023

Figure 73. Manufacturing Process Analysis of 1,12-Benzoperylene

Figure 74. Industry Chain Structure of 1,12-Benzoperylene

Figure 75. Channels of Distribution

Figure 76. Global 1,12-Benzoperylene Sales Market Forecast by Region (2025-2030)

Figure 77. Global 1,12-Benzoperylene Revenue Market Share Forecast by Region (2025-2030)

Figure 78. Global 1,12-Benzoperylene Sales Market Share Forecast by Type (2025-2030)

Figure 79. Global 1,12-Benzoperylene Revenue Market Share Forecast by Type (2025-2030)

Figure 80. Global 1,12-Benzoperylene Sales Market Share Forecast by Application (2025-2030)

Figure 81. Global 1,12-Benzoperylene Revenue Market Share Forecast by Application (2025-2030)



I would like to order

Product name: Global 1,12-Benzoperylene Market Growth 2024-2030
Product link: https://marketpublishers.com/r/G562685FC119EN.html

Price: US\$ 3,660.00 (Single User License / Electronic Delivery)

If you want to order Corporate License or Hard Copy, please, contact our Customer

Service:

info@marketpublishers.com

Payment

First name: Last name:

Email:

To pay by Credit Card (Visa, MasterCard, American Express, PayPal), please, click button on product page https://marketpublishers.com/r/G562685FC119EN.html

To pay by Wire Transfer, please, fill in your contact details in the form below:

Company:	
Address:	
City:	
Zip code:	
Country:	
Tel:	
Fax:	
Your message:	
	**All fields are required
	Custumer signature

To place an order via fax simply print this form, fill in the information below and fax the completed form to +44 20 7900 3970

& Conditions at https://marketpublishers.com/docs/terms.html

Please, note that by ordering from marketpublishers.com you are agreeing to our Terms