

# Global Advanced Drug Delivery Market Growth (Status and Outlook) 2020-2025

https://marketpublishers.com/r/A2B7B0B1E645EN.html

Date: December 2020

Pages: 138

Price: US\$ 3,660.00 (Single User License)

ID: A2B7B0B1E645EN

# **Abstracts**

The report requires updating with new data and is sent in 48 hours after order is placed.

According to this study, over the next five years the Advanced Drug Delivery market will register a xx%% CAGR in terms of revenue, the global market size will reach \$ xx million by 2025, from \$ xx million in 2019. In particular, this report presents the global revenue market share of key companies in Advanced Drug Delivery business, shared in Chapter 3.

This report presents a comprehensive overview, market shares, and growth opportunities of Advanced Drug Delivery market by product type, application, key manufacturers and key regions and countries.

This study specially analyses the impact of Covid-19 outbreak on the Advanced Drug Delivery, covering the supply chain analysis, impact assessment to the Advanced Drug Delivery market size growth rate in several scenarios, and the measures to be undertaken by Advanced Drug Delivery companies in response to the COVID-19 epidemic.

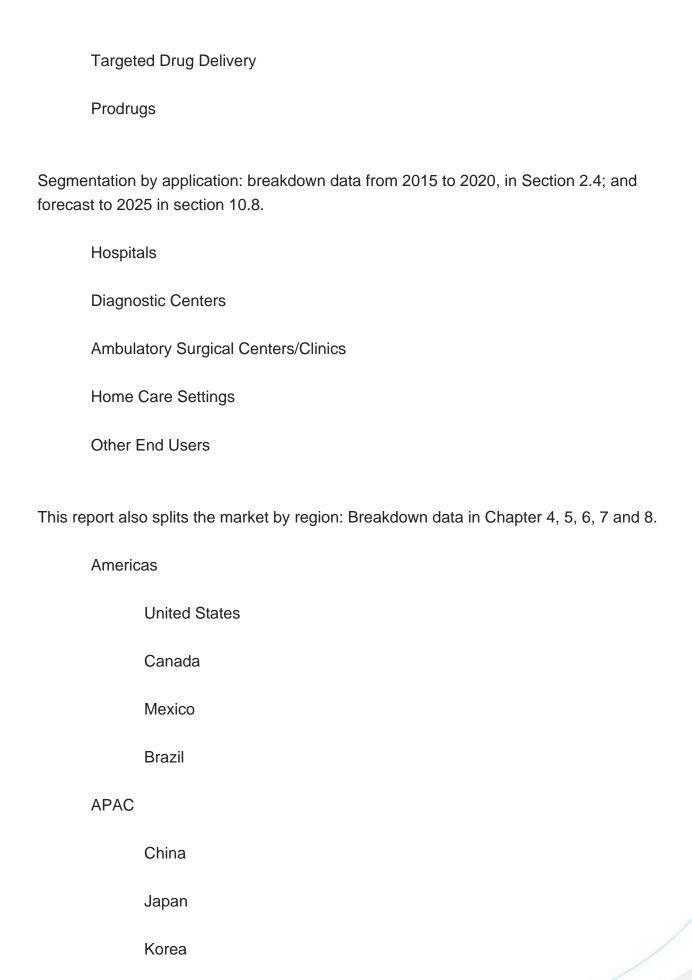
Segmentation by type: breakdown data from 2015 to 2020 in Section 2.3; and forecast to 2025 in section 10.7.

Polymeric Drug Delivery


Implants & IUD's

Sustained Release










The report also presents the market competition landscape and a corresponding detailed analysis of the major vendor/manufacturers in the market. The key manufacturers covered in this report: Breakdown data in in Chapter 3.

Merck & Co

Johnson & Johnson





In addition, this report discusses the key drivers influencing market growth, opportunities, the challenges and the risks faced by key players and the market as a whole. It also analyzes key emerging trends and their impact on present and future development.

# Research objectives

To study and analyze the global Advanced Drug Delivery market size by key regions/countries, type and application, history data from 2015 to 2019, and forecast to 2025.



To understand the structure of Advanced Drug Delivery market by identifying its various subsegments.

Focuses on the key global Advanced Drug Delivery players, to define, describe and analyze the value, market share, market competition landscape, SWOT analysis and development plans in next few years.

To analyze the Advanced Drug Delivery with respect to individual growth trends, future prospects, and their contribution to the total market.

To share detailed information about the key factors influencing the growth of the market (growth potential, opportunities, drivers, industry-specific challenges and risks).

To project the size of Advanced Drug Delivery submarkets, with respect to key regions (along with their respective key countries).

To analyze competitive developments such as expansions, agreements, new product launches and acquisitions in the market.

To strategically profile the key players and comprehensively analyze their growth strategies.



## **Contents**

#### 1 SCOPE OF THE REPORT

- 1.1 Market Introduction
- 1.2 Research Objectives
- 1.3 Years Considered
- 1.4 Market Research Methodology
- 1.5 Economic Indicators
- 1.6 Currency Considered

#### **2 EXECUTIVE SUMMARY**

- 2.1 World Market Overview
  - 2.1.1 Global Advanced Drug Delivery Market Size 2015-2025
  - 2.1.2 Advanced Drug Delivery Market Size CAGR by Region
- 2.2 Advanced Drug Delivery Segment by Type
  - 2.2.1 Polymeric Drug Delivery
  - 2.2.2 Polymeric Drug Delivery
  - 2.2.3 Sustained Release
  - 2.2.4 Targeted Drug Delivery
  - 2.2.5 Prodrugs
- 2.3 Advanced Drug Delivery Market Size by Type
  - 2.3.1 Global Advanced Drug Delivery Market Size Market Share by Type (2015-2020)
  - 2.3.2 Global Advanced Drug Delivery Market Size Growth Rate by Type (2015-2020)
- 2.4 Advanced Drug Delivery Segment by Application
  - 2.4.1 Hospitals
  - 2.4.2 Diagnostic Centers
  - 2.4.3 Ambulatory Surgical Centers/Clinics
  - 2.4.4 Home Care Settings
  - 2.4.5 Other End Users
- 2.5 Advanced Drug Delivery Market Size by Application
- 2.5.1 Global Advanced Drug Delivery Market Size Market Share by Application (2015-2020)
- 2.5.2 Global Advanced Drug Delivery Market Size Growth Rate by Application (2015-2020)

#### 3 GLOBAL ADVANCED DRUG DELIVERY BY PLAYERS



- 3.1 Global Advanced Drug Delivery Market Size Market Share by Players
  - 3.1.1 Global Advanced Drug Delivery Market Size by Players (2018-2020)
- 3.1.2 Global Advanced Drug Delivery Market Size Market Share by Players (2018-2020)
- 3.2 Global Advanced Drug Delivery Key Players Head office and Products Offered
- 3.3 Market Concentration Rate Analysis
  - 3.3.1 Competition Landscape Analysis
  - 3.3.2 Concentration Ratio (CR3, CR5 and CR10) (2018-2020)
- 3.4 New Products and Potential Entrants
- 3.5 Mergers & Acquisitions, Expansion

#### **4 ADVANCED DRUG DELIVERY BY REGIONS**

- 4.1 Advanced Drug Delivery Market Size by Regions
- 4.2 Americas Advanced Drug Delivery Market Size Growth
- 4.3 APAC Advanced Drug Delivery Market Size Growth
- 4.4 Europe Advanced Drug Delivery Market Size Growth
- 4.5 Middle East & Africa Advanced Drug Delivery Market Size Growth

#### **5 AMERICAS**

- 5.1 Americas Advanced Drug Delivery Market Size by Countries
- 5.2 Americas Advanced Drug Delivery Market Size by Type
- 5.3 Americas Advanced Drug Delivery Market Size by Application
- 5.4 United States
- 5.5 Canada
- 5.6 Mexico
- 5.7 Key Economic Indicators of Few Americas Countries

#### 6 APAC

- 6.1 APAC Advanced Drug Delivery Market Size by Regions
- 6.2 APAC Advanced Drug Delivery Market Size by Type
- 6.3 APAC Advanced Drug Delivery Market Size by Application
- 6.4 China
- 6.5 Japan
- 6.6 Korea
- 6.7 Southeast Asia
- 6.8 India



- 6.9 Australia
- 6.10 Key Economic Indicators of Few APAC Regions

#### **7 EUROPE**

- 7.1 Europe Advanced Drug Delivery by Countries
- 7.2 Europe Advanced Drug Delivery Market Size by Type
- 7.3 Europe Advanced Drug Delivery Market Size by Application
- 7.4 Germany
- 7.5 France
- 7.6 UK
- 7.7 Italy
- 7.8 Russia
- 7.9 Key Economic Indicators of Few Europe Countries

#### **8 MIDDLE EAST & AFRICA**

- 8.1 Middle East & Africa Advanced Drug Delivery by Countries
- 8.2 Middle East & Africa Advanced Drug Delivery Market Size by Type
- 8.3 Middle East & Africa Advanced Drug Delivery Market Size by Application
- 8.4 Egypt
- 8.5 South Africa
- 8.6 Israel
- 8.7 Turkey
- 8.8 GCC Countries

### 9 MARKET DRIVERS, CHALLENGES AND TRENDS

- 9.1 Market Drivers and Impact
  - 9.1.1 Growing Demand from Key Regions
  - 9.1.2 Growing Demand from Key Applications and Potential Industries
- 9.2 Market Challenges and Impact
- 9.3 Market Trends

#### 10 GLOBAL ADVANCED DRUG DELIVERY MARKET FORECAST

- 10.1 Global Advanced Drug Delivery Market Size Forecast (2021-2025)
- 10.2 Global Advanced Drug Delivery Forecast by Regions
  - 10.2.1 Global Advanced Drug Delivery Forecast by Regions (2021-2025)



- 10.2.2 Americas Market Forecast
- 10.2.3 APAC Market Forecast
- 10.2.4 Europe Market Forecast
- 10.2.5 Middle East & Africa Market Forecast
- 10.3 Americas Forecast by Countries
  - 10.3.1 United States Market Forecast
  - 10.3.2 Canada Market Forecast
  - 10.3.3 Mexico Market Forecast
  - 10.3.4 Brazil Market Forecast
- 10.4 APAC Forecast by Countries
  - 10.4.1 China Market Forecast
  - 10.4.2 Japan Market Forecast
  - 10.4.3 Korea Market Forecast
  - 10.4.4 Southeast Asia Market Forecast
  - 10.4.5 India Market Forecast
- 10.4.6 Australia Market Forecast
- 10.5 Europe Forecast by Countries
  - 10.5.1 Germany Market Forecast
  - 10.5.2 France Market Forecast
  - 10.5.3 UK Market Forecast
  - 10.5.4 Italy Market Forecast
  - 10.5.5 Russia Market Forecast
  - 10.5.6 Spain Market Forecast
- 10.6 Middle East & Africa Forecast by Countries
  - 10.6.1 Egypt Market Forecast
  - 10.6.2 South Africa Market Forecast
  - 10.6.3 Israel Market Forecast
- 10.6.4 Turkey Market Forecast
- 10.6.5 GCC Countries Market Forecast
- 10.7 Global Advanced Drug Delivery Forecast by Type
- 10.8 Global Advanced Drug Delivery Forecast by Application

#### 11 KEY PLAYERS ANALYSIS

- 11.1 Merck & Co
  - 11.1.1 Company Details
  - 11.1.2 Advanced Drug Delivery Product Offered
- 11.1.3 Merck & Co Advanced Drug Delivery Revenue, Gross Margin and Market Share (2018-2020)



- 11.1.4 Main Business Overview
- 11.1.5 Merck & Co News
- 11.2 Johnson & Johnson
  - 11.2.1 Company Details
  - 11.2.2 Advanced Drug Delivery Product Offered
- 11.2.3 Johnson & Johnson Advanced Drug Delivery Revenue, Gross Margin and

# Market Share (2018-2020)

- 11.2.4 Main Business Overview
- 11.2.5 Johnson & Johnson News
- 11.3 Antares Pharma
  - 11.3.1 Company Details
  - 11.3.2 Advanced Drug Delivery Product Offered
- 11.3.3 Antares Pharma Advanced Drug Delivery Revenue, Gross Margin and Market Share (2018-2020)
  - 11.3.4 Main Business Overview
  - 11.3.5 Antares Pharma News
- 11.4 Novartis
  - 11.4.1 Company Details
  - 11.4.2 Advanced Drug Delivery Product Offered
- 11.4.3 Novartis Advanced Drug Delivery Revenue, Gross Margin and Market Share (2018-2020)
  - 11.4.4 Main Business Overview
  - 11.4.5 Novartis News
- 11.5 Bayer
  - 11.5.1 Company Details
  - 11.5.2 Advanced Drug Delivery Product Offered
- 11.5.3 Bayer Advanced Drug Delivery Revenue, Gross Margin and Market Share (2018-2020)
  - 11.5.4 Main Business Overview
  - 11.5.5 Bayer News
- 11.6 F. Hoffmann-La Roche
  - 11.6.1 Company Details
  - 11.6.2 Advanced Drug Delivery Product Offered
- 11.6.3 F. Hoffmann-La Roche Advanced Drug Delivery Revenue, Gross Margin and Market Share (2018-2020)
  - 11.6.4 Main Business Overview
  - 11.6.5 F. Hoffmann-La Roche News
- 11.7 3M
- 11.7.1 Company Details



- 11.7.2 Advanced Drug Delivery Product Offered
- 11.7.3 3M Advanced Drug Delivery Revenue, Gross Margin and Market Share (2018-2020)
  - 11.7.4 Main Business Overview
  - 11.7.5 3M News
- 11.8 Sanofi
  - 11.8.1 Company Details
  - 11.8.2 Advanced Drug Delivery Product Offered
- 11.8.3 Sanofi Advanced Drug Delivery Revenue, Gross Margin and Market Share (2018-2020)
  - 11.8.4 Main Business Overview
  - 11.8.5 Sanofi News
- 11.9 Pfizer
  - 11.9.1 Company Details
  - 11.9.2 Advanced Drug Delivery Product Offered
- 11.9.3 Pfizer Advanced Drug Delivery Revenue, Gross Margin and Market Share (2018-2020)
  - 11.9.4 Main Business Overview
  - 11.9.5 Pfizer News
- 11.10 Glaxosmithkline
  - 11.10.1 Company Details
  - 11.10.2 Advanced Drug Delivery Product Offered
- 11.10.3 Glaxosmithkline Advanced Drug Delivery Revenue, Gross Margin and Market Share (2018-2020)
  - 11.10.4 Main Business Overview
  - 11.10.5 Glaxosmithkline News
- 11.11 Abbott Laboratories
- 11.12 Mylan Pharmaceutical
- 11.13 Baxter International
- 11.14 Roche Holding
- 11.15 Allergan

#### 12 RESEARCH FINDINGS AND CONCLUSION



# **List Of Tables**

#### LIST OF TABLES

- Table 1. Research Methodology
- Table 2. Data Source
- Table 3. Advanced Drug Delivery Market Size CAGR by Region 2015-2025 (\$ Millions)
- Table 4. Major Players of Polymeric Drug Delivery
- Table 5. Major Players of Implants & IUD's
- Table 6. Major Players of Sustained Release
- Table 7. Major Players of Targeted Drug Delivery
- Table 8. Major Players of Prodrugs
- Table 9. Advanced Drug Delivery Market Size by Type (2014-2019) (\$ Millions)
- Table 10. Global Advanced Drug Delivery Market Size Market Share by Type (2015-2020)
- Table 11. Global Advanced Drug Delivery Market Size by Application (2015-2020) (\$ Millions)
- Table 12. Global Advanced Drug Delivery Market Size Market Share by Application (2015-2020)
- Table 13. Global Advanced Drug Delivery Revenue by Players (2018-2020) (\$ Millions)
- Table 14. Global Advanced Drug Delivery Revenue Market Share by Players (2018-2020)
- Table 15. Global Advanced Drug Delivery Key Players Head office and Products Offered
- Table 16. Advanced Drug Delivery Concentration Ratio (CR3, CR5 and CR10) (2018-2020)
- Table 17. New Products and Potential Entrants
- Table 18. Mergers & Acquisitions, Expansion
- Table 19. Global Advanced Drug Delivery Market Size by Regions 2015-2020 (\$ Millions)
- Table 20. Global Advanced Drug Delivery Market Size Market Share by Regions 2015-2020
- Table 21. Americas Advanced Drug Delivery Market Size by Countries (2015-2020) (\$ Millions)
- Table 22. Americas Advanced Drug Delivery Market Size Market Share by Countries (2015-2020)
- Table 23. Americas Advanced Drug Delivery Market Size by Type (2015-2020) (\$ Millions)
- Table 24. Americas Advanced Drug Delivery Market Size Market Share by Type



(2015-2020)

Table 25. Americas Advanced Drug Delivery Market Size by Application (2015-2020) (\$ Millions)

Table 26. Americas Advanced Drug Delivery Market Size Market Share by Application (2015-2020)

Table 27. APAC Advanced Drug Delivery Market Size by Regions (2015-2020) (\$ Millions)

Table 28. APAC Advanced Drug Delivery Market Size Market Share by Regions (2015-2020)

Table 29. APAC Advanced Drug Delivery Market Size by Type (2015-2020) (\$ Millions)

Table 30. APAC Advanced Drug Delivery Market Size Market Share by Type (2015-2020)

Table 31. APAC Advanced Drug Delivery Market Size by Application (2015-2020) (\$ Millions)

Table 32. APAC Advanced Drug Delivery Market Size Market Share by Application (2015-2020)

Table 33. Europe Advanced Drug Delivery Market Size by Countries (2015-2020) (\$ Millions)

Table 34. Europe Advanced Drug Delivery Market Size Market Share by Countries (2015-2020)

Table 35. Europe Advanced Drug Delivery Market Size by Type (2015-2020) (\$ Millions)

Table 36. Europe Advanced Drug Delivery Market Size Market Share by Type (2015-2020)

Table 37. Europe Advanced Drug Delivery Market Size by Application (2015-2020) (\$ Millions)

Table 38. Europe Advanced Drug Delivery Market Size Market Share by Application (2015-2020)

Table 39. Middle East & Africa Advanced Drug Delivery Market Size by Countries (2015-2020) (\$ Millions)

Table 40. Middle East & Africa Advanced Drug Delivery Market Size Market Share by Countries (2015-2020)

Table 41. Middle East & Africa Advanced Drug Delivery Market Size by Type (2015-2020) (\$ Millions)

Table 42. Middle East & Africa Advanced Drug Delivery Market Size Market Share by Type (2015-2020)

Table 43. Middle East & Africa Advanced Drug Delivery Market Size by Application (2015-2020) (\$ Millions)

Table 44. Middle East & Africa Advanced Drug Delivery Market Size Market Share by Application (2015-2020)



- Table 45. Key and Potential Regions of Advanced Drug Delivery
- Table 46. Key Application and Potential Industries of Advanced Drug Delivery
- Table 47. Key Challenges of Advanced Drug Delivery
- Table 48. Key Trends of Advanced Drug Delivery
- Table 49. Global Advanced Drug Delivery Market Size Forecast by Regions (2021-2025) (\$ Millions)
- Table 50. Global Advanced Drug Delivery Market Size Market Share Forecast by Regions
- Table 51. Global Advanced Drug Delivery Market Size Forecast by Type (2021-2025) (\$ Millions)
- Table 52. Global Advanced Drug Delivery Market Size Market Share Forecast by Type (2021-2025)
- Table 53. Global Advanced Drug Delivery Market Size Forecast by Application (2021-2025) (\$ Millions)
- Table 54. Global Advanced Drug Delivery Market Size Market Share Forecast by Application (2021-2025)
- Table 55. Merck & Co Details, Company Total Revenue (in \$ million), Head Office,
- Advanced Drug Delivery Major Market Areas and Its Competitors
- Table 56. Merck & Co Advanced Drug Delivery Product Offered
- Table 57. Merck & Co Advanced Drug Delivery Revenue and Gross Margin (2018-2020E)
- Table 58. Merck & Co Main Business
- Table 59. Merck & Co Latest Developments
- Table 60. Johnson & Johnson Details, Company Total Revenue (in \$ million), Head
- Office, Advanced Drug Delivery Major Market Areas and Its Competitors
- Table 61. Johnson & Johnson Advanced Drug Delivery Product Offered
- Table 62. Johnson & Johnson Main Business
- Table 63. Johnson & Johnson Advanced Drug Delivery Revenue and Gross Margin (2018-2020E)
- Table 64. Johnson & Johnson Latest Developments
- Table 65. Antares Pharma Details, Company Total Revenue (in \$ million), Head Office,
- Advanced Drug Delivery Major Market Areas and Its Competitors
- Table 66. Antares Pharma Advanced Drug Delivery Product Offered
- Table 67. Antares Pharma Main Business
- Table 68. Antares Pharma Advanced Drug Delivery Revenue and Gross Margin (2018-2020E)
- Table 69. Antares Pharma Latest Developments
- Table 70. Novartis Details, Company Total Revenue (in \$ million), Head Office.
- Advanced Drug Delivery Major Market Areas and Its Competitors



- Table 71. Novartis Advanced Drug Delivery Product Offered
- Table 72. Novartis Main Business
- Table 73. Novartis Advanced Drug Delivery Revenue and Gross Margin (2018-2020E)
- Table 74. Novartis Latest Developments
- Table 75. Bayer Details, Company Total Revenue (in \$ million), Head Office, Advanced
- Drug Delivery Major Market Areas and Its Competitors
- Table 76. Bayer Advanced Drug Delivery Product Offered
- Table 77. Bayer Main Business
- Table 78. Bayer Advanced Drug Delivery Revenue and Gross Margin (2018-2020E)
- Table 79. Bayer Latest Developments
- Table 80. F. Hoffmann-La Roche Details, Company Total Revenue (in \$ million), Head
- Office, Advanced Drug Delivery Major Market Areas and Its Competitors
- Table 81. F. Hoffmann-La Roche Advanced Drug Delivery Product Offered
- Table 82. F. Hoffmann-La Roche Main Business
- Table 83. F. Hoffmann-La Roche Advanced Drug Delivery Revenue and Gross Margin (2018-2020E)
- Table 84. F. Hoffmann-La Roche Latest Developments
- Table 85. 3M Details, Company Total Revenue (in \$ million), Head Office, Advanced
- Drug Delivery Major Market Areas and Its Competitors
- Table 86. 3M Advanced Drug Delivery Product Offered
- Table 87. 3M Main Business
- Table 88. 3M Advanced Drug Delivery Revenue and Gross Margin (2018-2020E)
- Table 89. 3M Latest Developments
- Table 90. Sanofi Details, Company Total Revenue (in \$ million), Head Office, Advanced
- Drug Delivery Major Market Areas and Its Competitors
- Table 91. Sanofi Advanced Drug Delivery Product Offered
- Table 92. Sanofi Main Business
- Table 93. Sanofi Advanced Drug Delivery Revenue and Gross Margin (2018-2020E)
- Table 94. Sanofi Latest Developments
- Table 95. Pfizer Details, Company Total Revenue (in \$ million), Head Office, Advanced
- Drug Delivery Major Market Areas and Its Competitors
- Table 96. Pfizer Advanced Drug Delivery Product Offered
- Table 97. Pfizer Main Business
- Table 98. Pfizer Advanced Drug Delivery Revenue and Gross Margin (2018-2020E)
- Table 99. Pfizer Latest Developments
- Table 100. Glaxosmithkline Details, Company Total Revenue (in \$ million), Head Office,
- Advanced Drug Delivery Major Market Areas and Its Competitors
- Table 101. Glaxosmithkline Advanced Drug Delivery Product Offered
- Table 102. Glaxosmithkline Main Business



Table 103. Glaxosmithkline Advanced Drug Delivery Revenue and Gross Margin (2018-2020E)

Table 104. Glaxosmithkline Latest Developments

Table 105. Abbott Laboratories Details, Company Total Revenue (in \$ million), Head Office, Advanced Drug Delivery Major Market Areas and Its Competitors Table 106. Mylan Pharmaceutical Details, Company Total Revenue (in \$ million), Head Office, Advanced Drug Delivery Major Market Areas and Its Competitors Table 107. Baxter International Details, Company Total Revenue (in \$ million), Head Office, Advanced Drug Delivery Major Market Areas and Its Competitors Table 108. Roche Holding Details, Company Total Revenue (in \$ million), Head Office, Advanced Drug Delivery Major Market Areas and Its Competitors Table 109. Allergan Details, Company Total Revenue (in \$ million), Head Office,

Advanced Drug Delivery Major Market Areas and Its Competitors



# **List Of Figures**

#### LIST OF FIGURES

- Figure 1. Advanced Drug Delivery Report Years Considered
- Figure 2. Market Research Methodology
- Figure 3. Global Advanced Drug Delivery Market Size Growth Rate 2015-2025 (\$ Millions)
- Figure 4. Global Advanced Drug Delivery Market Size Market Share by Type (2015-2020)
- Figure 5. Global Polymeric Drug Delivery Market Size Growth Rate
- Figure 6. Global Implants & IUD's Market Size Growth Rate
- Figure 7. Global Sustained Release Market Size Growth Rate
- Figure 8. Global Targeted Drug Delivery Market Size Growth Rate
- Figure 9. Global Prodrugs Market Size Growth Rate
- Figure 10. Advanced Drug Delivery in Hospitals
- Figure 11. Global Advanced Drug Delivery Market: Hospitals (2015-2020) (\$ Millions)
- Figure 12. Advanced Drug Delivery in Diagnostic Centers
- Figure 13. Global Advanced Drug Delivery Market: Diagnostic Centers (2015-2020) (\$ Millions)
- Figure 14. Advanced Drug Delivery in Ambulatory Surgical Centers/Clinics
- Figure 15. Global Advanced Drug Delivery Market: Ambulatory Surgical Centers/Clinics (2015-2020) (\$ Millions)
- Figure 16. Global Ambulatory Surgical Centers/Clinics YoY Growth (\$ Millions)
- Figure 17. Advanced Drug Delivery in Home Care Settings
- Figure 18. Global Advanced Drug Delivery Market: Home Care Settings (2015-2020) (\$ Millions)
- Figure 19. Global Home Care Settings YoY Growth (\$ Millions)
- Figure 20. Advanced Drug Delivery in Other End Users
- Figure 21. Global Advanced Drug Delivery Market: Other End Users (2015-2020) (\$ Millions)
- Figure 22. Global Other End Users YoY Growth (\$ Millions)
- Figure 23. Global Advanced Drug Delivery Market Size Market Share by Application in 2019
- Figure 24. Global Advanced Drug Delivery Market Size Market Share by Regions 2015-2020
- Figure 25. Americas Advanced Drug Delivery Market Size 2015-2020 (\$ Millions)
- Figure 26. APAC Advanced Drug Delivery Market Size 2015-2020 (\$ Millions)
- Figure 27. Europe Advanced Drug Delivery Market Size 2015-2020 (\$ Millions)



- Figure 28. Middle East & Africa Advanced Drug Delivery Market Size 2015-2020 (\$ Millions)
- Figure 29. Americas Advanced Drug Delivery Market Size Market Share by Countries in 2019
- Figure 30. Americas Advanced Drug Delivery Market Size Market Share by Type in 2019
- Figure 31. Americas Advanced Drug Delivery Market Size Market Share by Application in 2019
- Figure 32. United States Advanced Drug Delivery Market Size Growth 2015-2020 (\$ Millions)
- Figure 33. Canada Advanced Drug Delivery Market Size Growth 2015-2020 (\$ Millions)
- Figure 34. Mexico Advanced Drug Delivery Market Size Growth 2015-2020 (\$ Millions)
- Figure 35. APAC Advanced Drug Delivery Market Size Market Share by Regions in 2019
- Figure 36. APAC Advanced Drug Delivery Market Size Market Share by Type in 2019
- Figure 37. APAC Advanced Drug Delivery Market Size Market Share by Application in 2019
- Figure 38. China Advanced Drug Delivery Market Size Growth 2015-2020 (\$ Millions)
- Figure 39. Japan Advanced Drug Delivery Market Size Growth 2015-2020 (\$ Millions)
- Figure 40. Korea Advanced Drug Delivery Market Size Growth 2015-2020 (\$ Millions)
- Figure 41. Southeast Asia Advanced Drug Delivery Market Size Growth 2015-2020 (\$ Millions)
- Figure 42. India Advanced Drug Delivery Market Size Growth 2015-2020 (\$ Millions)
- Figure 43. Australia Advanced Drug Delivery Market Size Growth 2015-2020 (\$ Millions)
- Figure 44. Europe Advanced Drug Delivery Market Size Market Share by Countries in 2019
- Figure 45. Europe Advanced Drug Delivery Market Size Market Share by Type in 2019
- Figure 46. Europe Advanced Drug Delivery Market Size Market Share by Application in 2019
- Figure 47. Germany Advanced Drug Delivery Market Size Growth 2015-2020 (\$ Millions)
- Figure 48. France Advanced Drug Delivery Market Size Growth 2015-2020 (\$ Millions)
- Figure 49. UK Advanced Drug Delivery Market Size Growth 2015-2020 (\$ Millions)
- Figure 50. Italy Advanced Drug Delivery Market Size Growth 2015-2020 (\$ Millions)
- Figure 51. Russia Advanced Drug Delivery Market Size Growth 2015-2020 (\$ Millions)
- Figure 52. Spain Advanced Drug Delivery Market Size Growth 2015-2020 (\$ Millions)
- Figure 53. Middle East & Africa Advanced Drug Delivery Market Size Market Share by Countries in 2019
- Figure 54. Middle East & Africa Advanced Drug Delivery Market Size Market Share by



# Type in 2019

- Figure 55. Middle East & Africa Advanced Drug Delivery Market Size Market Share by Application in 2019
- Figure 56. Egypt Advanced Drug Delivery Market Size Growth 2015-2020 (\$ Millions)
- Figure 57. South Africa Advanced Drug Delivery Market Size Growth 2015-2020 (\$ Millions)
- Figure 58. Israel Advanced Drug Delivery Market Size Growth 2015-2020 (\$ Millions)
- Figure 59. Turkey Advanced Drug Delivery Market Size Growth 2015-2020 (\$ Millions)
- Figure 60. GCC Countries Advanced Drug Delivery Market Size Growth 2015-2020 (\$ Millions)
- Figure 61. Global Advanced Drug Delivery arket Size Forecast (2021-2025) (\$ Millions)
- Figure 62. Americas Advanced Drug Delivery Market Size 2021-2025 (\$ Millions)
- Figure 63. APAC Advanced Drug Delivery Market Size 2021-2025 (\$ Millions)
- Figure 64. Europe Advanced Drug Delivery Market Size 2021-2025 (\$ Millions)
- Figure 65. Middle East & Africa Advanced Drug Delivery Market Size 2021-2025 (\$ Millions)
- Figure 66. United States Advanced Drug Delivery Market Size 2021-2025 (\$ Millions)
- Figure 67. Canada Advanced Drug Delivery Market Size 2021-2025 (\$ Millions)
- Figure 68. Mexico Advanced Drug Delivery Market Size 2021-2025 (\$ Millions)
- Figure 69. Brazil Advanced Drug Delivery Market Size 2021-2025 (\$ Millions)
- Figure 70. China Advanced Drug Delivery Market Size 2021-2025 (\$ Millions)
- Figure 71. Japan Advanced Drug Delivery Market Size 2021-2025 (\$ Millions)
- Figure 72. Korea Advanced Drug Delivery Market Size 2021-2025 (\$ Millions)
- Figure 73. Southeast Asia Advanced Drug Delivery Market Size 2021-2025 (\$ Millions)
- Figure 74. India Advanced Drug Delivery Market Size 2021-2025 (\$ Millions)
- Figure 75. Australia Advanced Drug Delivery Market Size 2021-2025 (\$ Millions)
- Figure 76. Germany Advanced Drug Delivery Market Size 2021-2025 (\$ Millions)
- Figure 77. France Advanced Drug Delivery Market Size 2021-2025 (\$ Millions)
- Figure 78. UK Advanced Drug Delivery Market Size 2021-2025 (\$ Millions)
- Figure 79. Italy Advanced Drug Delivery Market Size 2021-2025 (\$ Millions)
- Figure 80. Russia Advanced Drug Delivery Market Size 2021-2025 (\$ Millions)
- Figure 81. Spain Advanced Drug Delivery Market Size 2021-2025 (\$ Millions)
- Figure 82. Egypt Advanced Drug Delivery Market Size 2021-2025 (\$ Millions)
- Figure 83. South Africa Advanced Drug Delivery Market Size 2021-2025 (\$ Millions)
- Figure 84. Israel Advanced Drug Delivery Market Size 2021-2025 (\$ Millions)
- Figure 85. Turkey Advanced Drug Delivery Market Size 2021-2025 (\$ Millions)
- Figure 86. GCC Countries Advanced Drug Delivery Market Size 2021-2025 (\$ Millions)



#### I would like to order

Product name: Global Advanced Drug Delivery Market Growth (Status and Outlook) 2020-2025

Product link: <a href="https://marketpublishers.com/r/A2B7B0B1E645EN.html">https://marketpublishers.com/r/A2B7B0B1E645EN.html</a>

Price: US\$ 3,660.00 (Single User License / Electronic Delivery)

If you want to order Corporate License or Hard Copy, please, contact our Customer

Service:

info@marketpublishers.com

# **Payment**

To pay by Credit Card (Visa, MasterCard, American Express, PayPal), please, click button on product page <a href="https://marketpublishers.com/r/A2B7B0B1E645EN.html">https://marketpublishers.com/r/A2B7B0B1E645EN.html</a>

To pay by Wire Transfer, please, fill in your contact details in the form below:

First name:	
Last name:	
Email:	
Company:	
Address:	
City:	
Zip code:	
Country:	
Tel:	
Fax:	
Your message:	
	**All fields are required
	Custumer signature

Please, note that by ordering from marketpublishers.com you are agreeing to our Terms & Conditions at <a href="https://marketpublishers.com/docs/terms.html">https://marketpublishers.com/docs/terms.html</a>

To place an order via fax simply print this form, fill in the information below and fax the completed form to +44 20 7900 3970