

2018-2023 Global Travel Insurance Market Report (Status and Outlook)

https://marketpublishers.com/r/2748D14776BEN.html

Date: August 2018

Pages: 135

Price: US\$ 4,660.00 (Single User License)

ID: 2748D14776BEN

Abstracts

The report requires updating with new data and is sent in 48 hours after order is placed.

In this report, LP Information studies the present scenario (with the base year being 2017) and the growth prospects of global Travel Insurance market for 2018-2023. Travel insurance is only a very small part of the overall general insurance market, it covers is available for single trip, annual multi-trip and long stay trips. and the detail are mainly medical expenses, trip cancellation, lost luggage, flight accident and other losses incurred while traveling, either internationally or within one's own country.

Among different applications? in 2022, family traveler will take the largest part, accout for 45.59%

Europe, Asia-Pacific and North America are the three regions that shares most percentage.

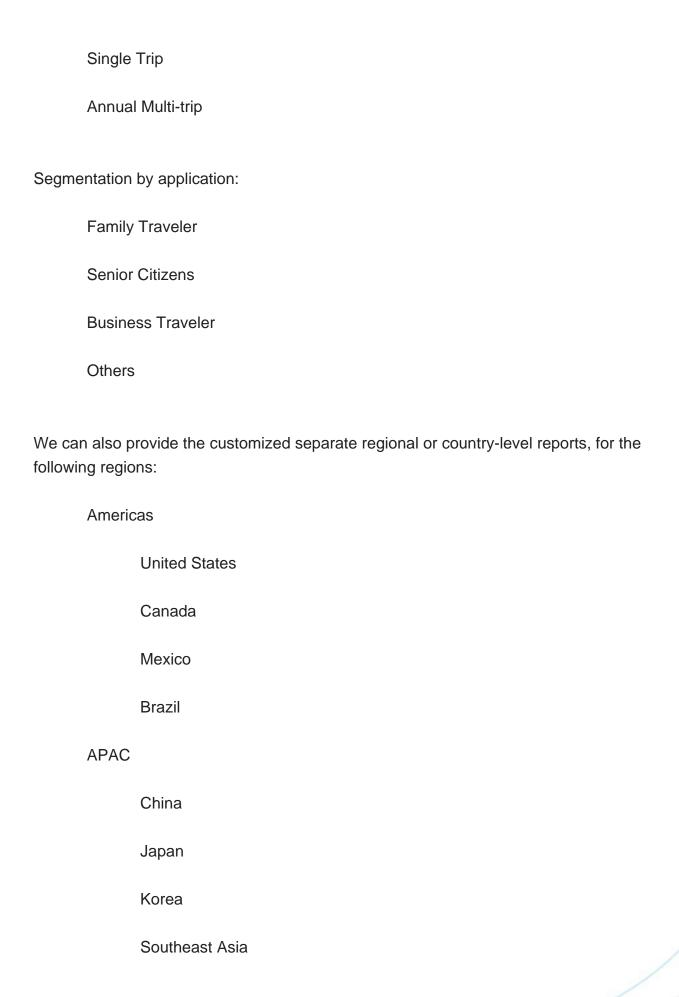
Over the next five years, LPI(LP Information) projects that Travel Insurance will register a 7.1% CAGR in terms of revenue, reach US\$ 20900 million by 2023, from US\$ 13800 million in 2017.

This report presents a comprehensive overview, market shares and growth opportunities of Travel Insurance market by product type, application, key companies and key regions.

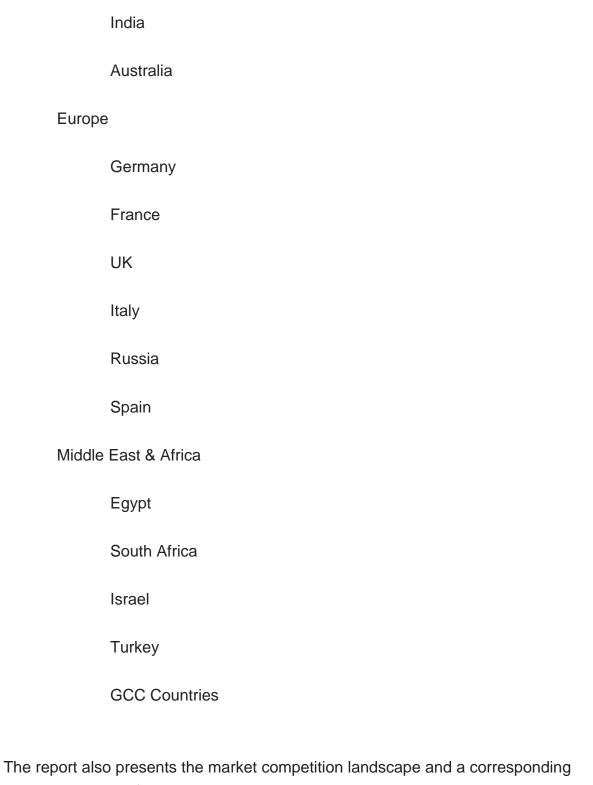
To calculate the market size, LP Information considers value generated from the sales of the following segments:

Segmentation by product type:







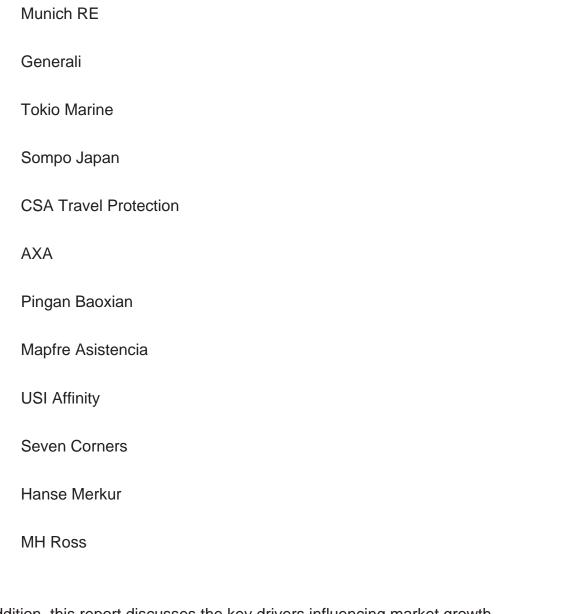


The report also presents the market competition landscape and a corresponding detailed analysis of the major players in the market. The key players covered in this report:

Allianz

AIG





In addition, this report discusses the key drivers influencing market growth, opportunities, the challenges and the risks faced by key players and the market as a whole. It also analyzes key emerging trends and their impact on present and future development.

RESEARCH OBJECTIVES

To study and analyze the global Travel Insurance market size by key regions/countries, product type and application, history data from 2013 to 2017, and forecast to 2023.

To understand the structure of Travel Insurance market by identifying its various subsegments.



Focuses on the key global Travel Insurance players, to define, describe and analyze the value, market share, market competition landscape, SWOT analysis and development plans in next few years.

To analyze the Travel Insurance with respect to individual growth trends, future prospects, and their contribution to the total market.

To share detailed information about the key factors influencing the growth of the market (growth potential, opportunities, drivers, industry-specific challenges and risks).

To project the size of Travel Insurance submarkets, with respect to key regions (along with their respective key countries).

To analyze competitive developments such as expansions, agreements, new product launches and acquisitions in the market.

To strategically profile the key players and comprehensively analyze their growth strategies.



Contents

2018-2023 GLOBAL TRAVEL INSURANCE MARKET REPORT (STATUS AND OUTLOOK)

1 SCOPE OF THE REPORT

- 1.1 Market Introduction
- 1.2 Research Objectives
- 1.3 Years Considered
- 1.4 Market Research Methodology
- 1.5 Economic Indicators
- 1.6 Currency Considered

2 EXECUTIVE SUMMARY

- 2.1 World Market Overview
 - 2.1.1 Global Travel Insurance Market Size 2013-2023
 - 2.1.2 Travel Insurance Market Size CAGR by Region
- 2.2 Travel Insurance Segment by Type
 - 2.2.1 Single Trip
 - 2.2.2 Annual Multi-trip
 - 2.2.3 Long-Stay
- 2.3 Travel Insurance Market Size by Type
 - 2.3.1 Global Travel Insurance Market Size Market Share by Type (2013-2018)
 - 2.3.2 Global Travel Insurance Market Size Growth Rate by Type (2013-2018)
- 2.4 Travel Insurance Segment by Application
 - 2.4.1 Family Traveler
 - 2.4.2 Senior Citizens
 - 2.4.3 Business Traveler
 - 2.4.4 Others
- 2.5 Travel Insurance Market Size by Application
 - 2.5.1 Global Travel Insurance Market Size Market Share by Application (2013-2018)
 - 2.5.2 Global Travel Insurance Market Size Growth Rate by Application (2013-2018)

3 GLOBAL TRAVEL INSURANCE BY PLAYERS

- 3.1 Global Travel Insurance Market Size Market Share by Players
 - 3.1.1 Global Travel Insurance Market Size by Players (2016-2018)



- 3.1.2 Global Travel Insurance Market Size Market Share by Players (2016-2018)
- 3.2 Global Travel Insurance Key Players Head office and Products Offered
- 3.3 Market Concentration Rate Analysis
 - 3.3.1 Competition Landscape Analysis
 - 3.3.2 Concentration Ratio (CR3, CR5 and CR10) (2016-2018)
- 3.4 New Products and Potential Entrants
- 3.5 Mergers & Acquisitions, Expansion

4 TRAVEL INSURANCE BY REGIONS

- 4.1 Travel Insurance Market Size by Regions
- 4.2 Americas Travel Insurance Market Size Growth
- 4.3 APAC Travel Insurance Market Size Growth
- 4.4 Europe Travel Insurance Market Size Growth
- 4.5 Middle East & Africa Travel Insurance Market Size Growth

5 AMERICAS

- 5.1 Americas Travel Insurance Market Size by Countries
- 5.2 Americas Travel Insurance Market Size by Type
- 5.3 Americas Travel Insurance Market Size by Application
- 5.4 United States
- 5.5 Canada
- 5.6 Mexico
- 5.7 Key Economic Indicators of Few Americas Countries

6 APAC

- 6.1 APAC Travel Insurance Market Size by Countries
- 6.2 APAC Travel Insurance Market Size by Type
- 6.3 APAC Travel Insurance Market Size by Application
- 6.4 China
- 6.5 Japan
- 6.6 Korea
- 6.7 Southeast Asia
- 6.8 India
- 6.9 Australia
- 6.10 Key Economic Indicators of Few APAC Countries



7 EUROPE

- 7.1 Europe Travel Insurance by Countries
- 7.2 Europe Travel Insurance Market Size by Type
- 7.3 Europe Travel Insurance Market Size by Application
- 7.4 Germany
- 7.5 France
- 7.6 UK
- 7.7 Italy
- 7.8 Russia
- 7.9 Spain
- 7.10 Key Economic Indicators of Few Europe Countries

8 MIDDLE EAST & AFRICA

- 8.1 Middle East & Africa Travel Insurance by Countries
- 8.2 Middle East & Africa Travel Insurance Market Size by Type
- 8.3 Middle East & Africa Travel Insurance Market Size by Application
- 8.4 Egypt
- 8.5 South Africa
- 8.6 Israel
- 8.7 Turkey
- 8.8 GCC Countries

9 MARKET DRIVERS, CHALLENGES AND TRENDS

- 9.1 Market Drivers and Impact
 - 9.1.1 Growing Demand from Key Regions
 - 9.1.2 Growing Demand from Key Applications and Potential Industries
- 9.2 Market Challenges and Impact
- 9.3 Market Trends

10 GLOBAL TRAVEL INSURANCE MARKET FORECAST

- 10.1 Global Travel Insurance Market Size Forecast (2018-2023)
- 10.2 Global Travel Insurance Forecast by Regions
 - 10.2.1 Global Travel Insurance Forecast by Regions (2018-2023)
 - 10.2.2 Americas Market Forecast
 - 10.2.3 APAC Market Forecast



- 10.2.4 Europe Market Forecast
- 10.2.5 Middle East & Africa Market Forecast
- 10.3 Americas Forecast by Countries
 - 10.3.1 United States Market Forecast
 - 10.3.2 Canada Market Forecast
 - 10.3.3 Mexico Market Forecast
 - 10.3.4 Brazil Market Forecast
- 10.4 APAC Forecast by Countries
 - 10.4.1 China Market Forecast
 - 10.4.2 Japan Market Forecast
 - 10.4.3 Korea Market Forecast
 - 10.4.4 Southeast Asia Market Forecast
- 10.4.5 India Market Forecast
- 10.4.6 Australia Market Forecast
- 10.5 Europe Forecast by Countries
 - 10.5.1 Germany Market Forecast
 - 10.5.2 France Market Forecast
 - 10.5.3 UK Market Forecast
 - 10.5.4 Italy Market Forecast
 - 10.5.5 Russia Market Forecast
 - 10.5.6 Spain Market Forecast
- 10.6 Middle East & Africa Forecast by Countries
 - 10.6.1 Egypt Market Forecast
 - 10.6.2 South Africa Market Forecast
 - 10.6.3 Israel Market Forecast
 - 10.6.4 Turkey Market Forecast
 - 10.6.5 GCC Countries Market Forecast
- 10.7 Global Travel Insurance Forecast by Type
- 10.8 Global Travel Insurance Forecast by Application

11 KEY PLAYERS ANALYSIS

- 11.1 Allianz
 - 11.1.1 Company Details
 - 11.1.2 Travel Insurance Product Offered
- 11.1.3 Allianz Travel Insurance Revenue, Gross Margin and Market Share (2016-2018)
- 11.1.4 Main Business Overview
- 11.1.5 Allianz News



11.2 AIG

- 11.2.1 Company Details
- 11.2.2 Travel Insurance Product Offered
- 11.2.3 AIG Travel Insurance Revenue, Gross Margin and Market Share (2016-2018)
- 11.2.4 Main Business Overview
- 11.2.5 AIG News
- 11.3 Munich RE
 - 11.3.1 Company Details
 - 11.3.2 Travel Insurance Product Offered
- 11.3.3 Munich RE Travel Insurance Revenue, Gross Margin and Market Share (2016-2018)
 - 11.3.4 Main Business Overview
 - 11.3.5 Munich RE News
- 11.4 Generali
 - 11.4.1 Company Details
 - 11.4.2 Travel Insurance Product Offered
- 11.4.3 Generali Travel Insurance Revenue, Gross Margin and Market Share (2016-2018)
 - 11.4.4 Main Business Overview
 - 11.4.5 Generali News
- 11.5 Tokio Marine
 - 11.5.1 Company Details
 - 11.5.2 Travel Insurance Product Offered
- 11.5.3 Tokio Marine Travel Insurance Revenue, Gross Margin and Market Share (2016-2018)
 - 11.5.4 Main Business Overview
 - 11.5.5 Tokio Marine News
- 11.6 Sompo Japan
 - 11.6.1 Company Details
 - 11.6.2 Travel Insurance Product Offered
- 11.6.3 Sompo Japan Travel Insurance Revenue, Gross Margin and Market Share (2016-2018)
 - 11.6.4 Main Business Overview
 - 11.6.5 Sompo Japan News
- 11.7 CSA Travel Protection
 - 11.7.1 Company Details
 - 11.7.2 Travel Insurance Product Offered
- 11.7.3 CSA Travel Protection Travel Insurance Revenue, Gross Margin and Market Share (2016-2018)



- 11.7.4 Main Business Overview
- 11.7.5 CSA Travel Protection News
- 11.8 AXA
- 11.8.1 Company Details
- 11.8.2 Travel Insurance Product Offered
- 11.8.3 AXA Travel Insurance Revenue, Gross Margin and Market Share (2016-2018)
- 11.8.4 Main Business Overview
- 11.8.5 AXA News
- 11.9 Pingan Baoxian
 - 11.9.1 Company Details
 - 11.9.2 Travel Insurance Product Offered
- 11.9.3 Pingan Baoxian Travel Insurance Revenue, Gross Margin and Market Share (2016-2018)
 - 11.9.4 Main Business Overview
 - 11.9.5 Pingan Baoxian News
- 11.10 Mapfre Asistencia
 - 11.10.1 Company Details
 - 11.10.2 Travel Insurance Product Offered
- 11.10.3 Mapfre Asistencia Travel Insurance Revenue, Gross Margin and Market Share (2016-2018)
 - 11.10.4 Main Business Overview
 - 11.10.5 Mapfre Asistencia News
- 11.11 USI Affinity
- 11.12 Seven Corners
- 11.13 Hanse Merkur
- 11.14 MH Ross

12 RESEARCH FINDINGS AND CONCLUSION



List Of Tables

LIST OF TABLES AND FIGURES

Table Product Specifications of Travel Insurance

Figure Travel Insurance Report Years Considered

Figure Market Research Methodology

Figure Global Travel Insurance Market Size Growth Rate 2013-2023 (\$ Millions)

Table Travel Insurance Market Size CAGR by Region 2013-2023 (\$ Millions)

Table Major Players of Single Trip

Table Major Players of Annual Multi-trip

Table Major Players of Long-Stay

Table Market Size by Type (2013-2018) (\$ Millions)

Table Global Travel Insurance Market Size Market Share by Type (2013-2018)

Figure Global Travel Insurance Market Size Market Share by Type (2013-2018)

Figure Global Single Trip Market Size Growth Rate

Figure Global Annual Multi-trip Market Size Growth Rate

Figure Global Long-Stay Market Size Growth Rate

Figure Travel Insurance Consumed in Family Traveler

Figure Global Travel Insurance Market: Family Traveler (2013-2018) (\$ Millions)

Figure Global Family Traveler YoY Growth (\$ Millions)

Figure Travel Insurance Consumed in Senior Citizens

Figure Global Travel Insurance Market: Senior Citizens (2013-2018) (\$ Millions)

Figure Global Senior Citizens YoY Growth (\$ Millions)

Figure Travel Insurance Consumed in Business Traveler

Figure Global Travel Insurance Market: Business Traveler (2013-2018) (\$ Millions)

Figure Global Business Traveler YoY Growth (\$ Millions)

Figure Travel Insurance Consumed in Others

Figure Global Travel Insurance Market: Others (2013-2018) (\$ Millions)

Figure Global Others YoY Growth (\$ Millions)

Table Global Travel Insurance Market Size by Application (2013-2018) (\$ Millions)

Table Global Travel Insurance Market Size Market Share by Application (2013-2018)

Figure Global Travel Insurance Market Size Market Share by Application (2013-2018)

Figure Global Travel Insurance Market Size in Family Traveler Growth Rate

Figure Global Travel Insurance Market Size in Senior Citizens Growth Rate

Figure Global Travel Insurance Market Size in Business Traveler Growth Rate

Figure Global Travel Insurance Market Size in Others Growth Rate

Table Global Travel Insurance Revenue by Players (2016-2018) (\$ Millions)

Table Global Travel Insurance Revenue Market Share by Players (2016-2018)



Figure Global Travel Insurance Revenue Market Share by Players in 2017 Table Global Travel Insurance Key Players Head office and Products Offered Table Travel Insurance Concentration Ratio (CR3, CR5 and CR10) (2016-2018) Table Global Travel Insurance Market Size by Regions 2013-2018 (\$ Millions) Table Global Travel Insurance Market Size Market Share by Regions 2013-2018 Figure Global Travel Insurance Market Size Market Share by Regions 2013-2018 Figure Americas Travel Insurance Market Size 2013-2018 (\$ Millions) Figure APAC Travel Insurance Market Size 2013-2018 (\$ Millions) Figure Europe Travel Insurance Market Size 2013-2018 (\$ Millions) Figure Middle East & Africa Travel Insurance Market Size 2013-2018 (\$ Millions) Table Americas Travel Insurance Market Size by Countries (2013-2018) (\$ Millions) Table Americas Travel Insurance Market Size Market Share by Countries (2013-2018) Figure Americas Travel Insurance Market Size Market Share by Countries in 2017 Table Americas Travel Insurance Market Size by Type (2013-2018) (\$ Millions) Table Americas Travel Insurance Market Size Market Share by Type (2013-2018) Figure Americas Travel Insurance Market Size Market Share by Type in 2017 Table Americas Travel Insurance Market Size by Application (2013-2018) (\$ Millions) Table Americas Travel Insurance Market Size Market Share by Application (2013-2018) Figure Americas Travel Insurance Market Size Market Share by Application in 2017 Figure United States Travel Insurance Market Size Growth 2013-2018 (\$ Millions) Figure Canada Travel Insurance Market Size Growth 2013-2018 (\$ Millions) Figure Mexico Travel Insurance Market Size Growth 2013-2018 (\$ Millions) Table APAC Travel Insurance Market Size by Countries (2013-2018) (\$ Millions) Table APAC Travel Insurance Market Size Market Share by Countries (2013-2018) Figure APAC Travel Insurance Market Size Market Share by Countries in 2017 Table APAC Travel Insurance Market Size by Type (2013-2018) (\$ Millions) Table APAC Travel Insurance Market Size Market Share by Type (2013-2018) Figure APAC Travel Insurance Market Size Market Share by Type in 2017 Table APAC Travel Insurance Market Size by Application (2013-2018) (\$ Millions) Table APAC Travel Insurance Market Size Market Share by Application (2013-2018) Figure APAC Travel Insurance Market Size Market Share by Application in 2017 Figure China Travel Insurance Market Size Growth 2013-2018 (\$ Millions) Figure Japan Travel Insurance Market Size Growth 2013-2018 (\$ Millions) Figure Korea Travel Insurance Market Size Growth 2013-2018 (\$ Millions) Figure Southeast Asia Travel Insurance Market Size Growth 2013-2018 (\$ Millions) Figure India Travel Insurance Market Size Growth 2013-2018 (\$ Millions) Figure Australia Travel Insurance Market Size Growth 2013-2018 (\$ Millions) Table Europe Travel Insurance Market Size by Countries (2013-2018) (\$ Millions) Table Europe Travel Insurance Market Size Market Share by Countries (2013-2018)



Figure Europe Travel Insurance Market Size Market Share by Countries in 2017

Table Europe Travel Insurance Market Size by Type (2013-2018) (\$ Millions)

Table Europe Travel Insurance Market Size Market Share by Type (2013-2018)

Figure Europe Travel Insurance Market Size Market Share by Type in 2017

Table Europe Travel Insurance Market Size by Application (2013-2018) (\$ Millions)

Table Europe Travel Insurance Market Size Market Share by Application (2013-2018)

Figure Europe Travel Insurance Market Size Market Share by Application in 2017

Figure Germany Travel Insurance Market Size Growth 2013-2018 (\$ Millions)

Figure France Travel Insurance Market Size Growth 2013-2018 (\$ Millions)

Figure UK Travel Insurance Market Size Growth 2013-2018 (\$ Millions)

Figure Italy Travel Insurance Market Size Growth 2013-2018 (\$ Millions)

Figure Russia Travel Insurance Market Size Growth 2013-2018 (\$ Millions)

Figure Spain Travel Insurance Market Size Growth 2013-2018 (\$ Millions)

Table Middle East & Africa Travel Insurance Market Size by Countries (2013-2018) (\$ Millions)

Table Middle East & Africa Travel Insurance Market Size Market Share by Countries (2013-2018)

Figure Middle East & Africa Travel Insurance Market Size Market Share by Countries in 2017

Table Middle East & Africa Travel Insurance Market Size by Type (2013-2018) (\$ Millions)

Table Middle East & Africa Travel Insurance Market Size Market Share by Type (2013-2018)

Figure Middle East & Africa Travel Insurance Market Size Market Share by Type in 2017

Table Middle East & Africa Travel Insurance Market Size by Application (2013-2018) (\$ Millions)

Table Middle East & Africa Travel Insurance Market Size Market Share by Application (2013-2018)

Figure Middle East & Africa Travel Insurance Market Size Market Share by Application in 2017

Figure Egypt Travel Insurance Market Size Growth 2013-2018 (\$ Millions)

Figure South Africa Travel Insurance Market Size Growth 2013-2018 (\$ Millions)

Figure Israel Travel Insurance Market Size Growth 2013-2018 (\$ Millions)

Figure Turkey Travel Insurance Market Size Growth 2013-2018 (\$ Millions)

Figure GCC Countries Travel Insurance Market Size Growth 2013-2018 (\$ Millions)

Figure Global Travel Insurance arket Size Forecast (2018-2023) (\$ Millions)

Table Global Travel Insurance Market Size Forecast by Regions (2018-2023) (\$ Millions)



Table Global Travel Insurance Market Size Market Share Forecast by Regions

Figure Americas Travel Insurance Market Size 2018-2023 (\$ Millions)

Figure APAC Travel Insurance Market Size 2018-2023 (\$ Millions)

Figure Europe Travel Insurance Market Size 2018-2023 (\$ Millions)

Figure Middle East & Africa Travel Insurance Market Size 2018-2023 (\$ Millions)

Figure United States Travel Insurance Market Size 2018-2023 (\$ Millions)

Figure Canada Travel Insurance Market Size 2018-2023 (\$ Millions)

Figure Mexico Travel Insurance Market Size 2018-2023 (\$ Millions)

Figure Brazil Travel Insurance Market Size 2018-2023 (\$ Millions)

Figure China Travel Insurance Market Size 2018-2023 (\$ Millions)

Figure Japan Travel Insurance Market Size 2018-2023 (\$ Millions)

Figure Korea Travel Insurance Market Size 2018-2023 (\$ Millions)

Figure Southeast Asia Travel Insurance Market Size 2018-2023 (\$ Millions)

Figure India Travel Insurance Market Size 2018-2023 (\$ Millions)

Figure Australia Travel Insurance Market Size 2018-2023 (\$ Millions)

Figure Germany Travel Insurance Market Size 2018-2023 (\$ Millions)

Figure France Travel Insurance Market Size 2018-2023 (\$ Millions)

Figure UK Travel Insurance Market Size 2018-2023 (\$ Millions)

Figure Italy Travel Insurance Market Size 2018-2023 (\$ Millions)

Figure Russia Travel Insurance Market Size 2018-2023 (\$ Millions)

Figure Spain Travel Insurance Market Size 2018-2023 (\$ Millions)

Figure Egypt Travel Insurance Market Size 2018-2023 (\$ Millions)

Figure South Africa Travel Insurance Market Size 2018-2023 (\$ Millions)

Figure Israel Travel Insurance Market Size 2018-2023 (\$ Millions)

Figure Turkey Travel Insurance Market Size 2018-2023 (\$ Millions)

Figure GCC Countries Travel Insurance Market Size 2018-2023 (\$ Millions)

Table Global Travel Insurance Market Size Forecast by Type (2018-2023) (\$ Millions)

Table Global Travel Insurance Market Size Market Share Forecast by Type (2018-2023)

Table Global Travel Insurance Market Size Forecast by Application (2018-2023) (\$ Millions)

Table Global Travel Insurance Market Size Market Share Forecast by Application (2018-2023)

Table Allianz Basic Information, Head Office, Major Market Areas and Its Competitors

Table Allianz Travel Insurance Revenue and Gross Margin (2016-2018)

Figure Allianz Travel Insurance Market Share (2016-2018)

Table AIG Basic Information, Head Office, Major Market Areas and Its Competitors

Table AIG Travel Insurance Revenue and Gross Margin (2016-2018)

Figure AIG Travel Insurance Market Share (2016-2018)

Table Munich RE Basic Information, Head Office, Major Market Areas and Its



Competitors

Table Munich RE Travel Insurance Revenue and Gross Margin (2016-2018)

Figure Munich RE Travel Insurance Market Share (2016-2018)

Table Generali Basic Information, Head Office, Major Market Areas and Its Competitors

Table Generali Travel Insurance Revenue and Gross Margin (2016-2018)

Figure Generali Travel Insurance Market Share (2016-2018)

Table Tokio Marine Basic Information, Head Office, Major Market Areas and Its Competitors

Table Tokio Marine Travel Insurance Revenue and Gross Margin (2016-2018)

Figure Tokio Marine Travel Insurance Market Share (2016-2018)

Table Sompo Japan Basic Information, Head Office, Major Market Areas and Its Competitors

Table Sompo Japan Travel Insurance Revenue and Gross Margin (2016-2018)

Figure Sompo Japan Travel Insurance Market Share (2016-2018)

Table CSA Travel Protection Basic Information, Head Office, Major Market Areas and Its Competitors

Table CSA Travel Protection Travel Insurance Revenue and Gross Margin (2016-2018)

Figure CSA Travel Protection Travel Insurance Market Share (2016-2018)

Table AXA Basic Information, Head Office, Major Market Areas and Its Competitors

Table AXA Travel Insurance Revenue and Gross Margin (2016-2018)

Figure AXA Travel Insurance Market Share (2016-2018)

Table Pingan Baoxian Basic Information, Head Office, Major Market Areas and Its Competitors

Table Pingan Baoxian Travel Insurance Revenue and Gross Margin (2016-2018)

Figure Pingan Baoxian Travel Insurance Market Share (2016-2018)

Table Mapfre Asistencia Basic Information, Head Office, Major Market Areas and Its Competitors

Table Mapfre Asistencia Travel Insurance Revenue and Gross Margin (2016-2018)

Figure Mapfre Asistencia Travel Insurance Market Share (2016-2018)

Table USI Affinity Basic Information, Head Office, Major Market Areas and Its Competitors

Table Seven Corners Basic Information, Head Office, Major Market Areas and Its Competitors

Table Hanse Merkur Basic Information, Head Office, Major Market Areas and Its Competitors

Table MH Ross Basic Information, Head Office, Major Market Areas and Its Competitors



I would like to order

Product name: 2018-2023 Global Travel Insurance Market Report (Status and Outlook)

Product link: https://marketpublishers.com/r/2748D14776BEN.html

Price: US\$ 4,660.00 (Single User License / Electronic Delivery)

If you want to order Corporate License or Hard Copy, please, contact our Customer

Service:

info@marketpublishers.com

Payment

To pay by Credit Card (Visa, MasterCard, American Express, PayPal), please, click button on product page https://marketpublishers.com/r/2748D14776BEN.html

To pay by Wire Transfer, please, fill in your contact details in the form below:

First name:		
Last name:		
Email:		
Company:		
Address:		
City:		
Zip code:		
Country:		
Tel:		
Fax:		
Your message:		
	**All fields are required	
	Custumer signature	

Please, note that by ordering from marketpublishers.com you are agreeing to our Terms & Conditions at https://marketpublishers.com/docs/terms.html

To place an order via fax simply print this form, fill in the information below and fax the completed form to +44 20 7900 3970