

2018-2023 Global Lifeguard Rescue Equipment Consumption Market Report

https://marketpublishers.com/r/246B09EF7F4EN.html

Date: October 2018

Pages: 166

Price: US\$ 4,660.00 (Single User License)

ID: 246B09EF7F4EN

Abstracts

The report requires updating with new data and is sent in 48 hours after order is placed.

In this report, LP Information covers the present scenario (with the base year being 2017) and the growth prospects of global Lifeguard Rescue Equipment market for 2018-2023.

A lifeguard is a rescuer who supervises the safety and rescue of swimmers, surfers, and other water sports participants such as in a swimming pool, water park, beach or river. Lifeguards are strong swimmers and trained in CPR/AED first aid, certified in water rescue using a variety of aids and equipment depending on requirements of their particular venue.

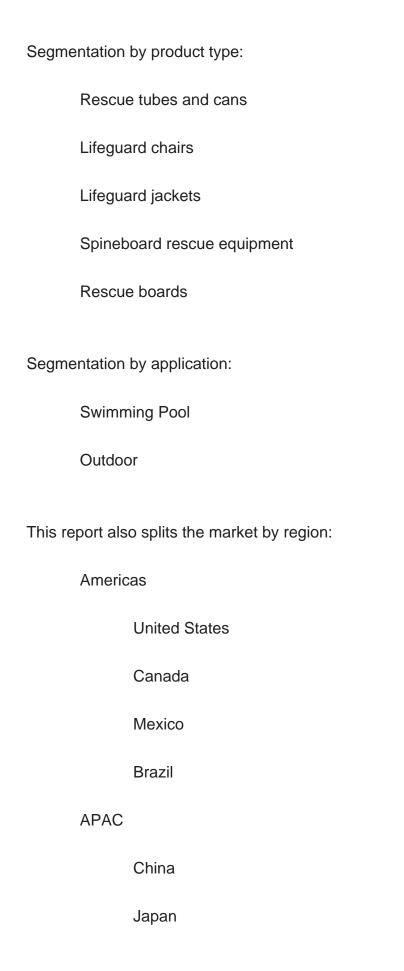
Equipment used by lifeguards will vary depending on the location and specific conditions encountered, however certain equipment relatively universal such as a whistle for attracting the attention of the public or other members of the team, a first aid kit and rescue aids. Other equipment includes, but is not limited to, rescue cans, rescue tubes, rescue boards, spinal boards, AED's, trauma bags, and oxygen.

Over the next five years, LPI(LP Information) projects that Lifeguard Rescue Equipment will register a xx% CAGR in terms of revenue, reach US\$ xx million by 2023, from US\$ xx million in 2017.

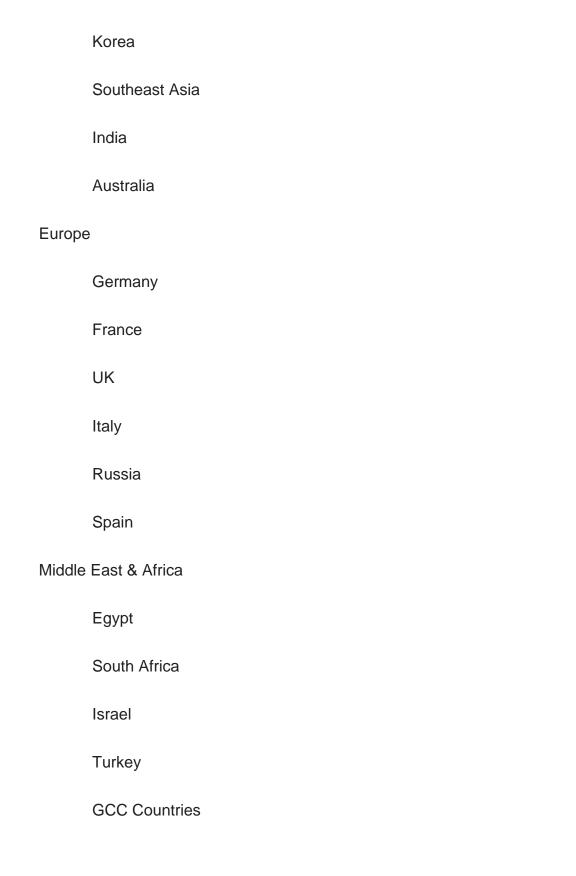
This report presents a comprehensive overview, market shares, and growth opportunities of Lifeguard Rescue Equipment market by product type, application, key manufacturers and key regions.

To calculate the market size, LP Information considers value and volume generated from the sales of the following segments:



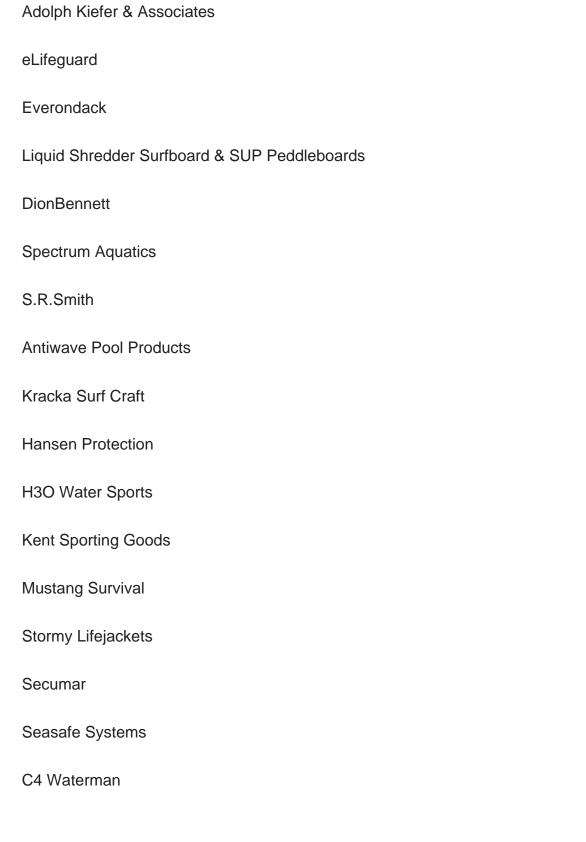






The report also presents the market competition landscape and a corresponding detailed analysis of the major vendor/manufacturers in the market. The key manufacturers covered in this report:





In addition, this report discusses the key drivers influencing market growth, opportunities, the challenges and the risks faced by key manufacturers and the market as a whole. It also analyzes key emerging trends and their impact on present and future development.



RESEARCH OBJECTIVES

To study and analyze the global Lifeguard Rescue Equipment consumption (value & volume) by key regions/countries, product type and application, history data from 2013 to 2017, and forecast to 2023.

To understand the structure of Lifeguard Rescue Equipment market by identifying its various subsegments.

Focuses on the key global Lifeguard Rescue Equipment manufacturers, to define, describe and analyze the sales volume, value, market share, market competition landscape, SWOT analysis and development plans in next few years.

To analyze the Lifeguard Rescue Equipment with respect to individual growth trends, future prospects, and their contribution to the total market.

To share detailed information about the key factors influencing the growth of the market (growth potential, opportunities, drivers, industry-specific challenges and risks).

To project the consumption of Lifeguard Rescue Equipment submarkets, with respect to key regions (along with their respective key countries).

To analyze competitive developments such as expansions, agreements, new product launches, and acquisitions in the market.

To strategically profile the key players and comprehensively analyze their growth strategies.



Contents

2018-2023 GLOBAL LIFEGUARD RESCUE EQUIPMENT CONSUMPTION MARKET REPORT

1 SCOPE OF THE REPORT

- 1.1 Market Introduction
- 1.2 Research Objectives
- 1.3 Years Considered
- 1.4 Market Research Methodology
- 1.5 Economic Indicators
- 1.6 Currency Considered

2 EXECUTIVE SUMMARY

- 2.1 World Market Overview
 - 2.1.1 Global Lifeguard Rescue Equipment Consumption 2013-2023
 - 2.1.2 Lifeguard Rescue Equipment Consumption CAGR by Region
- 2.2 Lifeguard Rescue Equipment Segment by Type
 - 2.2.1 Rescue tubes and cans
 - 2.2.2 Lifeguard chairs
 - 2.2.3 Lifeguard jackets
 - 2.2.4 Spineboard rescue equipment
 - 2.2.5 Rescue boards
- 2.3 Lifeguard Rescue Equipment Consumption by Type
- 2.3.1 Global Lifeguard Rescue Equipment Consumption Market Share by Type (2013-2018)
- 2.3.2 Global Lifeguard Rescue Equipment Revenue and Market Share by Type (2013-2018)
- 2.3.3 Global Lifeguard Rescue Equipment Sale Price by Type (2013-2018)
- 2.4 Lifeguard Rescue Equipment Segment by Application
 - 2.4.1 Swimming Pool
 - 2.4.2 Outdoor
- 2.5 Lifeguard Rescue Equipment Consumption by Application
- 2.5.1 Global Lifeguard Rescue Equipment Consumption Market Share by Application (2013-2018)
- 2.5.2 Global Lifeguard Rescue Equipment Value and Market Share by Application (2013-2018)



2.5.3 Global Lifeguard Rescue Equipment Sale Price by Application (2013-2018)

3 GLOBAL LIFEGUARD RESCUE EQUIPMENT BY PLAYERS

- 3.1 Global Lifeguard Rescue Equipment Sales Market Share by Players
- 3.1.1 Global Lifeguard Rescue Equipment Sales by Players (2016-2018)
- 3.1.2 Global Lifeguard Rescue Equipment Sales Market Share by Players (2016-2018)
- 3.2 Global Lifeguard Rescue Equipment Revenue Market Share by Players
 - 3.2.1 Global Lifeguard Rescue Equipment Revenue by Players (2016-2018)
- 3.2.2 Global Lifeguard Rescue Equipment Revenue Market Share by Players (2016-2018)
- 3.3 Global Lifeguard Rescue Equipment Sale Price by Players
- 3.4 Global Lifeguard Rescue Equipment Manufacturing Base Distribution, Sales Area, Product Types by Players
- 3.4.1 Global Lifeguard Rescue Equipment Manufacturing Base Distribution and Sales Area by Players
 - 3.4.2 Players Lifeguard Rescue Equipment Products Offered
- 3.5 Market Concentration Rate Analysis
 - 3.5.1 Competition Landscape Analysis
 - 3.5.2 Concentration Ratio (CR3, CR5 and CR10) (2016-2018)
- 3.6 New Products and Potential Entrants
- 3.7 Mergers & Acquisitions, Expansion

4 LIFEGUARD RESCUE EQUIPMENT BY REGIONS

- 4.1 Lifeguard Rescue Equipment by Regions
 - 4.1.1 Global Lifeguard Rescue Equipment Consumption by Regions
 - 4.1.2 Global Lifeguard Rescue Equipment Value by Regions
- 4.2 Americas Lifeguard Rescue Equipment Consumption Growth
- 4.3 APAC Lifeguard Rescue Equipment Consumption Growth
- 4.4 Europe Lifeguard Rescue Equipment Consumption Growth
- 4.5 Middle East & Africa Lifeguard Rescue Equipment Consumption Growth

5 AMERICAS

- 5.1 Americas Lifeguard Rescue Equipment Consumption by Countries
 - 5.1.1 Americas Lifeguard Rescue Equipment Consumption by Countries (2013-2018)
 - 5.1.2 Americas Lifeguard Rescue Equipment Value by Countries (2013-2018)
- 5.2 Americas Lifeguard Rescue Equipment Consumption by Type



- 5.3 Americas Lifeguard Rescue Equipment Consumption by Application
- 5.4 United States
- 5.5 Canada
- 5.6 Mexico
- 5.7 Key Economic Indicators of Few Americas Countries

6 APAC

- 6.1 APAC Lifeguard Rescue Equipment Consumption by Countries
 - 6.1.1 APAC Lifeguard Rescue Equipment Consumption by Countries (2013-2018)
 - 6.1.2 APAC Lifeguard Rescue Equipment Value by Countries (2013-2018)
- 6.2 APAC Lifeguard Rescue Equipment Consumption by Type
- 6.3 APAC Lifeguard Rescue Equipment Consumption by Application
- 6.4 China
- 6.5 Japan
- 6.6 Korea
- 6.7 Southeast Asia
- 6.8 India
- 6.9 Australia
- 6.10 Key Economic Indicators of Few APAC Countries

7 EUROPE

- 7.1 Europe Lifeguard Rescue Equipment by Countries
- 7.1.1 Europe Lifeguard Rescue Equipment Consumption by Countries (2013-2018)
- 7.1.2 Europe Lifeguard Rescue Equipment Value by Countries (2013-2018)
- 7.2 Europe Lifeguard Rescue Equipment Consumption by Type
- 7.3 Europe Lifeguard Rescue Equipment Consumption by Application
- 7.4 Germany
- 7.5 France
- 7.6 UK
- 7.7 Italy
- 7.8 Russia
- 7.9 Spain
- 7.10 Key Economic Indicators of Few Europe Countries

8 MIDDLE EAST & AFRICA

8.1 Middle East & Africa Lifeguard Rescue Equipment by Countries



- 8.1.1 Middle East & Africa Lifeguard Rescue Equipment Consumption by Countries (2013-2018)
- 8.1.2 Middle East & Africa Lifeguard Rescue Equipment Value by Countries (2013-2018)
- 8.2 Middle East & Africa Lifeguard Rescue Equipment Consumption by Type
- 8.3 Middle East & Africa Lifeguard Rescue Equipment Consumption by Application
- 8.4 Egypt
- 8.5 South Africa
- 8.6 Israel
- 8.7 Turkey
- 8.8 GCC Countries

9 MARKET DRIVERS, CHALLENGES AND TRENDS

- 9.1 Market Drivers and Impact
 - 9.1.1 Growing Demand from Key Regions
- 9.1.2 Growing Demand from Key Applications and Potential Industries
- 9.2 Market Challenges and Impact
- 9.3 Market Trends

10 MARKETING, DISTRIBUTORS AND CUSTOMER

- 10.1 Sales Channel
 - 10.1.1 Direct Marketing
 - 10.1.2 Indirect Marketing
- 10.2 Lifeguard Rescue Equipment Distributors
- 10.3 Lifeguard Rescue Equipment Customer

11 GLOBAL LIFEGUARD RESCUE EQUIPMENT MARKET FORECAST

- 11.1 Global Lifeguard Rescue Equipment Consumption Forecast (2018-2023)
- 11.2 Global Lifequard Rescue Equipment Forecast by Regions
 - 11.2.1 Global Lifeguard Rescue Equipment Forecast by Regions (2018-2023)
 - 11.2.2 Global Lifeguard Rescue Equipment Value Forecast by Regions (2018-2023)
 - 11.2.3 Americas Consumption Forecast
 - 11.2.4 APAC Consumption Forecast
 - 11.2.5 Europe Consumption Forecast
- 11.2.6 Middle East & Africa Consumption Forecast
- 11.3 Americas Forecast by Countries



- 11.3.1 United States Market Forecast
- 11.3.2 Canada Market Forecast
- 11.3.3 Mexico Market Forecast
- 11.3.4 Brazil Market Forecast
- 11.4 APAC Forecast by Countries
 - 11.4.1 China Market Forecast
 - 11.4.2 Japan Market Forecast
 - 11.4.3 Korea Market Forecast
 - 11.4.4 Southeast Asia Market Forecast
 - 11.4.5 India Market Forecast
 - 11.4.6 Australia Market Forecast
- 11.5 Europe Forecast by Countries
- 11.5.1 Germany Market Forecast
- 11.5.2 France Market Forecast
- 11.5.3 UK Market Forecast
- 11.5.4 Italy Market Forecast
- 11.5.5 Russia Market Forecast
- 11.5.6 Spain Market Forecast
- 11.6 Middle East & Africa Forecast by Countries
 - 11.6.1 Egypt Market Forecast
 - 11.6.2 South Africa Market Forecast
 - 11.6.3 Israel Market Forecast
 - 11.6.4 Turkey Market Forecast
- 11.6.5 GCC Countries Market Forecast
- 11.7 Global Lifeguard Rescue Equipment Forecast by Type
- 11.8 Global Lifeguard Rescue Equipment Forecast by Application

12 KEY PLAYERS ANALYSIS

- 12.1 Adolph Kiefer & Associates
 - 12.1.1 Company Details
 - 12.1.2 Lifeguard Rescue Equipment Product Offered
 - 12.1.3 Adolph Kiefer & Associates Lifeguard Rescue Equipment Sales, Revenue,

Price and Gross Margin (2016-2018)

- 12.1.4 Main Business Overview
- 12.1.5 Adolph Kiefer & Associates News
- 12.2 eLifeguard
 - 12.2.1 Company Details
 - 12.2.2 Lifeguard Rescue Equipment Product Offered



- 12.2.3 eLifeguard Lifeguard Rescue Equipment Sales, Revenue, Price and Gross Margin (2016-2018)
 - 12.2.4 Main Business Overview
 - 12.2.5 eLifeguard News
- 12.3 Everondack
 - 12.3.1 Company Details
 - 12.3.2 Lifeguard Rescue Equipment Product Offered
- 12.3.3 Everondack Lifeguard Rescue Equipment Sales, Revenue, Price and Gross Margin (2016-2018)
 - 12.3.4 Main Business Overview
 - 12.3.5 Everondack News
- 12.4 Liquid Shredder Surfboard & SUP Peddleboards
 - 12.4.1 Company Details
 - 12.4.2 Lifeguard Rescue Equipment Product Offered
- 12.4.3 Liquid Shredder Surfboard & SUP Peddleboards Lifeguard Rescue Equipment
- Sales, Revenue, Price and Gross Margin (2016-2018)
 - 12.4.4 Main Business Overview
 - 12.4.5 Liquid Shredder Surfboard & SUP Peddleboards News
- 12.5 DionBennett
 - 12.5.1 Company Details
 - 12.5.2 Lifeguard Rescue Equipment Product Offered
- 12.5.3 DionBennett Lifeguard Rescue Equipment Sales, Revenue, Price and Gross Margin (2016-2018)
 - 12.5.4 Main Business Overview
 - 12.5.5 DionBennett News
- 12.6 Spectrum Aquatics
 - 12.6.1 Company Details
- 12.6.2 Lifeguard Rescue Equipment Product Offered
- 12.6.3 Spectrum Aquatics Lifeguard Rescue Equipment Sales, Revenue, Price and Gross Margin (2016-2018)
 - 12.6.4 Main Business Overview
 - 12.6.5 Spectrum Aquatics News
- 12.7 S.R.Smith
 - 12.7.1 Company Details
 - 12.7.2 Lifeguard Rescue Equipment Product Offered
- 12.7.3 S.R.Smith Lifeguard Rescue Equipment Sales, Revenue, Price and Gross Margin (2016-2018)
 - 12.7.4 Main Business Overview
 - 12.7.5 S.R.Smith News



- 12.8 Antiwave Pool Products
 - 12.8.1 Company Details
 - 12.8.2 Lifeguard Rescue Equipment Product Offered
- 12.8.3 Antiwave Pool Products Lifeguard Rescue Equipment Sales, Revenue, Price and Gross Margin (2016-2018)
 - 12.8.4 Main Business Overview
 - 12.8.5 Antiwave Pool Products News
- 12.9 Kracka Surf Craft
 - 12.9.1 Company Details
 - 12.9.2 Lifeguard Rescue Equipment Product Offered
- 12.9.3 Kracka Surf Craft Lifeguard Rescue Equipment Sales, Revenue, Price and Gross Margin (2016-2018)
 - 12.9.4 Main Business Overview
 - 12.9.5 Kracka Surf Craft News
- 12.10 Hansen Protection
 - 12.10.1 Company Details
 - 12.10.2 Lifeguard Rescue Equipment Product Offered
- 12.10.3 Hansen Protection Lifeguard Rescue Equipment Sales, Revenue, Price and Gross Margin (2016-2018)
 - 12.10.4 Main Business Overview
 - 12.10.5 Hansen Protection News
- 12.11 H3O Water Sports
- 12.12 Kent Sporting Goods
- 12.13 Mustang Survival
- 12.14 Stormy Lifejackets
- 12.15 Secumar
- 12.16 Seasafe Systems
- 12.17 C4 Waterman

13 RESEARCH FINDINGS AND CONCLUSION



List Of Tables

LIST OF TABLES AND FIGURES

Figure Picture of Lifeguard Rescue Equipment

Table Product Specifications of Lifeguard Rescue Equipment

Figure Lifeguard Rescue Equipment Report Years Considered

Figure Market Research Methodology

Figure Global Lifeguard Rescue Equipment Consumption Growth Rate 2013-2023 (K Units)

Figure Global Lifeguard Rescue Equipment Value Growth Rate 2013-2023 (\$ Millions)

Table Lifeguard Rescue Equipment Consumption CAGR by Region 2013-2023 (\$ Millions)

Figure Product Picture of Rescue tubes and cans

Table Major Players of Rescue tubes and cans

Figure Product Picture of Lifeguard chairs

Table Major Players of Lifeguard chairs

Figure Product Picture of Lifeguard jackets

Table Major Players of Lifeguard jackets

Figure Product Picture of Spineboard rescue equipment

Table Major Players of Spineboard rescue equipment

Figure Product Picture of Rescue boards

Table Major Players of Rescue boards

Table Global Consumption Sales by Type (2013-2018)

Table Global Lifeguard Rescue Equipment Consumption Market Share by Type (2013-2018)

Figure Global Lifeguard Rescue Equipment Consumption Market Share by Type (2013-2018)

Table Global Lifeguard Rescue Equipment Revenue by Type (2013-2018) (\$ million)

Table Global Lifeguard Rescue Equipment Value Market Share by Type (2013-2018) (\$ Millions)

Figure Global Lifeguard Rescue Equipment Value Market Share by Type (2013-2018)

Table Global Lifeguard Rescue Equipment Sale Price by Type (2013-2018)

Figure Lifeguard Rescue Equipment Consumed in Swimming Pool

Figure Global Lifeguard Rescue Equipment Market: Swimming Pool (2013-2018) (K Units)

Figure Global Lifeguard Rescue Equipment Market: Swimming Pool (2013-2018) (\$ Millions)

Figure Global Swimming Pool YoY Growth (\$ Millions)



Figure Lifeguard Rescue Equipment Consumed in Outdoor

Figure Global Lifeguard Rescue Equipment Market: Outdoor (2013-2018) (K Units)

Figure Global Lifeguard Rescue Equipment Market: Outdoor (2013-2018) (\$ Millions)

Figure Global Outdoor YoY Growth (\$ Millions)

Table Global Consumption Sales by Application (2013-2018)

Table Global Lifeguard Rescue Equipment Consumption Market Share by Application (2013-2018)

Figure Global Lifeguard Rescue Equipment Consumption Market Share by Application (2013-2018)

Table Global Lifeguard Rescue Equipment Value by Application (2013-2018)

Table Global Lifeguard Rescue Equipment Value Market Share by Application (2013-2018)

Figure Global Lifeguard Rescue Equipment Value Market Share by Application (2013-2018)

Table Global Lifeguard Rescue Equipment Sale Price by Application (2013-2018)

Table Global Lifeguard Rescue Equipment Sales by Players (2016-2018) (K Units)

Table Global Lifeguard Rescue Equipment Sales Market Share by Players (2016-2018)

Figure Global Lifequard Rescue Equipment Sales Market Share by Players in 2016

Figure Global Lifeguard Rescue Equipment Sales Market Share by Players in 2017

Table Global Lifeguard Rescue Equipment Revenue by Players (2016-2018) (\$ Millions)

Table Global Lifeguard Rescue Equipment Revenue Market Share by Players (2016-2018)

Figure Global Lifeguard Rescue Equipment Revenue Market Share by Players in 2016

Figure Global Lifeguard Rescue Equipment Revenue Market Share by Players in 2017

Table Global Lifeguard Rescue Equipment Sale Price by Players (2016-2018)

Figure Global Lifeguard Rescue Equipment Sale Price by Players in 2017

Table Global Lifeguard Rescue Equipment Manufacturing Base Distribution and Sales Area by Players

Table Players Lifeguard Rescue Equipment Products Offered

Table Lifeguard Rescue Equipment Concentration Ratio (CR3, CR5 and CR10) (2016-2018)

Table Global Lifeguard Rescue Equipment Consumption by Regions 2013-2018 (K Units)

Table Global Lifeguard Rescue Equipment Consumption Market Share by Regions 2013-2018

Figure Global Lifeguard Rescue Equipment Consumption Market Share by Regions 2013-2018

Table Global Lifeguard Rescue Equipment Value by Regions 2013-2018 (\$ Millions)
Table Global Lifeguard Rescue Equipment Value Market Share by Regions 2013-2018



Figure Global Lifeguard Rescue Equipment Value Market Share by Regions 2013-2018

Figure Americas Lifeguard Rescue Equipment Consumption 2013-2018 (K Units)

Figure Americas Lifeguard Rescue Equipment Value 2013-2018 (\$ Millions)

Figure APAC Lifeguard Rescue Equipment Consumption 2013-2018 (K Units)

Figure APAC Lifeguard Rescue Equipment Value 2013-2018 (\$ Millions)

Figure Europe Lifeguard Rescue Equipment Consumption 2013-2018 (K Units)

Figure Europe Lifeguard Rescue Equipment Value 2013-2018 (\$ Millions)

Figure Middle East & Africa Lifeguard Rescue Equipment Consumption 2013-2018 (K Units)

Figure Middle East & Africa Lifeguard Rescue Equipment Value 2013-2018 (\$ Millions) Table Americas Lifeguard Rescue Equipment Consumption by Countries (2013-2018) (K Units)

Table Americas Lifeguard Rescue Equipment Consumption Market Share by Countries (2013-2018)

Figure Americas Lifeguard Rescue Equipment Consumption Market Share by Countries in 2017

Table Americas Lifeguard Rescue Equipment Value by Countries (2013-2018) (\$ Millions)

Table Americas Lifeguard Rescue Equipment Value Market Share by Countries (2013-2018)

Figure Americas Lifeguard Rescue Equipment Value Market Share by Countries in 2017

Table Americas Lifeguard Rescue Equipment Consumption by Type (2013-2018) (K Units)

Table Americas Lifeguard Rescue Equipment Consumption Market Share by Type (2013-2018)

Figure Americas Lifeguard Rescue Equipment Consumption Market Share by Type in 2017

Table Americas Lifeguard Rescue Equipment Consumption by Application (2013-2018) (K Units)

Table Americas Lifeguard Rescue Equipment Consumption Market Share by Application (2013-2018)

Figure Americas Lifeguard Rescue Equipment Consumption Market Share by Application in 2017

Figure United States Lifeguard Rescue Equipment Consumption Growth 2013-2018 (K Units)

Figure United States Lifeguard Rescue Equipment Value Growth 2013-2018 (\$ Millions)

Figure Canada Lifeguard Rescue Equipment Consumption Growth 2013-2018 (K Units)



Figure Mexico Lifeguard Rescue Equipment Consumption Growth 2013-2018 (K Units) Figure Mexico Lifeguard Rescue Equipment Value Growth 2013-2018 (\$ Millions) Table APAC Lifeguard Rescue Equipment Consumption by Countries (2013-2018) (K Units)

Table APAC Lifeguard Rescue Equipment Consumption Market Share by Countries (2013-2018)

Figure APAC Lifeguard Rescue Equipment Consumption Market Share by Countries in 2017

Table APAC Lifeguard Rescue Equipment Value by Countries (2013-2018) (\$ Millions) Table APAC Lifeguard Rescue Equipment Value Market Share by Countries (2013-2018)

Figure APAC Lifeguard Rescue Equipment Value Market Share by Countries in 2017 Table APAC Lifeguard Rescue Equipment Consumption by Type (2013-2018) (K Units) Table APAC Lifeguard Rescue Equipment Consumption Market Share by Type (2013-2018)

Figure APAC Lifeguard Rescue Equipment Consumption Market Share by Type in 2017 Table APAC Lifeguard Rescue Equipment Consumption by Application (2013-2018) (K Units)

Table APAC Lifeguard Rescue Equipment Consumption Market Share by Application (2013-2018)

Figure APAC Lifeguard Rescue Equipment Consumption Market Share by Application in 2017

Figure China Lifeguard Rescue Equipment Consumption Growth 2013-2018 (K Units)
Figure China Lifeguard Rescue Equipment Value Growth 2013-2018 (\$ Millions)
Figure Japan Lifeguard Rescue Equipment Consumption Growth 2013-2018 (K Units)
Figure Japan Lifeguard Rescue Equipment Value Growth 2013-2018 (\$ Millions)
Figure Korea Lifeguard Rescue Equipment Consumption Growth 2013-2018 (K Units)
Figure Korea Lifeguard Rescue Equipment Value Growth 2013-2018 (\$ Millions)
Figure Southeast Asia Lifeguard Rescue Equipment Consumption Growth 2013-2018

Figure Southeast Asia Lifeguard Rescue Equipment Value Growth 2013-2018 (\$ Millions)

Figure India Lifeguard Rescue Equipment Consumption Growth 2013-2018 (K Units) Figure India Lifeguard Rescue Equipment Value Growth 2013-2018 (\$ Millions) Figure Australia Lifeguard Rescue Equipment Consumption Growth 2013-2018 (K Units)

Figure Australia Lifeguard Rescue Equipment Value Growth 2013-2018 (\$ Millions)
Table Europe Lifeguard Rescue Equipment Consumption by Countries (2013-2018) (K Units)

(K Units)



Table Europe Lifeguard Rescue Equipment Consumption Market Share by Countries (2013-2018)

Figure Europe Lifeguard Rescue Equipment Consumption Market Share by Countries in 2017

Table Europe Lifeguard Rescue Equipment Value by Countries (2013-2018) (\$ Millions) Table Europe Lifeguard Rescue Equipment Value Market Share by Countries (2013-2018)

Figure Europe Lifeguard Rescue Equipment Value Market Share by Countries in 2017 Table Europe Lifeguard Rescue Equipment Consumption by Type (2013-2018) (K Units)

Table Europe Lifeguard Rescue Equipment Consumption Market Share by Type (2013-2018)

Figure Europe Lifeguard Rescue Equipment Consumption Market Share by Type in 2017

Table Europe Lifeguard Rescue Equipment Consumption by Application (2013-2018) (K Units)

Table Europe Lifeguard Rescue Equipment Consumption Market Share by Application (2013-2018)

Figure Europe Lifeguard Rescue Equipment Consumption Market Share by Application in 2017

Figure Germany Lifeguard Rescue Equipment Consumption Growth 2013-2018 (K Units)

Figure Germany Lifeguard Rescue Equipment Value Growth 2013-2018 (\$ Millions)

Figure France Lifeguard Rescue Equipment Consumption Growth 2013-2018 (K Units)

Figure France Lifeguard Rescue Equipment Value Growth 2013-2018 (\$ Millions)

Figure UK Lifeguard Rescue Equipment Consumption Growth 2013-2018 (K Units)

Figure UK Lifeguard Rescue Equipment Value Growth 2013-2018 (\$ Millions)

Figure Italy Lifeguard Rescue Equipment Consumption Growth 2013-2018 (K Units)

Figure Italy Lifeguard Rescue Equipment Value Growth 2013-2018 (\$ Millions)

Figure Russia Lifeguard Rescue Equipment Consumption Growth 2013-2018 (K Units)

Figure Russia Lifeguard Rescue Equipment Value Growth 2013-2018 (\$ Millions)

Figure Spain Lifeguard Rescue Equipment Consumption Growth 2013-2018 (K Units)

Figure Spain Lifeguard Rescue Equipment Value Growth 2013-2018 (\$ Millions)

Table Middle East & Africa Lifeguard Rescue Equipment Consumption by Countries (2013-2018) (K Units)

Table Middle East & Africa Lifeguard Rescue Equipment Consumption Market Share by Countries (2013-2018)

Figure Middle East & Africa Lifeguard Rescue Equipment Consumption Market Share by Countries in 2017



Table Middle East & Africa Lifeguard Rescue Equipment Value by Countries (2013-2018) (\$ Millions)

Table Middle East & Africa Lifeguard Rescue Equipment Value Market Share by Countries (2013-2018)

Figure Middle East & Africa Lifeguard Rescue Equipment Value Market Share by Countries in 2017

Table Middle East & Africa Lifeguard Rescue Equipment Consumption by Type (2013-2018) (K Units)

Table Middle East & Africa Lifeguard Rescue Equipment Consumption Market Share by Type (2013-2018)

Figure Middle East & Africa Lifeguard Rescue Equipment Consumption Market Share by Type in 2017

Table Middle East & Africa Lifeguard Rescue Equipment Consumption by Application (2013-2018) (K Units)

Table Middle East & Africa Lifeguard Rescue Equipment Consumption Market Share by Application (2013-2018)

Figure Middle East & Africa Lifeguard Rescue Equipment Consumption Market Share by Application in 2017

Figure Egypt Lifeguard Rescue Equipment Consumption Growth 2013-2018 (K Units) Figure Egypt Lifeguard Rescue Equipment Value Growth 2013-2018 (\$ Millions)

Figure South Africa Lifeguard Rescue Equipment Consumption Growth 2013-2018 (K Units)

Figure South Africa Lifeguard Rescue Equipment Value Growth 2013-2018 (\$ Millions)

Figure Israel Lifeguard Rescue Equipment Consumption Growth 2013-2018 (K Units)

Figure Israel Lifeguard Rescue Equipment Value Growth 2013-2018 (\$ Millions)

Figure Turkey Lifeguard Rescue Equipment Consumption Growth 2013-2018 (K Units)

Figure Turkey Lifeguard Rescue Equipment Value Growth 2013-2018 (\$ Millions)

Figure GCC Countries Lifeguard Rescue Equipment Consumption Growth 2013-2018 (K Units)

Figure GCC Countries Lifeguard Rescue Equipment Value Growth 2013-2018 (\$ Millions)

Table Lifeguard Rescue Equipment Distributors List

Table Lifeguard Rescue Equipment Customer List

Figure Global Lifeguard Rescue Equipment Consumption Growth Rate Forecast (2018-2023) (K Units)

Figure Global Lifeguard Rescue Equipment Value Growth Rate Forecast (2018-2023) (\$ Millions)

Table Global Lifeguard Rescue Equipment Consumption Forecast by Countries (2018-2023) (K Units)



Table Global Lifeguard Rescue Equipment Consumption Market Forecast by Regions Table Global Lifeguard Rescue Equipment Value Forecast by Countries (2018-2023) (\$ Millions)

Table Global Lifeguard Rescue Equipment Value Market Share Forecast by Regions

Figure Americas Lifeguard Rescue Equipment Consumption 2018-2023 (K Units)

Figure Americas Lifeguard Rescue Equipment Value 2018-2023 (\$ Millions)

Figure APAC Lifeguard Rescue Equipment Consumption 2018-2023 (K Units)

Figure APAC Lifeguard Rescue Equipment Value 2018-2023 (\$ Millions)

Figure Europe Lifeguard Rescue Equipment Consumption 2018-2023 (K Units)

Figure Europe Lifeguard Rescue Equipment Value 2018-2023 (\$ Millions)

Figure Middle East & Africa Lifeguard Rescue Equipment Consumption 2018-2023 (K Units)

Figure Middle East & Africa Lifeguard Rescue Equipment Value 2018-2023 (\$ Millions)

Figure United States Lifeguard Rescue Equipment Consumption 2018-2023 (K Units)

Figure United States Lifeguard Rescue Equipment Value 2018-2023 (\$ Millions)

Figure Canada Lifeguard Rescue Equipment Consumption 2018-2023 (K Units)

Figure Canada Lifeguard Rescue Equipment Value 2018-2023 (\$ Millions)

Figure Mexico Lifeguard Rescue Equipment Consumption 2018-2023 (K Units)

Figure Mexico Lifeguard Rescue Equipment Value 2018-2023 (\$ Millions)

Figure Brazil Lifeguard Rescue Equipment Consumption 2018-2023 (K Units)

Figure Brazil Lifequard Rescue Equipment Value 2018-2023 (\$ Millions)

Figure China Lifeguard Rescue Equipment Consumption 2018-2023 (K Units)

Figure China Lifeguard Rescue Equipment Value 2018-2023 (\$ Millions)

Figure Japan Lifeguard Rescue Equipment Consumption 2018-2023 (K Units)

Figure Japan Lifeguard Rescue Equipment Value 2018-2023 (\$ Millions)

Figure Korea Lifeguard Rescue Equipment Consumption 2018-2023 (K Units)

Figure Korea Lifeguard Rescue Equipment Value 2018-2023 (\$ Millions)

Figure Southeast Asia Lifeguard Rescue Equipment Consumption 2018-2023 (K Units)

Figure Southeast Asia Lifeguard Rescue Equipment Value 2018-2023 (\$ Millions)

Figure India Lifeguard Rescue Equipment Consumption 2018-2023 (K Units)

Figure India Lifeguard Rescue Equipment Value 2018-2023 (\$ Millions)

Figure Australia Lifeguard Rescue Equipment Consumption 2018-2023 (K Units)

Figure Australia Lifeguard Rescue Equipment Value 2018-2023 (\$ Millions)

Figure Germany Lifeguard Rescue Equipment Consumption 2018-2023 (K Units)

Figure Germany Lifeguard Rescue Equipment Value 2018-2023 (\$ Millions)

Figure France Lifeguard Rescue Equipment Consumption 2018-2023 (K Units)

Figure France Lifeguard Rescue Equipment Value 2018-2023 (\$ Millions)

Figure UK Lifeguard Rescue Equipment Consumption 2018-2023 (K Units)

Figure UK Lifeguard Rescue Equipment Value 2018-2023 (\$ Millions)



Figure Italy Lifeguard Rescue Equipment Consumption 2018-2023 (K Units)

Figure Italy Lifeguard Rescue Equipment Value 2018-2023 (\$ Millions)

Figure Russia Lifeguard Rescue Equipment Consumption 2018-2023 (K Units)

Figure Russia Lifeguard Rescue Equipment Value 2018-2023 (\$ Millions)

Figure Spain Lifeguard Rescue Equipment Consumption 2018-2023 (K Units)

Figure Spain Lifeguard Rescue Equipment Value 2018-2023 (\$ Millions)

Figure Egypt Lifeguard Rescue Equipment Consumption 2018-2023 (K Units)

Figure Egypt Lifeguard Rescue Equipment Value 2018-2023 (\$ Millions)

Figure South Africa Lifeguard Rescue Equipment Consumption 2018-2023 (K Units)

Figure South Africa Lifeguard Rescue Equipment Value 2018-2023 (\$ Millions)

Figure Israel Lifeguard Rescue Equipment Consumption 2018-2023 (K Units)

Figure Israel Lifeguard Rescue Equipment Value 2018-2023 (\$ Millions)

Figure Turkey Lifeguard Rescue Equipment Consumption 2018-2023 (K Units)

Figure Turkey Lifeguard Rescue Equipment Value 2018-2023 (\$ Millions)

Figure GCC Countries Lifeguard Rescue Equipment Consumption 2018-2023 (K Units)

Figure GCC Countries Lifeguard Rescue Equipment Value 2018-2023 (\$ Millions)

Table Global Lifeguard Rescue Equipment Consumption Forecast by Type (2018-2023) (K Units)

Table Global Lifeguard Rescue Equipment Consumption Market Share Forecast by Type (2018-2023)

Table Global Lifeguard Rescue Equipment Value Forecast by Type (2018-2023) (\$ Millions)

Table Global Lifeguard Rescue Equipment Value Market Share Forecast by Type (2018-2023)

Table Global Lifeguard Rescue Equipment Consumption Forecast by Application (2018-2023) (K Units)

Table Global Lifeguard Rescue Equipment Consumption Market Share Forecast by Application (2018-2023)

Table Global Lifeguard Rescue Equipment Value Forecast by Application (2018-2023) (\$ Millions)

Table Global Lifeguard Rescue Equipment Value Market Share Forecast by Application (2018-2023)

Table Adolph Kiefer & Associates Basic Information, Manufacturing Base, Sales Area and Its Competitors

Table Adolph Kiefer & Associates Lifeguard Rescue Equipment Sales, Revenue, Price and Gross Margin (2016-2018)

Figure Adolph Kiefer & Associates Lifeguard Rescue Equipment Market Share (2016-2018)

Table eLifeguard Basic Information, Manufacturing Base, Sales Area and Its



Competitors

Table eLifeguard Lifeguard Rescue Equipment Sales, Revenue, Price and Gross Margin (2016-2018)

Figure eLifeguard Lifeguard Rescue Equipment Market Share (2016-2018)

Table Everondack Basic Information, Manufacturing Base, Sales Area and Its Competitors

Table Everondack Lifeguard Rescue Equipment Sales, Revenue, Price and Gross Margin (2016-2018)

Figure Everondack Lifeguard Rescue Equipment Market Share (2016-2018)

Table Liquid Shredder Surfboard & SUP Peddleboards Basic Information,

Manufacturing Base, Sales Area and Its Competitors

Table Liquid Shredder Surfboard & SUP Peddleboards Lifeguard Rescue Equipment Sales, Revenue, Price and Gross Margin (2016-2018)

Figure Liquid Shredder Surfboard & SUP Peddleboards Lifeguard Rescue Equipment Market Share (2016-2018)

Table DionBennett Basic Information, Manufacturing Base, Sales Area and Its Competitors

Table DionBennett Lifeguard Rescue Equipment Sales, Revenue, Price and Gross Margin (2016-2018)

Figure DionBennett Lifeguard Rescue Equipment Market Share (2016-2018)

Table Spectrum Aquatics Basic Information, Manufacturing Base, Sales Area and Its Competitors

Table Spectrum Aquatics Lifeguard Rescue Equipment Sales, Revenue, Price and Gross Margin (2016-2018)

Figure Spectrum Aquatics Lifeguard Rescue Equipment Market Share (2016-2018) Table S.R.Smith Basic Information, Manufacturing Base, Sales Area and Its Competitors

Table S.R.Smith Lifeguard Rescue Equipment Sales, Revenue, Price and Gross Margin (2016-2018)

Figure S.R.Smith Lifeguard Rescue Equipment Market Share (2016-2018)

Table Antiwave Pool Products Basic Information, Manufacturing Base, Sales Area and Its Competitors

Table Antiwave Pool Products Lifeguard Rescue Equipment Sales, Revenue, Price and Gross Margin (2016-2018)

Figure Antiwave Pool Products Lifeguard Rescue Equipment Market Share (2016-2018) Table Kracka Surf Craft Basic Information, Manufacturing Base, Sales Area and Its Competitors

Table Kracka Surf Craft Lifeguard Rescue Equipment Sales, Revenue, Price and Gross Margin (2016-2018)



Figure Kracka Surf Craft Lifeguard Rescue Equipment Market Share (2016-2018) Table Hansen Protection Basic Information, Manufacturing Base, Sales Area and Its Competitors

Table Hansen Protection Lifeguard Rescue Equipment Sales, Revenue, Price and Gross Margin (2016-2018)

Figure Hansen Protection Lifeguard Rescue Equipment Market Share (2016-2018) Table H3O Water Sports Basic Information, Manufacturing Base, Sales Area and Its Competitors

Table Kent Sporting Goods Basic Information, Manufacturing Base, Sales Area and Its Competitors

Table Mustang Survival Basic Information, Manufacturing Base, Sales Area and Its Competitors

Table Stormy Lifejackets Basic Information, Manufacturing Base, Sales Area and Its Competitors

Table Secumar Basic Information, Manufacturing Base, Sales Area and Its Competitors Table Seasafe Systems Basic Information, Manufacturing Base, Sales Area and Its Competitors

Table C4 Waterman Basic Information, Manufacturing Base, Sales Area and Its Competitors



I would like to order

Product name: 2018-2023 Global Lifeguard Rescue Equipment Consumption Market Report

Product link: https://marketpublishers.com/r/246B09EF7F4EN.html

Price: US\$ 4,660.00 (Single User License / Electronic Delivery)

If you want to order Corporate License or Hard Copy, please, contact our Customer

Service:

info@marketpublishers.com

Payment

To pay by Credit Card (Visa, MasterCard, American Express, PayPal), please, click button on product page https://marketpublishers.com/r/246B09EF7F4EN.html

To pay by Wire Transfer, please, fill in your contact details in the form below:

First name:	
Last name:	
Email:	
Company:	
Address:	
City:	
Zip code:	
Country:	
Tel:	
Fax:	
Your message:	
	**All fields are required
	Custumer signature

Please, note that by ordering from marketpublishers.com you are agreeing to our Terms & Conditions at https://marketpublishers.com/docs/terms.html

To place an order via fax simply print this form, fill in the information below and fax the completed form to +44 20 7900 3970