

# 2018-2023 Global Legal Services Market Report (Status and Outlook)

https://marketpublishers.com/r/2A07173D693EN.html

Date: October 2018

Pages: 136

Price: US\$ 4,660.00 (Single User License)

ID: 2A07173D693EN

# **Abstracts**

The report requires updating with new data and is sent in 48 hours after order is placed.

In this report, LP Information studies the present scenario (with the base year being 2017) and the growth prospects of global Legal Services market for 2018-2023. Legal services companies advise clients (individuals or corporations) about their legal rights and responsibilities and represent clients in civil or criminal cases, business transactions, and other matters in which legal advice and other assistance are sought. Legal services are an important consideration for any business owner, but especially for small business owners, who often face a number of legal hurdles. Protecting the owner's personal assets from lawsuits against the business, ensuring protection for the business against lawsuits charging discrimination, wrongful termination, and sexual harassment, and handling employee contracts, copyright claims, and incorporation are just a few of the legal issues that commonly face small business owners.

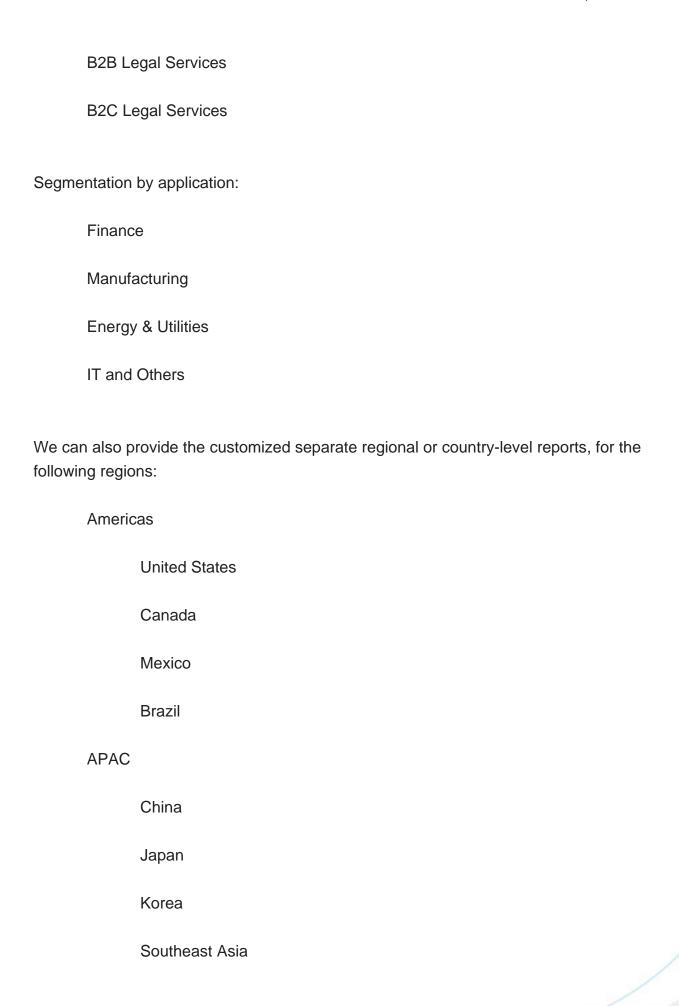
Over the next five years, LPI(LP Information) projects that Legal Services will register a xx% CAGR in terms of revenue, reach US\$ xx million by 2023, from US\$ xx million in 2017.

This report presents a comprehensive overview, market shares and growth opportunities of Legal Services market by product type, application, key companies and key regions.

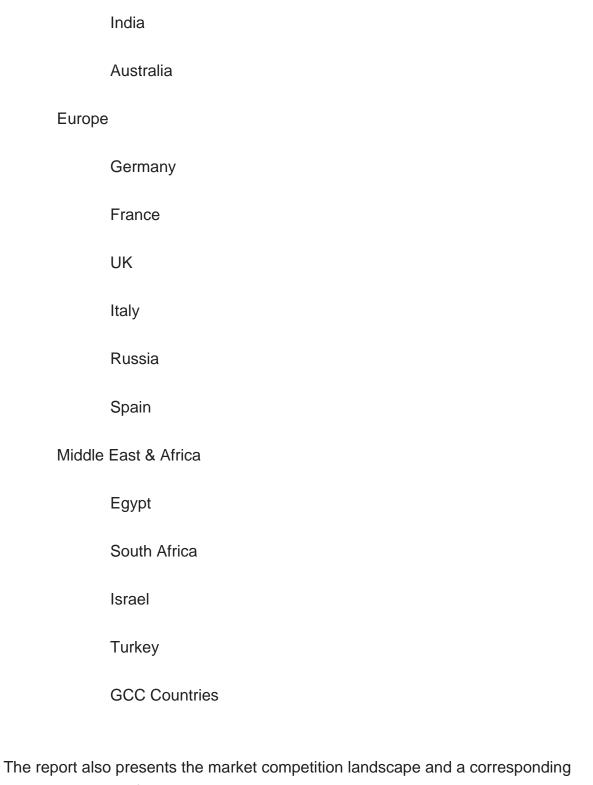
To calculate the market size, LP Information considers value generated from the sales of the following segments:

Segmentation by product type:







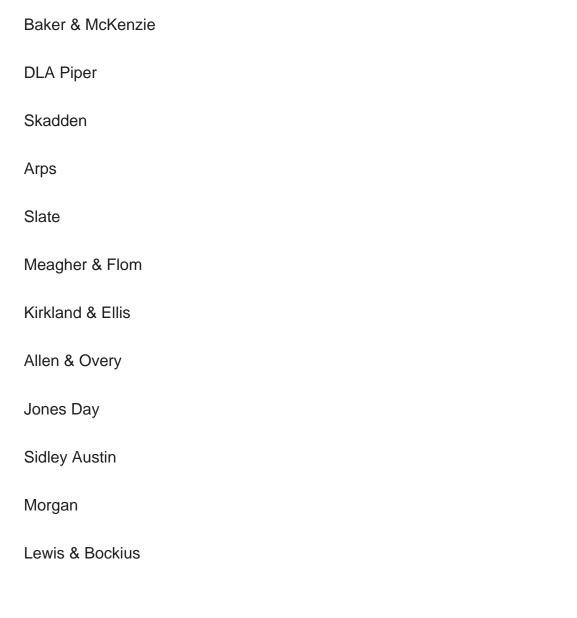


The report also presents the market competition landscape and a corresponding detailed analysis of the major players in the market. The key players covered in this report:

Deloitte

Latham & Watkins





In addition, this report discusses the key drivers influencing market growth, opportunities, the challenges and the risks faced by key players and the market as a whole. It also analyzes key emerging trends and their impact on present and future development.

#### **RESEARCH OBJECTIVES**

To study and analyze the global Legal Services market size by key regions/countries, product type and application, history data from 2013 to 2017, and forecast to 2023.

To understand the structure of Legal Services market by identifying its various subsegments.



Focuses on the key global Legal Services players, to define, describe and analyze the value, market share, market competition landscape, SWOT analysis and development plans in next few years.

To analyze the Legal Services with respect to individual growth trends, future prospects, and their contribution to the total market.

To share detailed information about the key factors influencing the growth of the market (growth potential, opportunities, drivers, industry-specific challenges and risks).

To project the size of Legal Services submarkets, with respect to key regions (along with their respective key countries).

To analyze competitive developments such as expansions, agreements, new product launches and acquisitions in the market.

To strategically profile the key players and comprehensively analyze their growth strategies.



### **Contents**

# 2018-2023 GLOBAL LEGAL SERVICES MARKET REPORT (STATUS AND OUTLOOK)

#### 1 SCOPE OF THE REPORT

- 1.1 Market Introduction
- 1.2 Research Objectives
- 1.3 Years Considered
- 1.4 Market Research Methodology
- 1.5 Economic Indicators
- 1.6 Currency Considered

#### **2 EXECUTIVE SUMMARY**

- 2.1 World Market Overview
  - 2.1.1 Global Legal Services Market Size 2013-2023
  - 2.1.2 Legal Services Market Size CAGR by Region
- 2.2 Legal Services Segment by Type
  - 2.2.1 B2B Legal Services
  - 2.2.2 B2C Legal Services
- 2.3 Legal Services Market Size by Type
  - 2.3.1 Global Legal Services Market Size Market Share by Type (2013-2018)
  - 2.3.2 Global Legal Services Market Size Growth Rate by Type (2013-2018)
- 2.4 Legal Services Segment by Application
  - 2.4.1 Finance
  - 2.4.2 Manufacturing
  - 2.4.3 Energy & Utilities
  - 2.4.4 IT and Others
- 2.5 Legal Services Market Size by Application
  - 2.5.1 Global Legal Services Market Size Market Share by Application (2013-2018)
  - 2.5.2 Global Legal Services Market Size Growth Rate by Application (2013-2018)

#### **3 GLOBAL LEGAL SERVICES BY PLAYERS**

- 3.1 Global Legal Services Market Size Market Share by Players
  - 3.1.1 Global Legal Services Market Size by Players (2016-2018)
  - 3.1.2 Global Legal Services Market Size Market Share by Players (2016-2018)



- 3.2 Global Legal Services Key Players Head office and Products Offered
- 3.3 Market Concentration Rate Analysis
  - 3.3.1 Competition Landscape Analysis
  - 3.3.2 Concentration Ratio (CR3, CR5 and CR10) (2016-2018)
- 3.4 New Products and Potential Entrants
- 3.5 Mergers & Acquisitions, Expansion

#### **4 LEGAL SERVICES BY REGIONS**

- 4.1 Legal Services Market Size by Regions
- 4.2 Americas Legal Services Market Size Growth
- 4.3 APAC Legal Services Market Size Growth
- 4.4 Europe Legal Services Market Size Growth
- 4.5 Middle East & Africa Legal Services Market Size Growth

#### **5 AMERICAS**

- 5.1 Americas Legal Services Market Size by Countries
- 5.2 Americas Legal Services Market Size by Type
- 5.3 Americas Legal Services Market Size by Application
- 5.4 United States
- 5.5 Canada
- 5.6 Mexico
- 5.7 Key Economic Indicators of Few Americas Countries

#### 6 APAC

- 6.1 APAC Legal Services Market Size by Countries
- 6.2 APAC Legal Services Market Size by Type
- 6.3 APAC Legal Services Market Size by Application
- 6.4 China
- 6.5 Japan
- 6.6 Korea
- 6.7 Southeast Asia
- 6.8 India
- 6.9 Australia
- 6.10 Key Economic Indicators of Few APAC Countries

#### **7 EUROPE**



- 7.1 Europe Legal Services by Countries
- 7.2 Europe Legal Services Market Size by Type
- 7.3 Europe Legal Services Market Size by Application
- 7.4 Germany
- 7.5 France
- 7.6 UK
- 7.7 Italy
- 7.8 Russia
- 7.9 Spain
- 7.10 Key Economic Indicators of Few Europe Countries

#### **8 MIDDLE EAST & AFRICA**

- 8.1 Middle East & Africa Legal Services by Countries
- 8.2 Middle East & Africa Legal Services Market Size by Type
- 8.3 Middle East & Africa Legal Services Market Size by Application
- 8.4 Egypt
- 8.5 South Africa
- 8.6 Israel
- 8.7 Turkey
- 8.8 GCC Countries

#### 9 MARKET DRIVERS, CHALLENGES AND TRENDS

- 9.1 Market Drivers and Impact
  - 9.1.1 Growing Demand from Key Regions
  - 9.1.2 Growing Demand from Key Applications and Potential Industries
- 9.2 Market Challenges and Impact
- 9.3 Market Trends

#### 10 GLOBAL LEGAL SERVICES MARKET FORECAST

- 10.1 Global Legal Services Market Size Forecast (2018-2023)
- 10.2 Global Legal Services Forecast by Regions
  - 10.2.1 Global Legal Services Forecast by Regions (2018-2023)
  - 10.2.2 Americas Market Forecast
  - 10.2.3 APAC Market Forecast
  - 10.2.4 Europe Market Forecast



- 10.2.5 Middle East & Africa Market Forecast
- 10.3 Americas Forecast by Countries
  - 10.3.1 United States Market Forecast
  - 10.3.2 Canada Market Forecast
  - 10.3.3 Mexico Market Forecast
- 10.3.4 Brazil Market Forecast
- 10.4 APAC Forecast by Countries
  - 10.4.1 China Market Forecast
  - 10.4.2 Japan Market Forecast
  - 10.4.3 Korea Market Forecast
  - 10.4.4 Southeast Asia Market Forecast
  - 10.4.5 India Market Forecast
- 10.4.6 Australia Market Forecast
- 10.5 Europe Forecast by Countries
- 10.5.1 Germany Market Forecast
- 10.5.2 France Market Forecast
- 10.5.3 UK Market Forecast
- 10.5.4 Italy Market Forecast
- 10.5.5 Russia Market Forecast
- 10.5.6 Spain Market Forecast
- 10.6 Middle East & Africa Forecast by Countries
  - 10.6.1 Egypt Market Forecast
  - 10.6.2 South Africa Market Forecast
  - 10.6.3 Israel Market Forecast
  - 10.6.4 Turkey Market Forecast
  - 10.6.5 GCC Countries Market Forecast
- 10.7 Global Legal Services Forecast by Type
- 10.8 Global Legal Services Forecast by Application

#### 11 KEY PLAYERS ANALYSIS

- 11.1 Deloitte
  - 11.1.1 Company Details
  - 11.1.2 Legal Services Product Offered
  - 11.1.3 Deloitte Legal Services Revenue, Gross Margin and Market Share (2016-2018)
  - 11.1.4 Main Business Overview
  - 11.1.5 Deloitte News
- 11.2 Latham & Watkins
- 11.2.1 Company Details



- 11.2.2 Legal Services Product Offered
- 11.2.3 Latham & Watkins Legal Services Revenue, Gross Margin and Market Share (2016-2018)
  - 11.2.4 Main Business Overview
  - 11.2.5 Latham & Watkins News
- 11.3 Baker & McKenzie
  - 11.3.1 Company Details
  - 11.3.2 Legal Services Product Offered
- 11.3.3 Baker & McKenzie Legal Services Revenue, Gross Margin and Market Share (2016-2018)
  - 11.3.4 Main Business Overview
  - 11.3.5 Baker & McKenzie News
- 11.4 DLA Piper
  - 11.4.1 Company Details
  - 11.4.2 Legal Services Product Offered
- 11.4.3 DLA Piper Legal Services Revenue, Gross Margin and Market Share (2016-2018)
  - 11.4.4 Main Business Overview
  - 11.4.5 DLA Piper News
- 11.5 Skadden
  - 11.5.1 Company Details
  - 11.5.2 Legal Services Product Offered
- 11.5.3 Skadden Legal Services Revenue, Gross Margin and Market Share (2016-2018)
  - 11.5.4 Main Business Overview
  - 11.5.5 Skadden News
- 11.6 Arps
  - 11.6.1 Company Details
  - 11.6.2 Legal Services Product Offered
  - 11.6.3 Arps Legal Services Revenue, Gross Margin and Market Share (2016-2018)
  - 11.6.4 Main Business Overview
  - 11.6.5 Arps News
- 11.7 Slate
  - 11.7.1 Company Details
  - 11.7.2 Legal Services Product Offered
- 11.7.3 Slate Legal Services Revenue, Gross Margin and Market Share (2016-2018)
- 11.7.4 Main Business Overview
- 11.7.5 Slate News
- 11.8 Meagher & Flom



- 11.8.1 Company Details
- 11.8.2 Legal Services Product Offered
- 11.8.3 Meagher & Flom Legal Services Revenue, Gross Margin and Market Share (2016-2018)
  - 11.8.4 Main Business Overview
  - 11.8.5 Meagher & Flom News
- 11.9 Kirkland & Ellis
  - 11.9.1 Company Details
  - 11.9.2 Legal Services Product Offered
- 11.9.3 Kirkland & Ellis Legal Services Revenue, Gross Margin and Market Share (2016-2018)
  - 11.9.4 Main Business Overview
  - 11.9.5 Kirkland & Ellis News
- 11.10 Allen & Overy
  - 11.10.1 Company Details
  - 11.10.2 Legal Services Product Offered
- 11.10.3 Allen & Overy Legal Services Revenue, Gross Margin and Market Share (2016-2018)
  - 11.10.4 Main Business Overview
  - 11.10.5 Allen & Overy News
- 11.11 Jones Day
- 11.12 Sidley Austin
- 11.13 Morgan
- 11.14 Lewis & Bockius

#### 12 RESEARCH FINDINGS AND CONCLUSION



# **List Of Tables**

#### LIST OF TABLES AND FIGURES

Table Product Specifications of Legal Services

Figure Legal Services Report Years Considered

Figure Market Research Methodology

Figure Global Legal Services Market Size Growth Rate 2013-2023 (\$ Millions)

Table Legal Services Market Size CAGR by Region 2013-2023 (\$ Millions)

Table Major Players of B2B Legal Services

Table Major Players of B2C Legal Services

Table Market Size by Type (2013-2018) (\$ Millions)

Table Global Legal Services Market Size Market Share by Type (2013-2018)

Figure Global Legal Services Market Size Market Share by Type (2013-2018)

Figure Global B2B Legal Services Market Size Growth Rate

Figure Global B2C Legal Services Market Size Growth Rate

Figure Legal Services Consumed in Finance

Figure Global Legal Services Market: Finance (2013-2018) (\$ Millions)

Figure Global Finance YoY Growth (\$ Millions)

Figure Legal Services Consumed in Manufacturing

Figure Global Legal Services Market: Manufacturing (2013-2018) (\$ Millions)

Figure Global Manufacturing YoY Growth (\$ Millions)

Figure Legal Services Consumed in Energy & Utilities

Figure Global Legal Services Market: Energy & Utilities (2013-2018) (\$ Millions)

Figure Global Energy & Utilities YoY Growth (\$ Millions)

Figure Legal Services Consumed in IT and Others

Figure Global Legal Services Market: IT and Others (2013-2018) (\$ Millions)

Figure Global IT and Others YoY Growth (\$ Millions)

Table Global Legal Services Market Size by Application (2013-2018) (\$ Millions)

Table Global Legal Services Market Size Market Share by Application (2013-2018)

Figure Global Legal Services Market Size Market Share by Application (2013-2018)

Figure Global Legal Services Market Size in Finance Growth Rate

Figure Global Legal Services Market Size in Manufacturing Growth Rate

Figure Global Legal Services Market Size in Energy & Utilities Growth Rate

Figure Global Legal Services Market Size in IT and Others Growth Rate

Table Global Legal Services Revenue by Players (2016-2018) (\$ Millions)

Table Global Legal Services Revenue Market Share by Players (2016-2018)

Figure Global Legal Services Revenue Market Share by Players in 2017

Table Global Legal Services Key Players Head office and Products Offered



Table Legal Services Concentration Ratio (CR3, CR5 and CR10) (2016-2018) Table Global Legal Services Market Size by Regions 2013-2018 (\$ Millions) Table Global Legal Services Market Size Market Share by Regions 2013-2018 Figure Global Legal Services Market Size Market Share by Regions 2013-2018 Figure Americas Legal Services Market Size 2013-2018 (\$ Millions) Figure APAC Legal Services Market Size 2013-2018 (\$ Millions) Figure Europe Legal Services Market Size 2013-2018 (\$ Millions) Figure Middle East & Africa Legal Services Market Size 2013-2018 (\$ Millions) Table Americas Legal Services Market Size by Countries (2013-2018) (\$ Millions) Table Americas Legal Services Market Size Market Share by Countries (2013-2018) Figure Americas Legal Services Market Size Market Share by Countries in 2017 Table Americas Legal Services Market Size by Type (2013-2018) (\$ Millions) Table Americas Legal Services Market Size Market Share by Type (2013-2018) Figure Americas Legal Services Market Size Market Share by Type in 2017 Table Americas Legal Services Market Size by Application (2013-2018) (\$ Millions) Table Americas Legal Services Market Size Market Share by Application (2013-2018) Figure Americas Legal Services Market Size Market Share by Application in 2017 Figure United States Legal Services Market Size Growth 2013-2018 (\$ Millions) Figure Canada Legal Services Market Size Growth 2013-2018 (\$ Millions) Figure Mexico Legal Services Market Size Growth 2013-2018 (\$ Millions) Table APAC Legal Services Market Size by Countries (2013-2018) (\$ Millions) Table APAC Legal Services Market Size Market Share by Countries (2013-2018) Figure APAC Legal Services Market Size Market Share by Countries in 2017 Table APAC Legal Services Market Size by Type (2013-2018) (\$ Millions) Table APAC Legal Services Market Size Market Share by Type (2013-2018) Figure APAC Legal Services Market Size Market Share by Type in 2017 Table APAC Legal Services Market Size by Application (2013-2018) (\$ Millions) Table APAC Legal Services Market Size Market Share by Application (2013-2018) Figure APAC Legal Services Market Size Market Share by Application in 2017 Figure China Legal Services Market Size Growth 2013-2018 (\$ Millions) Figure Japan Legal Services Market Size Growth 2013-2018 (\$ Millions) Figure Korea Legal Services Market Size Growth 2013-2018 (\$ Millions) Figure Southeast Asia Legal Services Market Size Growth 2013-2018 (\$ Millions) Figure India Legal Services Market Size Growth 2013-2018 (\$ Millions) Figure Australia Legal Services Market Size Growth 2013-2018 (\$ Millions) Table Europe Legal Services Market Size by Countries (2013-2018) (\$ Millions) Table Europe Legal Services Market Size Market Share by Countries (2013-2018) Figure Europe Legal Services Market Size Market Share by Countries in 2017 Table Europe Legal Services Market Size by Type (2013-2018) (\$ Millions)



Table Europe Legal Services Market Size Market Share by Type (2013-2018)

Figure Europe Legal Services Market Size Market Share by Type in 2017

Table Europe Legal Services Market Size by Application (2013-2018) (\$ Millions)

Table Europe Legal Services Market Size Market Share by Application (2013-2018)

Figure Europe Legal Services Market Size Market Share by Application in 2017

Figure Germany Legal Services Market Size Growth 2013-2018 (\$ Millions)

Figure France Legal Services Market Size Growth 2013-2018 (\$ Millions)

Figure UK Legal Services Market Size Growth 2013-2018 (\$ Millions)

Figure Italy Legal Services Market Size Growth 2013-2018 (\$ Millions)

Figure Russia Legal Services Market Size Growth 2013-2018 (\$ Millions)

Figure Spain Legal Services Market Size Growth 2013-2018 (\$ Millions)

Table Middle East & Africa Legal Services Market Size by Countries (2013-2018) (\$ Millions)

Table Middle East & Africa Legal Services Market Size Market Share by Countries (2013-2018)

Figure Middle East & Africa Legal Services Market Size Market Share by Countries in 2017

Table Middle East & Africa Legal Services Market Size by Type (2013-2018) (\$ Millions) Table Middle East & Africa Legal Services Market Size Market Share by Type (2013-2018)

Figure Middle East & Africa Legal Services Market Size Market Share by Type in 2017 Table Middle East & Africa Legal Services Market Size by Application (2013-2018) (\$ Millions)

Table Middle East & Africa Legal Services Market Size Market Share by Application (2013-2018)

Figure Middle East & Africa Legal Services Market Size Market Share by Application in 2017

Figure Egypt Legal Services Market Size Growth 2013-2018 (\$ Millions)

Figure South Africa Legal Services Market Size Growth 2013-2018 (\$ Millions)

Figure Israel Legal Services Market Size Growth 2013-2018 (\$ Millions)

Figure Turkey Legal Services Market Size Growth 2013-2018 (\$ Millions)

Figure GCC Countries Legal Services Market Size Growth 2013-2018 (\$ Millions)

Figure Global Legal Services arket Size Forecast (2018-2023) (\$ Millions)

Table Global Legal Services Market Size Forecast by Regions (2018-2023) (\$ Millions)

Table Global Legal Services Market Size Market Share Forecast by Regions

Figure Americas Legal Services Market Size 2018-2023 (\$ Millions)

Figure APAC Legal Services Market Size 2018-2023 (\$ Millions)

Figure Europe Legal Services Market Size 2018-2023 (\$ Millions)

Figure Middle East & Africa Legal Services Market Size 2018-2023 (\$ Millions)



Figure United States Legal Services Market Size 2018-2023 (\$ Millions)

Figure Canada Legal Services Market Size 2018-2023 (\$ Millions)

Figure Mexico Legal Services Market Size 2018-2023 (\$ Millions)

Figure Brazil Legal Services Market Size 2018-2023 (\$ Millions)

Figure China Legal Services Market Size 2018-2023 (\$ Millions)

Figure Japan Legal Services Market Size 2018-2023 (\$ Millions)

Figure Korea Legal Services Market Size 2018-2023 (\$ Millions)

Figure Southeast Asia Legal Services Market Size 2018-2023 (\$ Millions)

Figure India Legal Services Market Size 2018-2023 (\$ Millions)

Figure Australia Legal Services Market Size 2018-2023 (\$ Millions)

Figure Germany Legal Services Market Size 2018-2023 (\$ Millions)

Figure France Legal Services Market Size 2018-2023 (\$ Millions)

Figure UK Legal Services Market Size 2018-2023 (\$ Millions)

Figure Italy Legal Services Market Size 2018-2023 (\$ Millions)

Figure Russia Legal Services Market Size 2018-2023 (\$ Millions)

Figure Spain Legal Services Market Size 2018-2023 (\$ Millions)

Figure Egypt Legal Services Market Size 2018-2023 (\$ Millions)

Figure South Africa Legal Services Market Size 2018-2023 (\$ Millions)

Figure Israel Legal Services Market Size 2018-2023 (\$ Millions)

Figure Turkey Legal Services Market Size 2018-2023 (\$ Millions)

Figure GCC Countries Legal Services Market Size 2018-2023 (\$ Millions)

Table Global Legal Services Market Size Forecast by Type (2018-2023) (\$ Millions)

Table Global Legal Services Market Size Market Share Forecast by Type (2018-2023)

Table Global Legal Services Market Size Forecast by Application (2018-2023) (\$ Millions)

Table Global Legal Services Market Size Market Share Forecast by Application (2018-2023)

Table Deloitte Basic Information, Head Office, Major Market Areas and Its Competitors

Table Deloitte Legal Services Revenue and Gross Margin (2016-2018)

Figure Deloitte Legal Services Market Share (2016-2018)

Table Latham & Watkins Basic Information, Head Office, Major Market Areas and Its Competitors

Table Latham & Watkins Legal Services Revenue and Gross Margin (2016-2018)

Figure Latham & Watkins Legal Services Market Share (2016-2018)

Table Baker & McKenzie Basic Information, Head Office, Major Market Areas and Its Competitors

Table Baker & McKenzie Legal Services Revenue and Gross Margin (2016-2018)

Figure Baker & McKenzie Legal Services Market Share (2016-2018)

Table DLA Piper Basic Information, Head Office, Major Market Areas and Its



## Competitors

Table DLA Piper Legal Services Revenue and Gross Margin (2016-2018)

Figure DLA Piper Legal Services Market Share (2016-2018)

Table Skadden Basic Information, Head Office, Major Market Areas and Its Competitors

Table Skadden Legal Services Revenue and Gross Margin (2016-2018)

Figure Skadden Legal Services Market Share (2016-2018)

Table Arps Basic Information, Head Office, Major Market Areas and Its Competitors

Table Arps Legal Services Revenue and Gross Margin (2016-2018)

Figure Arps Legal Services Market Share (2016-2018)

Table Slate Basic Information, Head Office, Major Market Areas and Its Competitors

Table Slate Legal Services Revenue and Gross Margin (2016-2018)

Figure Slate Legal Services Market Share (2016-2018)

Table Meagher & Flom Basic Information, Head Office, Major Market Areas and Its Competitors

Table Meagher & Flom Legal Services Revenue and Gross Margin (2016-2018)

Figure Meagher & Flom Legal Services Market Share (2016-2018)

Table Kirkland & Ellis Basic Information, Head Office, Major Market Areas and Its Competitors

Table Kirkland & Ellis Legal Services Revenue and Gross Margin (2016-2018)

Figure Kirkland & Ellis Legal Services Market Share (2016-2018)

Table Allen & Overy Basic Information, Head Office, Major Market Areas and Its Competitors

Table Allen & Overy Legal Services Revenue and Gross Margin (2016-2018)

Figure Allen & Overy Legal Services Market Share (2016-2018)

Table Jones Day Basic Information, Head Office, Major Market Areas and Its Competitors

Table Sidley Austin Basic Information, Head Office, Major Market Areas and Its Competitors

Table Morgan Basic Information, Head Office, Major Market Areas and Its Competitors Table Lewis & Bockius Basic Information, Head Office, Major Market Areas and Its Competitors



#### I would like to order

Product name: 2018-2023 Global Legal Services Market Report (Status and Outlook)

Product link: https://marketpublishers.com/r/2A07173D693EN.html

Price: US\$ 4,660.00 (Single User License / Electronic Delivery)

If you want to order Corporate License or Hard Copy, please, contact our Customer

Service:

info@marketpublishers.com

# **Payment**

First name: Last name:

To pay by Credit Card (Visa, MasterCard, American Express, PayPal), please, click button on product page <a href="https://marketpublishers.com/r/2A07173D693EN.html">https://marketpublishers.com/r/2A07173D693EN.html</a>

To pay by Wire Transfer, please, fill in your contact details in the form below:

Email:	
Company:	
Address:	
City:	
Zip code:	
Country:	
Tel:	
Fax:	
Your message:	
	**All fields are required
	Custumer signature

Please, note that by ordering from marketpublishers.com you are agreeing to our Terms & Conditions at <a href="https://marketpublishers.com/docs/terms.html">https://marketpublishers.com/docs/terms.html</a>

To place an order via fax simply print this form, fill in the information below and fax the completed form to +44 20 7900 3970