

2018-2023 Global Laboratory Equipment Services Market Report (Status and Outlook)

https://marketpublishers.com/r/25C1B933534EN.html

Date: October 2018

Pages: 137

Price: US\$ 4,660.00 (Single User License)

ID: 25C1B933534EN

Abstracts

The report requires updating with new data and is sent in 48 hours after order is placed.

In this report, LP Information studies the present scenario (with the base year being 2017) and the growth prospects of global Laboratory Equipment Services market for 2018-2023.

Laboratory Equipment Services basically covers all activities that are needed for safely functioning of the laboratory equipment including installation and training, repair and maintenance, calibration, validation and others.

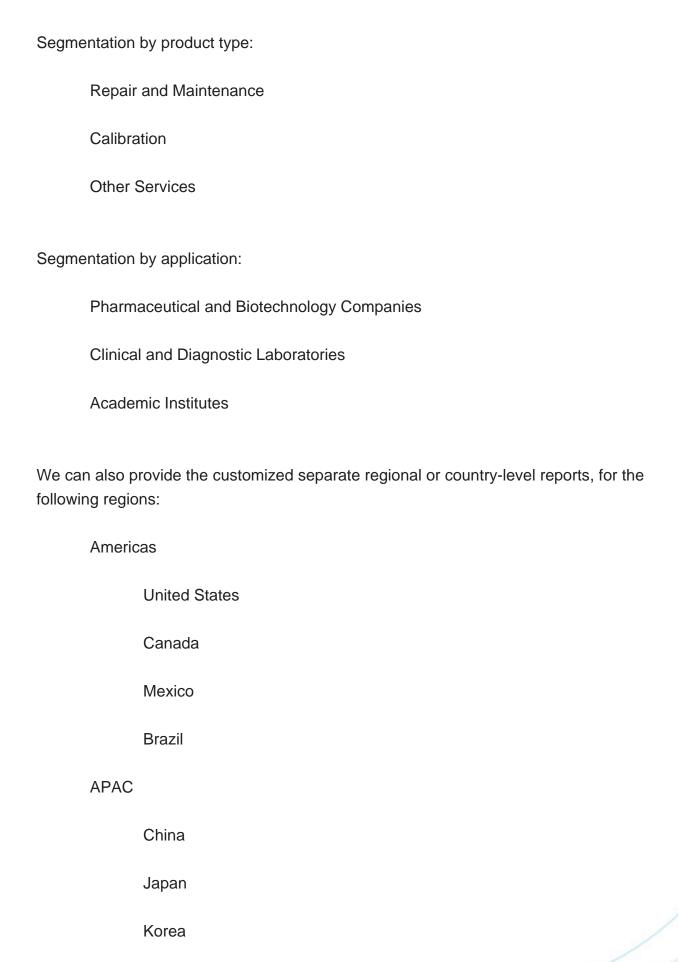
In installation and training, Service engineers will ensure the proper installation and requirements compliance of instruments. Professional training is comprehensively provided to aid customers in product usage and routine maintenance. Validation programs could increase product performance and reducing unexpected repairs. This includes rigorous testing and verification to ensure functionality according to factory standards. Service documentations include detailed checklists and records, for tracking of works completion and other pertinent technical information.

Over the next five years, LPI(LP Information) projects that Laboratory Equipment Services will register a xx% CAGR in terms of revenue, reach US\$ xx million by 2023, from US\$ xx million in 2017.

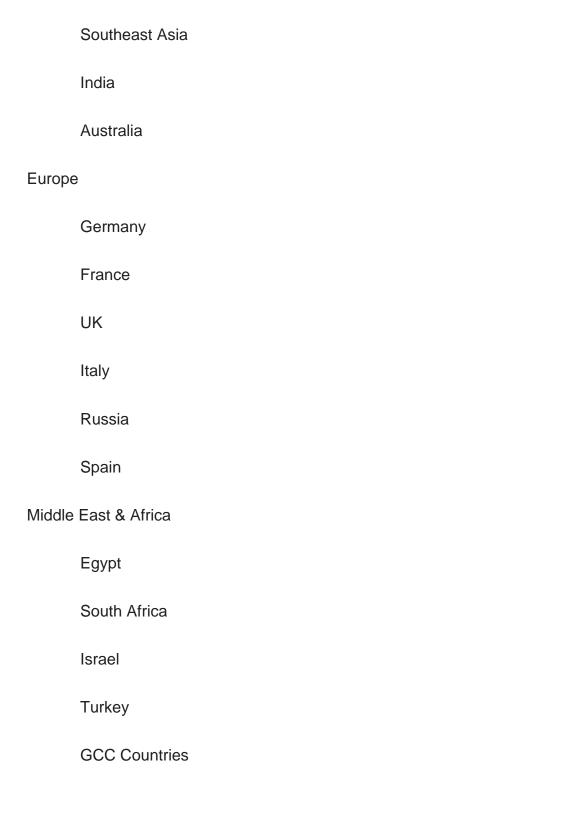
This report presents a comprehensive overview, market shares and growth opportunities of Laboratory Equipment Services market by product type, application, key companies and key regions.

To calculate the market size, LP Information considers value generated from the sales of the following segments:





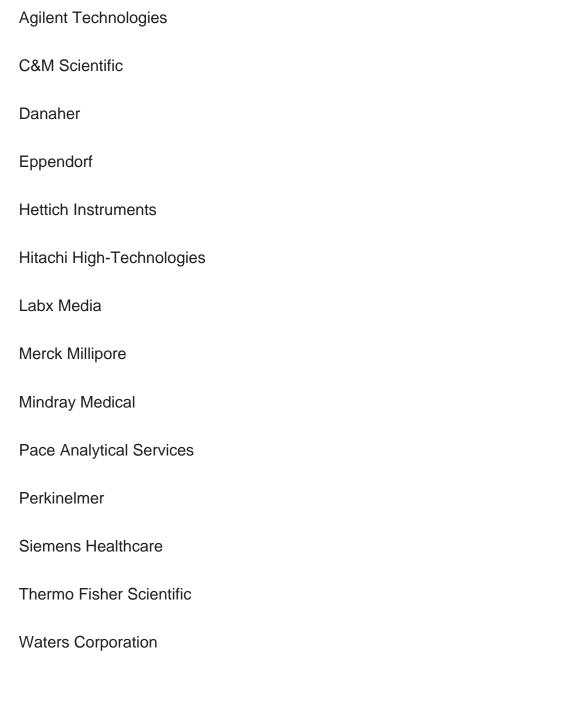




The report also presents the market competition landscape and a corresponding detailed analysis of the major players in the market. The key players covered in this report:

Abbott Laboratories





In addition, this report discusses the key drivers influencing market growth, opportunities, the challenges and the risks faced by key players and the market as a whole. It also analyzes key emerging trends and their impact on present and future development.

RESEARCH OBJECTIVES

To study and analyze the global Laboratory Equipment Services market size by key regions/countries, product type and application, history data from 2013 to



2017, and forecast to 2023.

To understand the structure of Laboratory Equipment Services market by identifying its various subsegments.

Focuses on the key global Laboratory Equipment Services players, to define, describe and analyze the value, market share, market competition landscape, SWOT analysis and development plans in next few years.

To analyze the Laboratory Equipment Services with respect to individual growth trends, future prospects, and their contribution to the total market.

To share detailed information about the key factors influencing the growth of the market (growth potential, opportunities, drivers, industry-specific challenges and risks).

To project the size of Laboratory Equipment Services submarkets, with respect to key regions (along with their respective key countries).

To analyze competitive developments such as expansions, agreements, new product launches and acquisitions in the market.

To strategically profile the key players and comprehensively analyze their growth strategies.



Contents

2018-2023 GLOBAL LABORATORY EQUIPMENT SERVICES MARKET REPORT (STATUS AND OUTLOOK)

1 SCOPE OF THE REPORT

- 1.1 Market Introduction
- 1.2 Research Objectives
- 1.3 Years Considered
- 1.4 Market Research Methodology
- 1.5 Economic Indicators
- 1.6 Currency Considered

2 EXECUTIVE SUMMARY

- 2.1 World Market Overview
 - 2.1.1 Global Laboratory Equipment Services Market Size 2013-2023
 - 2.1.2 Laboratory Equipment Services Market Size CAGR by Region
- 2.2 Laboratory Equipment Services Segment by Type
 - 2.2.1 Repair and Maintenance
 - 2.2.2 Calibration
 - 2.2.3 Validation
 - 2.2.4 Other Services
- 2.3 Laboratory Equipment Services Market Size by Type
- 2.3.1 Global Laboratory Equipment Services Market Size Market Share by Type (2013-2018)
- 2.3.2 Global Laboratory Equipment Services Market Size Growth Rate by Type (2013-2018)
- 2.4 Laboratory Equipment Services Segment by Application
 - 2.4.1 Pharmaceutical and Biotechnology Companies
 - 2.4.2 Clinical and Diagnostic Laboratories
 - 2.4.3 Academic Institutes
- 2.5 Laboratory Equipment Services Market Size by Application
- 2.5.1 Global Laboratory Equipment Services Market Size Market Share by Application (2013-2018)
- 2.5.2 Global Laboratory Equipment Services Market Size Growth Rate by Application (2013-2018)



3 GLOBAL LABORATORY EQUIPMENT SERVICES BY PLAYERS

- 3.1 Global Laboratory Equipment Services Market Size Market Share by Players
 - 3.1.1 Global Laboratory Equipment Services Market Size by Players (2016-2018)
- 3.1.2 Global Laboratory Equipment Services Market Size Market Share by Players (2016-2018)
- 3.2 Global Laboratory Equipment Services Key Players Head office and Products Offered
- 3.3 Market Concentration Rate Analysis
 - 3.3.1 Competition Landscape Analysis
 - 3.3.2 Concentration Ratio (CR3, CR5 and CR10) (2016-2018)
- 3.4 New Products and Potential Entrants
- 3.5 Mergers & Acquisitions, Expansion

4 LABORATORY EQUIPMENT SERVICES BY REGIONS

- 4.1 Laboratory Equipment Services Market Size by Regions
- 4.2 Americas Laboratory Equipment Services Market Size Growth
- 4.3 APAC Laboratory Equipment Services Market Size Growth
- 4.4 Europe Laboratory Equipment Services Market Size Growth
- 4.5 Middle East & Africa Laboratory Equipment Services Market Size Growth

5 AMERICAS

- 5.1 Americas Laboratory Equipment Services Market Size by Countries
- 5.2 Americas Laboratory Equipment Services Market Size by Type
- 5.3 Americas Laboratory Equipment Services Market Size by Application
- 5.4 United States
- 5.5 Canada
- 5.6 Mexico
- 5.7 Key Economic Indicators of Few Americas Countries

6 APAC

- 6.1 APAC Laboratory Equipment Services Market Size by Countries
- 6.2 APAC Laboratory Equipment Services Market Size by Type
- 6.3 APAC Laboratory Equipment Services Market Size by Application
- 6.4 China
- 6.5 Japan



- 6.6 Korea
- 6.7 Southeast Asia
- 6.8 India
- 6.9 Australia
- 6.10 Key Economic Indicators of Few APAC Countries

7 EUROPE

- 7.1 Europe Laboratory Equipment Services by Countries
- 7.2 Europe Laboratory Equipment Services Market Size by Type
- 7.3 Europe Laboratory Equipment Services Market Size by Application
- 7.4 Germany
- 7.5 France
- 7.6 UK
- 7.7 Italy
- 7.8 Russia
- 7.9 Spain
- 7.10 Key Economic Indicators of Few Europe Countries

8 MIDDLE EAST & AFRICA

- 8.1 Middle East & Africa Laboratory Equipment Services by Countries
- 8.2 Middle East & Africa Laboratory Equipment Services Market Size by Type
- 8.3 Middle East & Africa Laboratory Equipment Services Market Size by Application
- 8.4 Egypt
- 8.5 South Africa
- 8.6 Israel
- 8.7 Turkey
- 8.8 GCC Countries

9 MARKET DRIVERS, CHALLENGES AND TRENDS

- 9.1 Market Drivers and Impact
 - 9.1.1 Growing Demand from Key Regions
 - 9.1.2 Growing Demand from Key Applications and Potential Industries
- 9.2 Market Challenges and Impact
- 9.3 Market Trends

10 GLOBAL LABORATORY EQUIPMENT SERVICES MARKET FORECAST



- 10.1 Global Laboratory Equipment Services Market Size Forecast (2018-2023)
- 10.2 Global Laboratory Equipment Services Forecast by Regions
 - 10.2.1 Global Laboratory Equipment Services Forecast by Regions (2018-2023)
 - 10.2.2 Americas Market Forecast
 - 10.2.3 APAC Market Forecast
 - 10.2.4 Europe Market Forecast
- 10.2.5 Middle East & Africa Market Forecast
- 10.3 Americas Forecast by Countries
 - 10.3.1 United States Market Forecast
 - 10.3.2 Canada Market Forecast
 - 10.3.3 Mexico Market Forecast
- 10.3.4 Brazil Market Forecast
- 10.4 APAC Forecast by Countries
 - 10.4.1 China Market Forecast
 - 10.4.2 Japan Market Forecast
 - 10.4.3 Korea Market Forecast
 - 10.4.4 Southeast Asia Market Forecast
 - 10.4.5 India Market Forecast
 - 10.4.6 Australia Market Forecast
- 10.5 Europe Forecast by Countries
- 10.5.1 Germany Market Forecast
- 10.5.2 France Market Forecast
- 10.5.3 UK Market Forecast
- 10.5.4 Italy Market Forecast
- 10.5.5 Russia Market Forecast
- 10.5.6 Spain Market Forecast
- 10.6 Middle East & Africa Forecast by Countries
 - 10.6.1 Egypt Market Forecast
 - 10.6.2 South Africa Market Forecast
 - 10.6.3 Israel Market Forecast
 - 10.6.4 Turkey Market Forecast
 - 10.6.5 GCC Countries Market Forecast
- 10.7 Global Laboratory Equipment Services Forecast by Type
- 10.8 Global Laboratory Equipment Services Forecast by Application

11 KEY PLAYERS ANALYSIS

11.1 Abbott Laboratories



- 11.1.1 Company Details
- 11.1.2 Laboratory Equipment Services Product Offered
- 11.1.3 Abbott Laboratories Laboratory Equipment Services Revenue, Gross Margin and Market Share (2016-2018)
 - 11.1.4 Main Business Overview
 - 11.1.5 Abbott Laboratories News
- 11.2 Agilent Technologies
 - 11.2.1 Company Details
 - 11.2.2 Laboratory Equipment Services Product Offered
- 11.2.3 Agilent Technologies Laboratory Equipment Services Revenue, Gross Margin and Market Share (2016-2018)
 - 11.2.4 Main Business Overview
 - 11.2.5 Agilent Technologies News
- 11.3 C&M Scientific
 - 11.3.1 Company Details
 - 11.3.2 Laboratory Equipment Services Product Offered
- 11.3.3 C&M Scientific Laboratory Equipment Services Revenue, Gross Margin and Market Share (2016-2018)
 - 11.3.4 Main Business Overview
 - 11.3.5 C&M Scientific News
- 11.4 Danaher
 - 11.4.1 Company Details
 - 11.4.2 Laboratory Equipment Services Product Offered
- 11.4.3 Danaher Laboratory Equipment Services Revenue, Gross Margin and Market Share (2016-2018)
 - 11.4.4 Main Business Overview
 - 11.4.5 Danaher News
- 11.5 Eppendorf
 - 11.5.1 Company Details
 - 11.5.2 Laboratory Equipment Services Product Offered
- 11.5.3 Eppendorf Laboratory Equipment Services Revenue, Gross Margin and Market Share (2016-2018)
 - 11.5.4 Main Business Overview
 - 11.5.5 Eppendorf News
- 11.6 Hettich Instruments
 - 11.6.1 Company Details
 - 11.6.2 Laboratory Equipment Services Product Offered
- 11.6.3 Hettich Instruments Laboratory Equipment Services Revenue, Gross Margin and Market Share (2016-2018)



- 11.6.4 Main Business Overview
- 11.6.5 Hettich Instruments News
- 11.7 Hitachi High-Technologies
 - 11.7.1 Company Details
 - 11.7.2 Laboratory Equipment Services Product Offered
- 11.7.3 Hitachi High-Technologies Laboratory Equipment Services Revenue, Gross

Margin and Market Share (2016-2018)

- 11.7.4 Main Business Overview
- 11.7.5 Hitachi High-Technologies News
- 11.8 Labx Media
 - 11.8.1 Company Details
 - 11.8.2 Laboratory Equipment Services Product Offered
- 11.8.3 Labx Media Laboratory Equipment Services Revenue, Gross Margin and

Market Share (2016-2018)

- 11.8.4 Main Business Overview
- 11.8.5 Labx Media News
- 11.9 Merck Millipore
 - 11.9.1 Company Details
 - 11.9.2 Laboratory Equipment Services Product Offered
- 11.9.3 Merck Millipore Laboratory Equipment Services Revenue, Gross Margin and Market Share (2016-2018)
 - 11.9.4 Main Business Overview
 - 11.9.5 Merck Millipore News
- 11.10 Mindray Medical
 - 11.10.1 Company Details
 - 11.10.2 Laboratory Equipment Services Product Offered
- 11.10.3 Mindray Medical Laboratory Equipment Services Revenue, Gross Margin and Market Share (2016-2018)
 - 11.10.4 Main Business Overview
 - 11.10.5 Mindray Medical News
- 11.11 Pace Analytical Services
- 11.12 Perkinelmer
- 11.13 Siemens Healthcare
- 11.14 Thermo Fisher Scientific
- 11.15 Waters Corporation

12 RESEARCH FINDINGS AND CONCLUSION



List Of Tables

LIST OF TABLES AND FIGURES

Table Product Specifications of Laboratory Equipment Services

Figure Laboratory Equipment Services Report Years Considered

Figure Market Research Methodology

Figure Global Laboratory Equipment Services Market Size Growth Rate 2013-2023 (\$ Millions)

Table Laboratory Equipment Services Market Size CAGR by Region 2013-2023 (\$ Millions)

Table Major Players of Repair and Maintenance

Table Major Players of Calibration

Table Major Players of Validation

Table Major Players of Other Services

Table Market Size by Type (2013-2018) (\$ Millions)

Table Global Laboratory Equipment Services Market Size Market Share by Type (2013-2018)

Figure Global Laboratory Equipment Services Market Size Market Share by Type (2013-2018)

Figure Global Repair and Maintenance Market Size Growth Rate

Figure Global Calibration Market Size Growth Rate

Figure Global Validation Market Size Growth Rate

Figure Global Other Services Market Size Growth Rate

Figure Laboratory Equipment Services Consumed in Pharmaceutical and Biotechnology Companies

Figure Global Laboratory Equipment Services Market: Pharmaceutical and

Biotechnology Companies (2013-2018) (\$ Millions)

Figure Global Pharmaceutical and Biotechnology Companies YoY Growth (\$ Millions)

Figure Laboratory Equipment Services Consumed in Clinical and Diagnostic Laboratories

Figure Global Laboratory Equipment Services Market: Clinical and Diagnostic Laboratories (2013-2018) (\$ Millions)

Figure Global Clinical and Diagnostic Laboratories YoY Growth (\$ Millions)

Figure Laboratory Equipment Services Consumed in Academic Institutes

Figure Global Laboratory Equipment Services Market: Academic Institutes (2013-2018) (\$ Millions)

Figure Global Academic Institutes YoY Growth (\$ Millions)

Table Global Laboratory Equipment Services Market Size by Application (2013-2018) (\$



Millions)

Table Global Laboratory Equipment Services Market Size Market Share by Application (2013-2018)

Figure Global Laboratory Equipment Services Market Size Market Share by Application (2013-2018)

Figure Global Laboratory Equipment Services Market Size in Pharmaceutical and Biotechnology Companies Growth Rate

Figure Global Laboratory Equipment Services Market Size in Clinical and Diagnostic Laboratories Growth Rate

Figure Global Laboratory Equipment Services Market Size in Academic Institutes Growth Rate

Table Global Laboratory Equipment Services Revenue by Players (2016-2018) (\$ Millions)

Table Global Laboratory Equipment Services Revenue Market Share by Players (2016-2018)

Figure Global Laboratory Equipment Services Revenue Market Share by Players in 2017

Table Global Laboratory Equipment Services Key Players Head office and Products Offered

Table Laboratory Equipment Services Concentration Ratio (CR3, CR5 and CR10) (2016-2018)

Table Global Laboratory Equipment Services Market Size by Regions 2013-2018 (\$ Millions)

Table Global Laboratory Equipment Services Market Size Market Share by Regions 2013-2018

Figure Global Laboratory Equipment Services Market Size Market Share by Regions 2013-2018

Figure Americas Laboratory Equipment Services Market Size 2013-2018 (\$ Millions)

Figure APAC Laboratory Equipment Services Market Size 2013-2018 (\$ Millions)

Figure Europe Laboratory Equipment Services Market Size 2013-2018 (\$ Millions)

Figure Middle East & Africa Laboratory Equipment Services Market Size 2013-2018 (\$ Millions)

Table Americas Laboratory Equipment Services Market Size by Countries (2013-2018) (\$ Millions)

Table Americas Laboratory Equipment Services Market Size Market Share by Countries (2013-2018)

Figure Americas Laboratory Equipment Services Market Size Market Share by Countries in 2017

Table Americas Laboratory Equipment Services Market Size by Type (2013-2018) (\$



Millions)

Table Americas Laboratory Equipment Services Market Size Market Share by Type (2013-2018)

Figure Americas Laboratory Equipment Services Market Size Market Share by Type in 2017

Table Americas Laboratory Equipment Services Market Size by Application (2013-2018) (\$ Millions)

Table Americas Laboratory Equipment Services Market Size Market Share by Application (2013-2018)

Figure Americas Laboratory Equipment Services Market Size Market Share by Application in 2017

Figure United States Laboratory Equipment Services Market Size Growth 2013-2018 (\$ Millions)

Figure Canada Laboratory Equipment Services Market Size Growth 2013-2018 (\$ Millions)

Figure Mexico Laboratory Equipment Services Market Size Growth 2013-2018 (\$ Millions)

Table APAC Laboratory Equipment Services Market Size by Countries (2013-2018) (\$ Millions)

Table APAC Laboratory Equipment Services Market Size Market Share by Countries (2013-2018)

Figure APAC Laboratory Equipment Services Market Size Market Share by Countries in 2017

Table APAC Laboratory Equipment Services Market Size by Type (2013-2018) (\$ Millions)

Table APAC Laboratory Equipment Services Market Size Market Share by Type (2013-2018)

Figure APAC Laboratory Equipment Services Market Size Market Share by Type in 2017

Table APAC Laboratory Equipment Services Market Size by Application (2013-2018) (\$ Millions)

Table APAC Laboratory Equipment Services Market Size Market Share by Application (2013-2018)

Figure APAC Laboratory Equipment Services Market Size Market Share by Application in 2017

Figure China Laboratory Equipment Services Market Size Growth 2013-2018 (\$ Millions)

Figure Japan Laboratory Equipment Services Market Size Growth 2013-2018 (\$ Millions)



Figure Korea Laboratory Equipment Services Market Size Growth 2013-2018 (\$ Millions)

Figure Southeast Asia Laboratory Equipment Services Market Size Growth 2013-2018 (\$ Millions)

Figure India Laboratory Equipment Services Market Size Growth 2013-2018 (\$ Millions) Figure Australia Laboratory Equipment Services Market Size Growth 2013-2018 (\$ Millions)

Table Europe Laboratory Equipment Services Market Size by Countries (2013-2018) (\$ Millions)

Table Europe Laboratory Equipment Services Market Size Market Share by Countries (2013-2018)

Figure Europe Laboratory Equipment Services Market Size Market Share by Countries in 2017

Table Europe Laboratory Equipment Services Market Size by Type (2013-2018) (\$ Millions)

Table Europe Laboratory Equipment Services Market Size Market Share by Type (2013-2018)

Figure Europe Laboratory Equipment Services Market Size Market Share by Type in 2017

Table Europe Laboratory Equipment Services Market Size by Application (2013-2018) (\$ Millions)

Table Europe Laboratory Equipment Services Market Size Market Share by Application (2013-2018)

Figure Europe Laboratory Equipment Services Market Size Market Share by Application in 2017

Figure Germany Laboratory Equipment Services Market Size Growth 2013-2018 (\$ Millions)

Figure France Laboratory Equipment Services Market Size Growth 2013-2018 (\$ Millions)

Figure UK Laboratory Equipment Services Market Size Growth 2013-2018 (\$ Millions) Figure Italy Laboratory Equipment Services Market Size Growth 2013-2018 (\$ Millions) Figure Russia Laboratory Equipment Services Market Size Growth 2013-2018 (\$ Millions)

Figure Spain Laboratory Equipment Services Market Size Growth 2013-2018 (\$ Millions)

Table Middle East & Africa Laboratory Equipment Services Market Size by Countries (2013-2018) (\$ Millions)

Table Middle East & Africa Laboratory Equipment Services Market Size Market Share by Countries (2013-2018)



Figure Middle East & Africa Laboratory Equipment Services Market Size Market Share by Countries in 2017

Table Middle East & Africa Laboratory Equipment Services Market Size by Type (2013-2018) (\$ Millions)

Table Middle East & Africa Laboratory Equipment Services Market Size Market Share by Type (2013-2018)

Figure Middle East & Africa Laboratory Equipment Services Market Size Market Share by Type in 2017

Table Middle East & Africa Laboratory Equipment Services Market Size by Application (2013-2018) (\$ Millions)

Table Middle East & Africa Laboratory Equipment Services Market Size Market Share by Application (2013-2018)

Figure Middle East & Africa Laboratory Equipment Services Market Size Market Share by Application in 2017

Figure Egypt Laboratory Equipment Services Market Size Growth 2013-2018 (\$ Millions)

Figure South Africa Laboratory Equipment Services Market Size Growth 2013-2018 (\$ Millions)

Figure Israel Laboratory Equipment Services Market Size Growth 2013-2018 (\$ Millions)

Figure Turkey Laboratory Equipment Services Market Size Growth 2013-2018 (\$ Millions)

Figure GCC Countries Laboratory Equipment Services Market Size Growth 2013-2018 (\$ Millions)

Figure Global Laboratory Equipment Services arket Size Forecast (2018-2023) (\$ Millions)

Table Global Laboratory Equipment Services Market Size Forecast by Regions (2018-2023) (\$ Millions)

Table Global Laboratory Equipment Services Market Size Market Share Forecast by Regions

Figure Americas Laboratory Equipment Services Market Size 2018-2023 (\$ Millions)

Figure APAC Laboratory Equipment Services Market Size 2018-2023 (\$ Millions)

Figure Europe Laboratory Equipment Services Market Size 2018-2023 (\$ Millions)

Figure Middle East & Africa Laboratory Equipment Services Market Size 2018-2023 (\$ Millions)

Figure United States Laboratory Equipment Services Market Size 2018-2023 (\$ Millions)

Figure Canada Laboratory Equipment Services Market Size 2018-2023 (\$ Millions)

Figure Mexico Laboratory Equipment Services Market Size 2018-2023 (\$ Millions)



Figure Brazil Laboratory Equipment Services Market Size 2018-2023 (\$ Millions)

Figure China Laboratory Equipment Services Market Size 2018-2023 (\$ Millions)

Figure Japan Laboratory Equipment Services Market Size 2018-2023 (\$ Millions)

Figure Korea Laboratory Equipment Services Market Size 2018-2023 (\$ Millions)

Figure Southeast Asia Laboratory Equipment Services Market Size 2018-2023 (\$ Millions)

Figure India Laboratory Equipment Services Market Size 2018-2023 (\$ Millions)

Figure Australia Laboratory Equipment Services Market Size 2018-2023 (\$ Millions)

Figure Germany Laboratory Equipment Services Market Size 2018-2023 (\$ Millions)

Figure France Laboratory Equipment Services Market Size 2018-2023 (\$ Millions)

Figure UK Laboratory Equipment Services Market Size 2018-2023 (\$ Millions)

Figure Italy Laboratory Equipment Services Market Size 2018-2023 (\$ Millions)

Figure Russia Laboratory Equipment Services Market Size 2018-2023 (\$ Millions)

Figure Spain Laboratory Equipment Services Market Size 2018-2023 (\$ Millions)

Figure Egypt Laboratory Equipment Services Market Size 2018-2023 (\$ Millions)

Figure South Africa Laboratory Equipment Services Market Size 2018-2023 (\$ Millions)

Figure Israel Laboratory Equipment Services Market Size 2018-2023 (\$ Millions)

Figure Turkey Laboratory Equipment Services Market Size 2018-2023 (\$ Millions)

Figure GCC Countries Laboratory Equipment Services Market Size 2018-2023 (\$ Millions)

Table Global Laboratory Equipment Services Market Size Forecast by Type (2018-2023) (\$ Millions)

Table Global Laboratory Equipment Services Market Size Market Share Forecast by Type (2018-2023)

Table Global Laboratory Equipment Services Market Size Forecast by Application (2018-2023) (\$ Millions)

Table Global Laboratory Equipment Services Market Size Market Share Forecast by Application (2018-2023)

Table Abbott Laboratories Basic Information, Head Office, Major Market Areas and Its Competitors

Table Abbott Laboratories Laboratory Equipment Services Revenue and Gross Margin (2016-2018)

Figure Abbott Laboratories Laboratory Equipment Services Market Share (2016-2018) Table Agilent Technologies Basic Information, Head Office, Major Market Areas and Its Competitors

Table Agilent Technologies Laboratory Equipment Services Revenue and Gross Margin (2016-2018)

Figure Agilent Technologies Laboratory Equipment Services Market Share (2016-2018)
Table C&M Scientific Basic Information, Head Office, Major Market Areas and Its



Competitors

Table C&M Scientific Laboratory Equipment Services Revenue and Gross Margin (2016-2018)

Figure C&M Scientific Laboratory Equipment Services Market Share (2016-2018)

Table Danaher Basic Information, Head Office, Major Market Areas and Its Competitors Table Danaher Laboratory Equipment Services Revenue and Gross Margin (2016-2018)

Figure Danaher Laboratory Equipment Services Market Share (2016-2018)

Table Eppendorf Basic Information, Head Office, Major Market Areas and Its Competitors

Table Eppendorf Laboratory Equipment Services Revenue and Gross Margin (2016-2018)

Figure Eppendorf Laboratory Equipment Services Market Share (2016-2018)

Table Hettich Instruments Basic Information, Head Office, Major Market Areas and Its Competitors

Table Hettich Instruments Laboratory Equipment Services Revenue and Gross Margin (2016-2018)

Figure Hettich Instruments Laboratory Equipment Services Market Share (2016-2018) Table Hitachi High-Technologies Basic Information, Head Office, Major Market Areas and Its Competitors

Table Hitachi High-Technologies Laboratory Equipment Services Revenue and Gross Margin (2016-2018)

Figure Hitachi High-Technologies Laboratory Equipment Services Market Share (2016-2018)

Table Labx Media Basic Information, Head Office, Major Market Areas and Its Competitors

Table Labx Media Laboratory Equipment Services Revenue and Gross Margin (2016-2018)

Figure Labx Media Laboratory Equipment Services Market Share (2016-2018)

Table Merck Millipore Basic Information, Head Office, Major Market Areas and Its

Competitors

Table Merck Millipore Laboratory Equipment Services Revenue and Gross Margin (2016-2018)

Figure Merck Millipore Laboratory Equipment Services Market Share (2016-2018) Table Mindray Medical Basic Information, Head Office, Major Market Areas and Its Competitors

Table Mindray Medical Laboratory Equipment Services Revenue and Gross Margin (2016-2018)

Figure Mindray Medical Laboratory Equipment Services Market Share (2016-2018)



Table Pace Analytical Services Basic Information, Head Office, Major Market Areas and Its Competitors

Table Perkinelmer Basic Information, Head Office, Major Market Areas and Its Competitors

Table Siemens Healthcare Basic Information, Head Office, Major Market Areas and Its Competitors

Table Thermo Fisher Scientific Basic Information, Head Office, Major Market Areas and Its Competitors

Table Waters Corporation Basic Information, Head Office, Major Market Areas and Its Competitors



I would like to order

Product name: 2018-2023 Global Laboratory Equipment Services Market Report (Status and Outlook)

Product link: https://marketpublishers.com/r/25C1B933534EN.html

Price: US\$ 4,660.00 (Single User License / Electronic Delivery)

If you want to order Corporate License or Hard Copy, please, contact our Customer

Service:

info@marketpublishers.com

Payment

To pay by Credit Card (Visa, MasterCard, American Express, PayPal), please, click button on product page https://marketpublishers.com/r/25C1B933534EN.html

To pay by Wire Transfer, please, fill in your contact details in the form below:

First name:		
Last name:		
Email:		
Company:		
Address:		
City:		
Zip code:		
Country:		
Tel:		
Fax:		
Your message:		
	**All fields are required	
	Custumer signature	

Please, note that by ordering from marketpublishers.com you are agreeing to our Terms & Conditions at https://marketpublishers.com/docs/terms.html

To place an order via fax simply print this form, fill in the information below and fax the completed form to +44 20 7900 3970