

# 2018-2023 Global Intramedullary Nail Consumption Market Report

https://marketpublishers.com/r/2F375BDB739EN.html

Date: October 2018

Pages: 159

Price: US\$ 4,660.00 (Single User License)

ID: 2F375BDB739EN

# **Abstracts**

The report requires updating with new data and is sent in 48 hours after order is placed.

In this report, LP Information covers the present scenario (with the base year being 2017) and the growth prospects of global Intramedullary Nail market for 2018-2023. Intramedullary Nails are used to fix the fractures of bones. They are inserted in the bone, and are transfixed by screws at Proximal and Distal ends of the bones. Intramedullary Nail is now widely used in global areas, and developed countries share a large market. From a global perspective, Intramedullary Nail is one of the fastest growing medical products in recent years, especially in Asia which has a large population of patients. Global Intramedullary Nail demand is expected to reach about 166.15 ten thousand unit by 2015, with an estimated market revenue of 405.44 million USD in the same year.

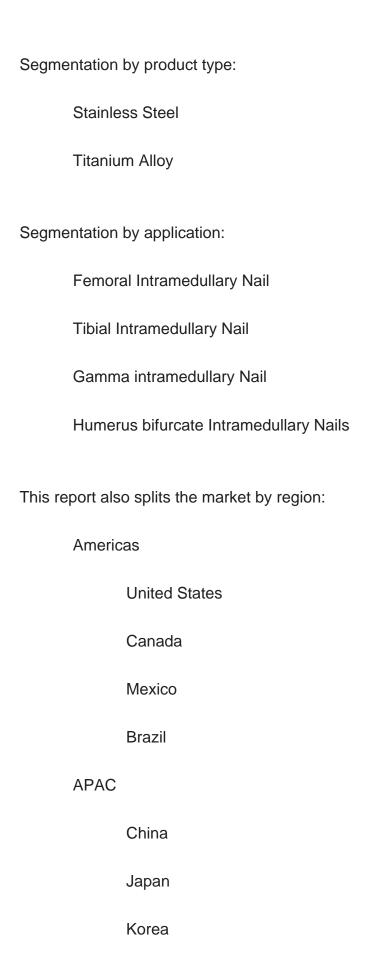
Average industry gross margin is about 69%, that is to say, Intramedullary Nail Project is a good investment choice. However, disadvantage factors and threat such as high price in Intramedullary Nail Industry should be considered.

Over the next five years, LPI(LP Information) projects that Intramedullary Nail will register a xx% CAGR in terms of revenue, reach US\$ xx million by 2023, from US\$ xx million in 2017.

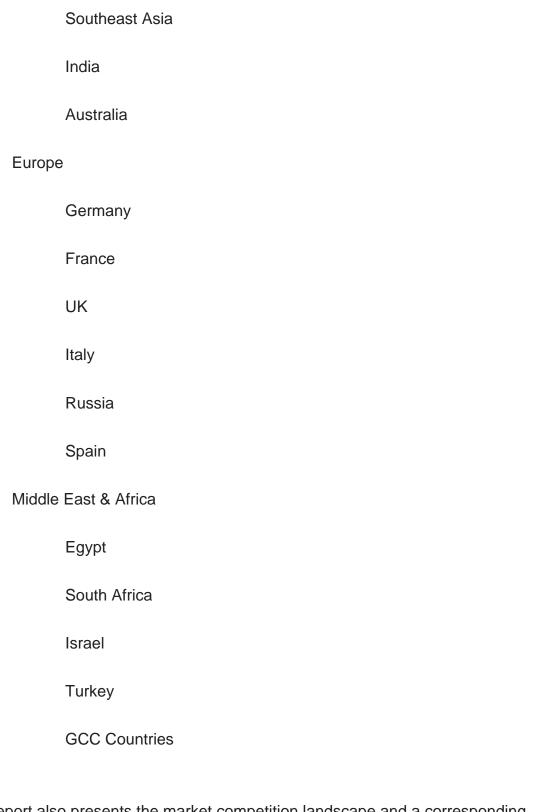
This report presents a comprehensive overview, market shares, and growth opportunities of Intramedullary Nail market by product type, application, key manufacturers and key regions.

To calculate the market size, LP Information considers value and volume generated from the sales of the following segments:





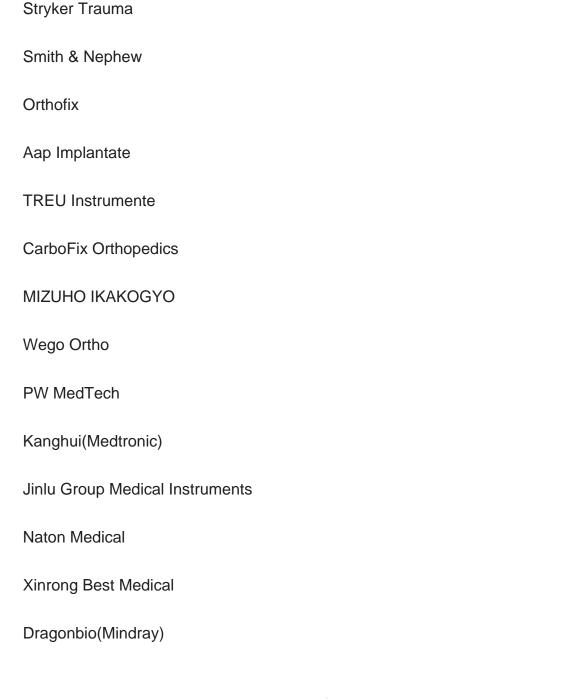




The report also presents the market competition landscape and a corresponding detailed analysis of the major vendor/manufacturers in the market. The key manufacturers covered in this report:

**Zimmer Biomet** 





In addition, this report discusses the key drivers influencing market growth, opportunities, the challenges and the risks faced by key manufacturers and the market as a whole. It also analyzes key emerging trends and their impact on present and future development.

# **RESEARCH OBJECTIVES**

To study and analyze the global Intramedullary Nail consumption (value & volume) by key regions/countries, product type and application, history data from 2013 to 2017, and forecast to 2023.



To understand the structure of Intramedullary Nail market by identifying its various subsegments.

Focuses on the key global Intramedullary Nail manufacturers, to define, describe and analyze the sales volume, value, market share, market competition landscape, SWOT analysis and development plans in next few years.

To analyze the Intramedullary Nail with respect to individual growth trends, future prospects, and their contribution to the total market.

To share detailed information about the key factors influencing the growth of the market (growth potential, opportunities, drivers, industry-specific challenges and risks).

To project the consumption of Intramedullary Nail submarkets, with respect to key regions (along with their respective key countries).

To analyze competitive developments such as expansions, agreements, new product launches, and acquisitions in the market.

To strategically profile the key players and comprehensively analyze their growth strategies.



# **Contents**

#### 2018-2023 GLOBAL INTRAMEDULLARY NAIL CONSUMPTION MARKET REPORT

#### 1 SCOPE OF THE REPORT

- 1.1 Market Introduction
- 1.2 Research Objectives
- 1.3 Years Considered
- 1.4 Market Research Methodology
- 1.5 Economic Indicators
- 1.6 Currency Considered

#### **2 EXECUTIVE SUMMARY**

- 2.1 World Market Overview
  - 2.1.1 Global Intramedullary Nail Consumption 2013-2023
  - 2.1.2 Intramedullary Nail Consumption CAGR by Region
- 2.2 Intramedullary Nail Segment by Type
  - 2.2.1 Stainless Steel
  - 2.2.2 Titanium Alloy
- 2.3 Intramedullary Nail Consumption by Type
  - 2.3.1 Global Intramedullary Nail Consumption Market Share by Type (2013-2018)
  - 2.3.2 Global Intramedullary Nail Revenue and Market Share by Type (2013-2018)
  - 2.3.3 Global Intramedullary Nail Sale Price by Type (2013-2018)
- 2.4 Intramedullary Nail Segment by Application
  - 2.4.1 Femoral Intramedullary Nail
  - 2.4.2 Tibial Intramedullary Nail
  - 2.4.3 Gamma intramedullary Nail
  - 2.4.4 Humerus bifurcate Intramedullary Nails
- 2.5 Intramedullary Nail Consumption by Application
- 2.5.1 Global Intramedullary Nail Consumption Market Share by Application (2013-2018)
  - 2.5.2 Global Intramedullary Nail Value and Market Share by Application (2013-2018)
  - 2.5.3 Global Intramedullary Nail Sale Price by Application (2013-2018)

#### 3 GLOBAL INTRAMEDULLARY NAIL BY PLAYERS

3.1 Global Intramedullary Nail Sales Market Share by Players



- 3.1.1 Global Intramedullary Nail Sales by Players (2016-2018)
- 3.1.2 Global Intramedullary Nail Sales Market Share by Players (2016-2018)
- 3.2 Global Intramedullary Nail Revenue Market Share by Players
  - 3.2.1 Global Intramedullary Nail Revenue by Players (2016-2018)
  - 3.2.2 Global Intramedullary Nail Revenue Market Share by Players (2016-2018)
- 3.3 Global Intramedullary Nail Sale Price by Players
- 3.4 Global Intramedullary Nail Manufacturing Base Distribution, Sales Area, Product Types by Players
- 3.4.1 Global Intramedullary Nail Manufacturing Base Distribution and Sales Area by Players
  - 3.4.2 Players Intramedullary Nail Products Offered
- 3.5 Market Concentration Rate Analysis
  - 3.5.1 Competition Landscape Analysis
  - 3.5.2 Concentration Ratio (CR3, CR5 and CR10) (2016-2018)
- 3.6 New Products and Potential Entrants
- 3.7 Mergers & Acquisitions, Expansion

#### 4 INTRAMEDULLARY NAIL BY REGIONS

- 4.1 Intramedullary Nail by Regions
  - 4.1.1 Global Intramedullary Nail Consumption by Regions
  - 4.1.2 Global Intramedullary Nail Value by Regions
- 4.2 Americas Intramedullary Nail Consumption Growth
- 4.3 APAC Intramedullary Nail Consumption Growth
- 4.4 Europe Intramedullary Nail Consumption Growth
- 4.5 Middle East & Africa Intramedullary Nail Consumption Growth

#### **5 AMERICAS**

- 5.1 Americas Intramedullary Nail Consumption by Countries
  - 5.1.1 Americas Intramedullary Nail Consumption by Countries (2013-2018)
  - 5.1.2 Americas Intramedullary Nail Value by Countries (2013-2018)
- 5.2 Americas Intramedullary Nail Consumption by Type
- 5.3 Americas Intramedullary Nail Consumption by Application
- 5.4 United States
- 5.5 Canada
- 5.6 Mexico
- 5.7 Key Economic Indicators of Few Americas Countries



#### 6 APAC

- 6.1 APAC Intramedullary Nail Consumption by Countries
  - 6.1.1 APAC Intramedullary Nail Consumption by Countries (2013-2018)
  - 6.1.2 APAC Intramedullary Nail Value by Countries (2013-2018)
- 6.2 APAC Intramedullary Nail Consumption by Type
- 6.3 APAC Intramedullary Nail Consumption by Application
- 6.4 China
- 6.5 Japan
- 6.6 Korea
- 6.7 Southeast Asia
- 6.8 India
- 6.9 Australia
- 6.10 Key Economic Indicators of Few APAC Countries

## **7 EUROPE**

- 7.1 Europe Intramedullary Nail by Countries
  - 7.1.1 Europe Intramedullary Nail Consumption by Countries (2013-2018)
  - 7.1.2 Europe Intramedullary Nail Value by Countries (2013-2018)
- 7.2 Europe Intramedullary Nail Consumption by Type
- 7.3 Europe Intramedullary Nail Consumption by Application
- 7.4 Germany
- 7.5 France
- 7.6 UK
- 7.7 Italy
- 7.8 Russia
- 7.9 Spain
- 7.10 Key Economic Indicators of Few Europe Countries

#### **8 MIDDLE EAST & AFRICA**

- 8.1 Middle East & Africa Intramedullary Nail by Countries
  - 8.1.1 Middle East & Africa Intramedullary Nail Consumption by Countries (2013-2018)
  - 8.1.2 Middle East & Africa Intramedullary Nail Value by Countries (2013-2018)
- 8.2 Middle East & Africa Intramedullary Nail Consumption by Type
- 8.3 Middle East & Africa Intramedullary Nail Consumption by Application
- 8.4 Egypt
- 8.5 South Africa



- 8.6 Israel
- 8.7 Turkey
- 8.8 GCC Countries

# 9 MARKET DRIVERS, CHALLENGES AND TRENDS

- 9.1 Market Drivers and Impact
  - 9.1.1 Growing Demand from Key Regions
  - 9.1.2 Growing Demand from Key Applications and Potential Industries
- 9.2 Market Challenges and Impact
- 9.3 Market Trends

#### 10 MARKETING, DISTRIBUTORS AND CUSTOMER

- 10.1 Sales Channel
- 10.1.1 Direct Marketing
- 10.1.2 Indirect Marketing
- 10.2 Intramedullary Nail Distributors
- 10.3 Intramedullary Nail Customer

#### 11 GLOBAL INTRAMEDULLARY NAIL MARKET FORECAST

- 11.1 Global Intramedullary Nail Consumption Forecast (2018-2023)
- 11.2 Global Intramedullary Nail Forecast by Regions
  - 11.2.1 Global Intramedullary Nail Forecast by Regions (2018-2023)
  - 11.2.2 Global Intramedullary Nail Value Forecast by Regions (2018-2023)
  - 11.2.3 Americas Consumption Forecast
  - 11.2.4 APAC Consumption Forecast
  - 11.2.5 Europe Consumption Forecast
- 11.2.6 Middle East & Africa Consumption Forecast
- 11.3 Americas Forecast by Countries
  - 11.3.1 United States Market Forecast
  - 11.3.2 Canada Market Forecast
  - 11.3.3 Mexico Market Forecast
  - 11.3.4 Brazil Market Forecast
- 11.4 APAC Forecast by Countries
  - 11.4.1 China Market Forecast
  - 11.4.2 Japan Market Forecast
  - 11.4.3 Korea Market Forecast



- 11.4.4 Southeast Asia Market Forecast
- 11.4.5 India Market Forecast
- 11.4.6 Australia Market Forecast
- 11.5 Europe Forecast by Countries
  - 11.5.1 Germany Market Forecast
  - 11.5.2 France Market Forecast
  - 11.5.3 UK Market Forecast
  - 11.5.4 Italy Market Forecast
  - 11.5.5 Russia Market Forecast
  - 11.5.6 Spain Market Forecast
- 11.6 Middle East & Africa Forecast by Countries
  - 11.6.1 Egypt Market Forecast
  - 11.6.2 South Africa Market Forecast
  - 11.6.3 Israel Market Forecast
  - 11.6.4 Turkey Market Forecast
- 11.6.5 GCC Countries Market Forecast
- 11.7 Global Intramedullary Nail Forecast by Type
- 11.8 Global Intramedullary Nail Forecast by Application

#### 12 KEY PLAYERS ANALYSIS

- 12.1 Zimmer Biomet
  - 12.1.1 Company Details
  - 12.1.2 Intramedullary Nail Product Offered
- 12.1.3 Zimmer Biomet Intramedullary Nail Sales, Revenue, Price and Gross Margin (2016-2018)
  - 12.1.4 Main Business Overview
  - 12.1.5 Zimmer Biomet News
- 12.2 Stryker Trauma
  - 12.2.1 Company Details
  - 12.2.2 Intramedullary Nail Product Offered
- 12.2.3 Stryker Trauma Intramedullary Nail Sales, Revenue, Price and Gross Margin (2016-2018)
  - 12.2.4 Main Business Overview
  - 12.2.5 Stryker Trauma News
- 12.3 Smith & Nephew
  - 12.3.1 Company Details
  - 12.3.2 Intramedullary Nail Product Offered
  - 12.3.3 Smith & Nephew Intramedullary Nail Sales, Revenue, Price and Gross Margin



# (2016-2018)

- 12.3.4 Main Business Overview
- 12.3.5 Smith & Nephew News
- 12.4 Orthofix
  - 12.4.1 Company Details
  - 12.4.2 Intramedullary Nail Product Offered
- 12.4.3 Orthofix Intramedullary Nail Sales, Revenue, Price and Gross Margin
- (2016-2018)
  - 12.4.4 Main Business Overview
  - 12.4.5 Orthofix News
- 12.5 Aap Implantate
  - 12.5.1 Company Details
  - 12.5.2 Intramedullary Nail Product Offered
- 12.5.3 Aap Implantate Intramedullary Nail Sales, Revenue, Price and Gross Margin (2016-2018)
  - 12.5.4 Main Business Overview
  - 12.5.5 Aap Implantate News
- 12.6 TREU Instrumente
  - 12.6.1 Company Details
  - 12.6.2 Intramedullary Nail Product Offered
- 12.6.3 TREU Instrumente Intramedullary Nail Sales, Revenue, Price and Gross Margin (2016-2018)
  - 12.6.4 Main Business Overview
  - 12.6.5 TREU Instrumente News
- 12.7 CarboFix Orthopedics
  - 12.7.1 Company Details
  - 12.7.2 Intramedullary Nail Product Offered
- 12.7.3 CarboFix Orthopedics Intramedullary Nail Sales, Revenue, Price and Gross Margin (2016-2018)
  - 12.7.4 Main Business Overview
  - 12.7.5 CarboFix Orthopedics News
- 12.8 MIZUHO IKAKOGYO
  - 12.8.1 Company Details
  - 12.8.2 Intramedullary Nail Product Offered
- 12.8.3 MIZUHO IKAKOGYO Intramedullary Nail Sales, Revenue, Price and Gross
- Margin (2016-2018)
  - 12.8.4 Main Business Overview
  - 12.8.5 MIZUHO IKAKOGYO News
- 12.9 Wego Ortho



- 12.9.1 Company Details
- 12.9.2 Intramedullary Nail Product Offered
- 12.9.3 Wego Ortho Intramedullary Nail Sales, Revenue, Price and Gross Margin (2016-2018)
  - 12.9.4 Main Business Overview
  - 12.9.5 Wego Ortho News
- 12.10 PW MedTech
  - 12.10.1 Company Details
  - 12.10.2 Intramedullary Nail Product Offered
- 12.10.3 PW MedTech Intramedullary Nail Sales, Revenue, Price and Gross Margin (2016-2018)
  - 12.10.4 Main Business Overview
  - 12.10.5 PW MedTech News
- 12.11 Kanghui(Medtronic)
- 12.12 Jinlu Group Medical Instruments
- 12.13 Naton Medical
- 12.14 Xinrong Best Medical
- 12.15 Dragonbio(Mindray)

#### 13 RESEARCH FINDINGS AND CONCLUSION



# **List Of Tables**

#### LIST OF TABLES AND FIGURES

Figure Picture of Intramedullary Nail

Table Product Specifications of Intramedullary Nail

Figure Intramedullary Nail Report Years Considered

Figure Market Research Methodology

Figure Global Intramedullary Nail Consumption Growth Rate 2013-2023 (K Units)

Figure Global Intramedullary Nail Value Growth Rate 2013-2023 (\$ Millions)

Table Intramedullary Nail Consumption CAGR by Region 2013-2023 (\$ Millions)

Figure Product Picture of Stainless Steel

Table Major Players of Stainless Steel

Figure Product Picture of Titanium Alloy

Table Major Players of Titanium Alloy

Table Global Consumption Sales by Type (2013-2018)

Table Global Intramedullary Nail Consumption Market Share by Type (2013-2018)

Figure Global Intramedullary Nail Consumption Market Share by Type (2013-2018)

Table Global Intramedullary Nail Revenue by Type (2013-2018) (\$ million)

Table Global Intramedullary Nail Value Market Share by Type (2013-2018) (\$ Millions)

Figure Global Intramedullary Nail Value Market Share by Type (2013-2018)

Table Global Intramedullary Nail Sale Price by Type (2013-2018)

Figure Intramedullary Nail Consumed in Femoral Intramedullary Nail

Figure Global Intramedullary Nail Market: Femoral Intramedullary Nail (2013-2018) (K Units)

Figure Global Intramedullary Nail Market: Femoral Intramedullary Nail (2013-2018) (\$ Millions)

Figure Global Femoral Intramedullary Nail YoY Growth (\$ Millions)

Figure Intramedullary Nail Consumed in Tibial Intramedullary Nail

Figure Global Intramedullary Nail Market: Tibial Intramedullary Nail (2013-2018) (K Units)

Figure Global Intramedullary Nail Market: Tibial Intramedullary Nail (2013-2018) (\$ Millions)

Figure Global Tibial Intramedullary Nail YoY Growth (\$ Millions)

Figure Intramedullary Nail Consumed in Gamma intramedullary Nail

Figure Global Intramedullary Nail Market: Gamma intramedullary Nail (2013-2018) (K Units)

Figure Global Intramedullary Nail Market: Gamma intramedullary Nail (2013-2018) (\$ Millions)



Figure Global Gamma intramedullary Nail YoY Growth (\$ Millions)

Figure Intramedullary Nail Consumed in Humerus bifurcate Intramedullary Nails

Figure Global Intramedullary Nail Market: Humerus bifurcate Intramedullary Nails (2013-2018) (K Units)

Figure Global Intramedullary Nail Market: Humerus bifurcate Intramedullary Nails (2013-2018) (\$ Millions)

Figure Global Humerus bifurcate Intramedullary Nails YoY Growth (\$ Millions)

Table Global Consumption Sales by Application (2013-2018)

Table Global Intramedullary Nail Consumption Market Share by Application (2013-2018)

Figure Global Intramedullary Nail Consumption Market Share by Application (2013-2018)

Table Global Intramedullary Nail Value by Application (2013-2018)

Table Global Intramedullary Nail Value Market Share by Application (2013-2018)

Figure Global Intramedullary Nail Value Market Share by Application (2013-2018)

Table Global Intramedullary Nail Sale Price by Application (2013-2018)

Table Global Intramedullary Nail Sales by Players (2016-2018) (K Units)

Table Global Intramedullary Nail Sales Market Share by Players (2016-2018)

Figure Global Intramedullary Nail Sales Market Share by Players in 2016

Figure Global Intramedullary Nail Sales Market Share by Players in 2017

Table Global Intramedullary Nail Revenue by Players (2016-2018) (\$ Millions)

Table Global Intramedullary Nail Revenue Market Share by Players (2016-2018)

Figure Global Intramedullary Nail Revenue Market Share by Players in 2016

Figure Global Intramedullary Nail Revenue Market Share by Players in 2017

Table Global Intramedullary Nail Sale Price by Players (2016-2018)

Figure Global Intramedullary Nail Sale Price by Players in 2017

Table Global Intramedullary Nail Manufacturing Base Distribution and Sales Area by Players

Table Players Intramedullary Nail Products Offered

Table Intramedullary Nail Concentration Ratio (CR3, CR5 and CR10) (2016-2018)

Table Global Intramedullary Nail Consumption by Regions 2013-2018 (K Units)

Table Global Intramedullary Nail Consumption Market Share by Regions 2013-2018

Figure Global Intramedullary Nail Consumption Market Share by Regions 2013-2018

Table Global Intramedullary Nail Value by Regions 2013-2018 (\$ Millions)

Table Global Intramedullary Nail Value Market Share by Regions 2013-2018

Figure Global Intramedullary Nail Value Market Share by Regions 2013-2018

Figure Americas Intramedullary Nail Consumption 2013-2018 (K Units)

Figure Americas Intramedullary Nail Value 2013-2018 (\$ Millions)

Figure APAC Intramedullary Nail Consumption 2013-2018 (K Units)

Figure APAC Intramedullary Nail Value 2013-2018 (\$ Millions)



Figure Europe Intramedullary Nail Consumption 2013-2018 (K Units)

Figure Europe Intramedullary Nail Value 2013-2018 (\$ Millions)

Figure Middle East & Africa Intramedullary Nail Consumption 2013-2018 (K Units)

Figure Middle East & Africa Intramedullary Nail Value 2013-2018 (\$ Millions)

Table Americas Intramedullary Nail Consumption by Countries (2013-2018) (K Units)

Table Americas Intramedullary Nail Consumption Market Share by Countries (2013-2018)

Figure Americas Intramedullary Nail Consumption Market Share by Countries in 2017

Table Americas Intramedullary Nail Value by Countries (2013-2018) (\$ Millions)

Table Americas Intramedullary Nail Value Market Share by Countries (2013-2018)

Figure Americas Intramedullary Nail Value Market Share by Countries in 2017

Table Americas Intramedullary Nail Consumption by Type (2013-2018) (K Units)

Table Americas Intramedullary Nail Consumption Market Share by Type (2013-2018)

Figure Americas Intramedullary Nail Consumption Market Share by Type in 2017

Table Americas Intramedullary Nail Consumption by Application (2013-2018) (K Units)

Table Americas Intramedullary Nail Consumption Market Share by Application (2013-2018)

Figure Americas Intramedullary Nail Consumption Market Share by Application in 2017

Figure United States Intramedullary Nail Consumption Growth 2013-2018 (K Units)

Figure United States Intramedullary Nail Value Growth 2013-2018 (\$ Millions)

Figure Canada Intramedullary Nail Consumption Growth 2013-2018 (K Units)

Figure Canada Intramedullary Nail Value Growth 2013-2018 (\$ Millions)

Figure Mexico Intramedullary Nail Consumption Growth 2013-2018 (K Units)

Figure Mexico Intramedullary Nail Value Growth 2013-2018 (\$ Millions)

Table APAC Intramedullary Nail Consumption by Countries (2013-2018) (K Units)

Table APAC Intramedullary Nail Consumption Market Share by Countries (2013-2018)

Figure APAC Intramedullary Nail Consumption Market Share by Countries in 2017

Table APAC Intramedullary Nail Value by Countries (2013-2018) (\$ Millions)

Table APAC Intramedullary Nail Value Market Share by Countries (2013-2018)

Figure APAC Intramedullary Nail Value Market Share by Countries in 2017

Table APAC Intramedullary Nail Consumption by Type (2013-2018) (K Units)

Table APAC Intramedullary Nail Consumption Market Share by Type (2013-2018)

Figure APAC Intramedullary Nail Consumption Market Share by Type in 2017

Table APAC Intramedullary Nail Consumption by Application (2013-2018) (K Units)

Table APAC Intramedullary Nail Consumption Market Share by Application (2013-2018)

Figure APAC Intramedullary Nail Consumption Market Share by Application in 2017

Figure China Intramedullary Nail Consumption Growth 2013-2018 (K Units)

Figure China Intramedullary Nail Value Growth 2013-2018 (\$ Millions)

Figure Japan Intramedullary Nail Consumption Growth 2013-2018 (K Units)



Figure Japan Intramedullary Nail Value Growth 2013-2018 (\$ Millions)

Figure Korea Intramedullary Nail Consumption Growth 2013-2018 (K Units)

Figure Korea Intramedullary Nail Value Growth 2013-2018 (\$ Millions)

Figure Southeast Asia Intramedullary Nail Consumption Growth 2013-2018 (K Units)

Figure Southeast Asia Intramedullary Nail Value Growth 2013-2018 (\$ Millions)

Figure India Intramedullary Nail Consumption Growth 2013-2018 (K Units)

Figure India Intramedullary Nail Value Growth 2013-2018 (\$ Millions)

Figure Australia Intramedullary Nail Consumption Growth 2013-2018 (K Units)

Figure Australia Intramedullary Nail Value Growth 2013-2018 (\$ Millions)

Table Europe Intramedullary Nail Consumption by Countries (2013-2018) (K Units)

Table Europe Intramedullary Nail Consumption Market Share by Countries (2013-2018)

Figure Europe Intramedullary Nail Consumption Market Share by Countries in 2017

Table Europe Intramedullary Nail Value by Countries (2013-2018) (\$ Millions)

Table Europe Intramedullary Nail Value Market Share by Countries (2013-2018)

Figure Europe Intramedullary Nail Value Market Share by Countries in 2017

Table Europe Intramedullary Nail Consumption by Type (2013-2018) (K Units)

Table Europe Intramedullary Nail Consumption Market Share by Type (2013-2018)

Figure Europe Intramedullary Nail Consumption Market Share by Type in 2017

Table Europe Intramedullary Nail Consumption by Application (2013-2018) (K Units)

Table Europe Intramedullary Nail Consumption Market Share by Application (2013-2018)

Figure Europe Intramedullary Nail Consumption Market Share by Application in 2017

Figure Germany Intramedullary Nail Consumption Growth 2013-2018 (K Units)

Figure Germany Intramedullary Nail Value Growth 2013-2018 (\$ Millions)

Figure France Intramedullary Nail Consumption Growth 2013-2018 (K Units)

Figure France Intramedullary Nail Value Growth 2013-2018 (\$ Millions)

Figure UK Intramedullary Nail Consumption Growth 2013-2018 (K Units)

Figure UK Intramedullary Nail Value Growth 2013-2018 (\$ Millions)

Figure Italy Intramedullary Nail Consumption Growth 2013-2018 (K Units)

Figure Italy Intramedullary Nail Value Growth 2013-2018 (\$ Millions)

Figure Russia Intramedullary Nail Consumption Growth 2013-2018 (K Units)

Figure Russia Intramedullary Nail Value Growth 2013-2018 (\$ Millions)

Figure Spain Intramedullary Nail Consumption Growth 2013-2018 (K Units)

Figure Spain Intramedullary Nail Value Growth 2013-2018 (\$ Millions)

Table Middle East & Africa Intramedullary Nail Consumption by Countries (2013-2018) (K Units)

Table Middle East & Africa Intramedullary Nail Consumption Market Share by Countries (2013-2018)

Figure Middle East & Africa Intramedullary Nail Consumption Market Share by



Countries in 2017

Table Middle East & Africa Intramedullary Nail Value by Countries (2013-2018) (\$ Millions)

Table Middle East & Africa Intramedullary Nail Value Market Share by Countries (2013-2018)

Figure Middle East & Africa Intramedullary Nail Value Market Share by Countries in 2017

Table Middle East & Africa Intramedullary Nail Consumption by Type (2013-2018) (K Units)

Table Middle East & Africa Intramedullary Nail Consumption Market Share by Type (2013-2018)

Figure Middle East & Africa Intramedullary Nail Consumption Market Share by Type in 2017

Table Middle East & Africa Intramedullary Nail Consumption by Application (2013-2018) (K Units)

Table Middle East & Africa Intramedullary Nail Consumption Market Share by Application (2013-2018)

Figure Middle East & Africa Intramedullary Nail Consumption Market Share by Application in 2017

Figure Egypt Intramedullary Nail Consumption Growth 2013-2018 (K Units)

Figure Egypt Intramedullary Nail Value Growth 2013-2018 (\$ Millions)

Figure South Africa Intramedullary Nail Consumption Growth 2013-2018 (K Units)

Figure South Africa Intramedullary Nail Value Growth 2013-2018 (\$ Millions)

Figure Israel Intramedullary Nail Consumption Growth 2013-2018 (K Units)

Figure Israel Intramedullary Nail Value Growth 2013-2018 (\$ Millions)

Figure Turkey Intramedullary Nail Consumption Growth 2013-2018 (K Units)

Figure Turkey Intramedullary Nail Value Growth 2013-2018 (\$ Millions)

Figure GCC Countries Intramedullary Nail Consumption Growth 2013-2018 (K Units)

Figure GCC Countries Intramedullary Nail Value Growth 2013-2018 (\$ Millions)

Table Intramedullary Nail Distributors List

Table Intramedullary Nail Customer List

Figure Global Intramedullary Nail Consumption Growth Rate Forecast (2018-2023) (K Units)

Figure Global Intramedullary Nail Value Growth Rate Forecast (2018-2023) (\$ Millions) Table Global Intramedullary Nail Consumption Forecast by Countries (2018-2023) (K Units)

Table Global Intramedullary Nail Consumption Market Forecast by Regions

Table Global Intramedullary Nail Value Forecast by Countries (2018-2023) (\$ Millions)

Table Global Intramedullary Nail Value Market Share Forecast by Regions



Figure Americas Intramedullary Nail Consumption 2018-2023 (K Units)

Figure Americas Intramedullary Nail Value 2018-2023 (\$ Millions)

Figure APAC Intramedullary Nail Consumption 2018-2023 (K Units)

Figure APAC Intramedullary Nail Value 2018-2023 (\$ Millions)

Figure Europe Intramedullary Nail Consumption 2018-2023 (K Units)

Figure Europe Intramedullary Nail Value 2018-2023 (\$ Millions)

Figure Middle East & Africa Intramedullary Nail Consumption 2018-2023 (K Units)

Figure Middle East & Africa Intramedullary Nail Value 2018-2023 (\$ Millions)

Figure United States Intramedullary Nail Consumption 2018-2023 (K Units)

Figure United States Intramedullary Nail Value 2018-2023 (\$ Millions)

Figure Canada Intramedullary Nail Consumption 2018-2023 (K Units)

Figure Canada Intramedullary Nail Value 2018-2023 (\$ Millions)

Figure Mexico Intramedullary Nail Consumption 2018-2023 (K Units)

Figure Mexico Intramedullary Nail Value 2018-2023 (\$ Millions)

Figure Brazil Intramedullary Nail Consumption 2018-2023 (K Units)

Figure Brazil Intramedullary Nail Value 2018-2023 (\$ Millions)

Figure China Intramedullary Nail Consumption 2018-2023 (K Units)

Figure China Intramedullary Nail Value 2018-2023 (\$ Millions)

Figure Japan Intramedullary Nail Consumption 2018-2023 (K Units)

Figure Japan Intramedullary Nail Value 2018-2023 (\$ Millions)

Figure Korea Intramedullary Nail Consumption 2018-2023 (K Units)

Figure Korea Intramedullary Nail Value 2018-2023 (\$ Millions)

Figure Southeast Asia Intramedullary Nail Consumption 2018-2023 (K Units)

Figure Southeast Asia Intramedullary Nail Value 2018-2023 (\$ Millions)

Figure India Intramedullary Nail Consumption 2018-2023 (K Units)

Figure India Intramedullary Nail Value 2018-2023 (\$ Millions)

Figure Australia Intramedullary Nail Consumption 2018-2023 (K Units)

Figure Australia Intramedullary Nail Value 2018-2023 (\$ Millions)

Figure Germany Intramedullary Nail Consumption 2018-2023 (K Units)

Figure Germany Intramedullary Nail Value 2018-2023 (\$ Millions)

Figure France Intramedullary Nail Consumption 2018-2023 (K Units)

Figure France Intramedullary Nail Value 2018-2023 (\$ Millions)

Figure UK Intramedullary Nail Consumption 2018-2023 (K Units)

Figure UK Intramedullary Nail Value 2018-2023 (\$ Millions)

Figure Italy Intramedullary Nail Consumption 2018-2023 (K Units)

Figure Italy Intramedullary Nail Value 2018-2023 (\$ Millions)

Figure Russia Intramedullary Nail Consumption 2018-2023 (K Units)

Figure Russia Intramedullary Nail Value 2018-2023 (\$ Millions)

Figure Spain Intramedullary Nail Consumption 2018-2023 (K Units)



Figure Spain Intramedullary Nail Value 2018-2023 (\$ Millions)

Figure Egypt Intramedullary Nail Consumption 2018-2023 (K Units)

Figure Egypt Intramedullary Nail Value 2018-2023 (\$ Millions)

Figure South Africa Intramedullary Nail Consumption 2018-2023 (K Units)

Figure South Africa Intramedullary Nail Value 2018-2023 (\$ Millions)

Figure Israel Intramedullary Nail Consumption 2018-2023 (K Units)

Figure Israel Intramedullary Nail Value 2018-2023 (\$ Millions)

Figure Turkey Intramedullary Nail Consumption 2018-2023 (K Units)

Figure Turkey Intramedullary Nail Value 2018-2023 (\$ Millions)

Figure GCC Countries Intramedullary Nail Consumption 2018-2023 (K Units)

Figure GCC Countries Intramedullary Nail Value 2018-2023 (\$ Millions)

Table Global Intramedullary Nail Consumption Forecast by Type (2018-2023) (K Units)

Table Global Intramedullary Nail Consumption Market Share Forecast by Type (2018-2023)

Table Global Intramedullary Nail Value Forecast by Type (2018-2023) (\$ Millions)

Table Global Intramedullary Nail Value Market Share Forecast by Type (2018-2023)

Table Global Intramedullary Nail Consumption Forecast by Application (2018-2023) (K Units)

Table Global Intramedullary Nail Consumption Market Share Forecast by Application (2018-2023)

Table Global Intramedullary Nail Value Forecast by Application (2018-2023) (\$ Millions)

Table Global Intramedullary Nail Value Market Share Forecast by Application (2018-2023)

Table Zimmer Biomet Basic Information, Manufacturing Base, Sales Area and Its Competitors

Table Zimmer Biomet Intramedullary Nail Sales, Revenue, Price and Gross Margin (2016-2018)

Figure Zimmer Biomet Intramedullary Nail Market Share (2016-2018)

Table Stryker Trauma Basic Information, Manufacturing Base, Sales Area and Its Competitors

Table Stryker Trauma Intramedullary Nail Sales, Revenue, Price and Gross Margin (2016-2018)

Figure Stryker Trauma Intramedullary Nail Market Share (2016-2018)

Table Smith & Nephew Basic Information, Manufacturing Base, Sales Area and Its Competitors

Table Smith & Nephew Intramedullary Nail Sales, Revenue, Price and Gross Margin (2016-2018)

Figure Smith & Nephew Intramedullary Nail Market Share (2016-2018)

Table Orthofix Basic Information, Manufacturing Base, Sales Area and Its Competitors



Table Orthofix Intramedullary Nail Sales, Revenue, Price and Gross Margin (2016-2018)

Figure Orthofix Intramedullary Nail Market Share (2016-2018)

Table Aap Implantate Basic Information, Manufacturing Base, Sales Area and Its Competitors

Table Aap Implantate Intramedullary Nail Sales, Revenue, Price and Gross Margin (2016-2018)

Figure Aap Implantate Intramedullary Nail Market Share (2016-2018)

Table TREU Instrumente Basic Information, Manufacturing Base, Sales Area and Its Competitors

Table TREU Instrumente Intramedullary Nail Sales, Revenue, Price and Gross Margin (2016-2018)

Figure TREU Instrumente Intramedullary Nail Market Share (2016-2018)

Table CarboFix Orthopedics Basic Information, Manufacturing Base, Sales Area and Its Competitors

Table CarboFix Orthopedics Intramedullary Nail Sales, Revenue, Price and Gross Margin (2016-2018)

Figure CarboFix Orthopedics Intramedullary Nail Market Share (2016-2018)

Table MIZUHO IKAKOGYO Basic Information, Manufacturing Base, Sales Area and Its Competitors

Table MIZUHO IKAKOGYO Intramedullary Nail Sales, Revenue, Price and Gross Margin (2016-2018)

Figure MIZUHO IKAKOGYO Intramedullary Nail Market Share (2016-2018)

Table Wego Ortho Basic Information, Manufacturing Base, Sales Area and Its Competitors

Table Wego Ortho Intramedullary Nail Sales, Revenue, Price and Gross Margin (2016-2018)

Figure Wego Ortho Intramedullary Nail Market Share (2016-2018)

Table PW MedTech Basic Information, Manufacturing Base, Sales Area and Its Competitors

Table PW MedTech Intramedullary Nail Sales, Revenue, Price and Gross Margin (2016-2018)

Figure PW MedTech Intramedullary Nail Market Share (2016-2018)

Table Kanghui (Medtronic) Basic Information, Manufacturing Base, Sales Area and Its Competitors

Table Jinlu Group Medical Instruments Basic Information, Manufacturing Base, Sales Area and Its Competitors

Table Naton Medical Basic Information, Manufacturing Base, Sales Area and Its Competitors



Table Xinrong Best Medical Basic Information, Manufacturing Base, Sales Area and Its Competitors

Table Dragonbio(Mindray) Basic Information, Manufacturing Base, Sales Area and Its Competitors



#### I would like to order

Product name: 2018-2023 Global Intramedullary Nail Consumption Market Report

Product link: <a href="https://marketpublishers.com/r/2F375BDB739EN.html">https://marketpublishers.com/r/2F375BDB739EN.html</a>

Price: US\$ 4,660.00 (Single User License / Electronic Delivery)

If you want to order Corporate License or Hard Copy, please, contact our Customer

Service:

info@marketpublishers.com

# **Payment**

To pay by Credit Card (Visa, MasterCard, American Express, PayPal), please, click button on product page <a href="https://marketpublishers.com/r/2F375BDB739EN.html">https://marketpublishers.com/r/2F375BDB739EN.html</a>

To pay by Wire Transfer, please, fill in your contact details in the form below:

First name:		
Last name:		
Email:		
Company:		
Address:		
City:		
Zip code:		
Country:		
Tel:		
Fax:		
Your message:		
	**All fields are required	
	Custumer signature	

Please, note that by ordering from marketpublishers.com you are agreeing to our Terms & Conditions at <a href="https://marketpublishers.com/docs/terms.html">https://marketpublishers.com/docs/terms.html</a>

To place an order via fax simply print this form, fill in the information below and fax the completed form to +44 20 7900 3970