

2018-2023 Global Home Health Care Market Report (Status and Outlook)

https://marketpublishers.com/r/26722140A7DEN.html

Date: September 2018

Pages: 138

Price: US\$ 4,660.00 (Single User License)

ID: 26722140A7DEN

Abstracts

The report requires updating with new data and is sent in 48 hours after order is placed.

In this report, LP Information studies the present scenario (with the base year being 2017) and the growth prospects of global Home Health Care market for 2018-2023.

Home healthcare refers to home-based healthcare services provided to users at the convenience of their homes.

In 2018, North America is expected to dominate the market followed by Europe. The large share of this geographical segment is attributed to factors such as converging trends of aging population, technological advancement, and rising incidence of chronic diseases.

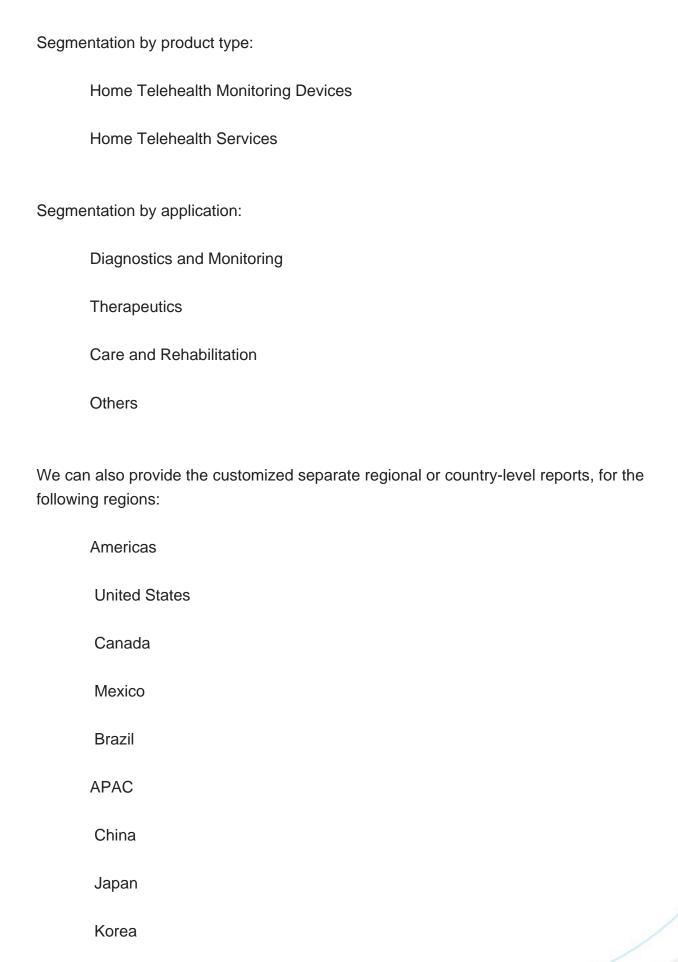
Asia is expected to grow at the highest CAGR during the forecast period. Factors such as rising geriatric population, increasing adoption of innovative techniques, increasing disposable income, expansion of home healthcare companies in this region, rising awareness of home healthcare, and increasing need for affordable healthcare delivery systems are expected to drive the growth of this market in Asia.

Over the next five years, LPI(LP Information) projects that Home Health Care will register a xx% CAGR in terms of revenue, reach US\$ xx million by 2023, from US\$ xx million in 2017.


This report presents a comprehensive overview, market shares and growth opportunities of Home Health Care market by product type, application, key companies and key regions.

To calculate the market size, LP Information considers value generated from the sales of the following segments:





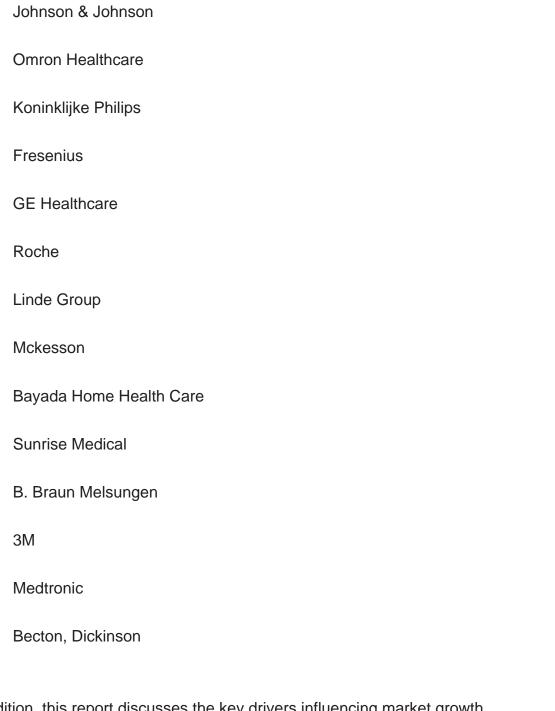




The report also presents the market competition landscape and a corresponding detailed analysis of the major players in the market. The key players covered in this report:

Abbott





In addition, this report discusses the key drivers influencing market growth, opportunities, the challenges and the risks faced by key players and the market as a whole. It also analyzes key emerging trends and their impact on present and future development.

Research objectives

To study and analyze the global Home Health Care market size by key regions/countries, product type and application, history data from 2013 to 2017,



and forecast to 2023.

To understand the structure of Home Health Care market by identifying its various subsegments.

Focuses on the key global Home Health Care players, to define, describe and analyze the value, market share, market competition landscape, SWOT analysis and development plans in next few years.

To analyze the Home Health Care with respect to individual growth trends, future prospects, and their contribution to the total market.

To share detailed information about the key factors influencing the growth of the market (growth potential, opportunities, drivers, industry-specific challenges and risks).

To project the size of Home Health Care submarkets, with respect to key regions (along with their respective key countries).

To analyze competitive developments such as expansions, agreements, new product launches and acquisitions in the market.

To strategically profile the key players and comprehensively analyze their growth strategies.



Contents

1 SCOPE OF THE REPORT

- 1.1 Market Introduction
- 1.2 Research Objectives
- 1.3 Years Considered
- 1.4 Market Research Methodology
- 1.5 Economic Indicators
- 1.6 Currency Considered

2 EXECUTIVE SUMMARY

- 2.1 World Market Overview
 - 2.1.1 Global Home Health Care Market Size 2013-2023
 - 2.1.2 Home Health Care Market Size CAGR by Region
- 2.2 Home Health Care Segment by Type
 - 2.2.1 Home Telehealth Monitoring Devices
 - 2.2.2 Home Telehealth Services
 - 2.2.3 Telehealth Software Solutions
- 2.3 Home Health Care Market Size by Type
 - 2.3.1 Global Home Health Care Market Size Market Share by Type (2013-2018)
 - 2.3.2 Global Home Health Care Market Size Growth Rate by Type (2013-2018)
- 2.4 Home Health Care Segment by Application
 - 2.4.1 Diagnostics and Monitoring
 - 2.4.2 Therapeutics
 - 2.4.3 Care and Rehabilitation
 - 2.4.4 Others
- 2.5 Home Health Care Market Size by Application
 - 2.5.1 Global Home Health Care Market Size Market Share by Application (2013-2018)
 - 2.5.2 Global Home Health Care Market Size Growth Rate by Application (2013-2018)

3 GLOBAL HOME HEALTH CARE BY PLAYERS

- 3.1 Global Home Health Care Market Size Market Share by Players
 - 3.1.1 Global Home Health Care Market Size by Players (2016-2018)
 - 3.1.2 Global Home Health Care Market Size Market Share by Players (2016-2018)
- 3.2 Global Home Health Care Key Players Head office and Products Offered
- 3.3 Market Concentration Rate Analysis



- 3.3.1 Competition Landscape Analysis
- 3.3.2 Concentration Ratio (CR3, CR5 and CR10) (2016-2018)
- 3.4 New Products and Potential Entrants
- 3.5 Mergers & Acquisitions, Expansion

4 HOME HEALTH CARE BY REGIONS

- 4.1 Home Health Care Market Size by Regions
- 4.2 Americas Home Health Care Market Size Growth
- 4.3 APAC Home Health Care Market Size Growth
- 4.4 Europe Home Health Care Market Size Growth
- 4.5 Middle East & Africa Home Health Care Market Size Growth

5 AMERICAS

- 5.1 Americas Home Health Care Market Size by Countries
- 5.2 Americas Home Health Care Market Size by Type
- 5.3 Americas Home Health Care Market Size by Application
- 5.4 United States
- 5.5 Canada
- 5.6 Mexico
- 5.7 Key Economic Indicators of Few Americas Countries

6 APAC

- 6.1 APAC Home Health Care Market Size by Countries
- 6.2 APAC Home Health Care Market Size by Type
- 6.3 APAC Home Health Care Market Size by Application
- 6.4 China
- 6.5 Japan
- 6.6 Korea
- 6.7 Southeast Asia
- 6.8 India
- 6.9 Australia
- 6.10 Key Economic Indicators of Few APAC Countries

7 EUROPE

7.1 Europe Home Health Care by Countries



- 7.2 Europe Home Health Care Market Size by Type
- 7.3 Europe Home Health Care Market Size by Application
- 7.4 Germany
- 7.5 France
- 7.6 UK
- 7.7 Italy
- 7.8 Russia
- 7.9 Spain
- 7.10 Key Economic Indicators of Few Europe Countries

8 MIDDLE EAST & AFRICA

- 8.1 Middle East & Africa Home Health Care by Countries
- 8.2 Middle East & Africa Home Health Care Market Size by Type
- 8.3 Middle East & Africa Home Health Care Market Size by Application
- 8.4 Egypt
- 8.5 South Africa
- 8.6 Israel
- 8.7 Turkey
- 8.8 GCC Countries

9 MARKET DRIVERS, CHALLENGES AND TRENDS

- 9.1 Market Drivers and Impact
 - 9.1.1 Growing Demand from Key Regions
 - 9.1.2 Growing Demand from Key Applications and Potential Industries
- 9.2 Market Challenges and Impact
- 9.3 Market Trends

10 GLOBAL HOME HEALTH CARE MARKET FORECAST

- 10.1 Global Home Health Care Market Size Forecast (2018-2023)
- 10.2 Global Home Health Care Forecast by Regions
 - 10.2.1 Global Home Health Care Forecast by Regions (2018-2023)
 - 10.2.2 Americas Market Forecast
 - 10.2.3 APAC Market Forecast
 - 10.2.4 Europe Market Forecast
- 10.2.5 Middle East & Africa Market Forecast
- 10.3 Americas Forecast by Countries



- 10.3.1 United States Market Forecast
- 10.3.2 Canada Market Forecast
- 10.3.3 Mexico Market Forecast
- 10.3.4 Brazil Market Forecast
- 10.4 APAC Forecast by Countries
 - 10.4.1 China Market Forecast
 - 10.4.2 Japan Market Forecast
 - 10.4.3 Korea Market Forecast
 - 10.4.4 Southeast Asia Market Forecast
 - 10.4.5 India Market Forecast
- 10.4.6 Australia Market Forecast
- 10.5 Europe Forecast by Countries
- 10.5.1 Germany Market Forecast
- 10.5.2 France Market Forecast
- 10.5.3 UK Market Forecast
- 10.5.4 Italy Market Forecast
- 10.5.5 Russia Market Forecast
- 10.5.6 Spain Market Forecast
- 10.6 Middle East & Africa Forecast by Countries
 - 10.6.1 Egypt Market Forecast
 - 10.6.2 South Africa Market Forecast
 - 10.6.3 Israel Market Forecast
 - 10.6.4 Turkey Market Forecast
- 10.6.5 GCC Countries Market Forecast
- 10.7 Global Home Health Care Forecast by Type
- 10.8 Global Home Health Care Forecast by Application

11 KEY PLAYERS ANALYSIS

- 11.1 Abbott
 - 11.1.1 Company Details
 - 11.1.2 Home Health Care Product Offered
- 11.1.3 Abbott Home Health Care Revenue, Gross Margin and Market Share (2016-2018)
 - 11.1.4 Main Business Overview
 - 11.1.5 Abbott News
- 11.2 Johnson & Johnson
- 11.2.1 Company Details
- 11.2.2 Home Health Care Product Offered



- 11.2.3 Johnson & Johnson Home Health Care Revenue, Gross Margin and Market Share (2016-2018)
 - 11.2.4 Main Business Overview
 - 11.2.5 Johnson & Johnson News
- 11.3 Omron Healthcare
 - 11.3.1 Company Details
 - 11.3.2 Home Health Care Product Offered
- 11.3.3 Omron Healthcare Home Health Care Revenue, Gross Margin and Market Share (2016-2018)
 - 11.3.4 Main Business Overview
 - 11.3.5 Omron Healthcare News
- 11.4 Koninklijke Philips
 - 11.4.1 Company Details
 - 11.4.2 Home Health Care Product Offered
- 11.4.3 Koninklijke Philips Home Health Care Revenue, Gross Margin and Market Share (2016-2018)
 - 11.4.4 Main Business Overview
 - 11.4.5 Koninklijke Philips News
- 11.5 Fresenius
 - 11.5.1 Company Details
 - 11.5.2 Home Health Care Product Offered
- 11.5.3 Fresenius Home Health Care Revenue, Gross Margin and Market Share (2016-2018)
 - 11.5.4 Main Business Overview
 - 11.5.5 Fresenius News
- 11.6 GE Healthcare
 - 11.6.1 Company Details
 - 11.6.2 Home Health Care Product Offered
- 11.6.3 GE Healthcare Home Health Care Revenue, Gross Margin and Market Share (2016-2018)
 - 11.6.4 Main Business Overview
 - 11.6.5 GE Healthcare News
- 11.7 Roche
 - 11.7.1 Company Details
 - 11.7.2 Home Health Care Product Offered
- 11.7.3 Roche Home Health Care Revenue, Gross Margin and Market Share (2016-2018)
 - 11.7.4 Main Business Overview
 - 11.7.5 Roche News



- 11.8 Linde Group
 - 11.8.1 Company Details
 - 11.8.2 Home Health Care Product Offered
- 11.8.3 Linde Group Home Health Care Revenue, Gross Margin and Market Share (2016-2018)
 - 11.8.4 Main Business Overview
 - 11.8.5 Linde Group News
- 11.9 Mckesson
 - 11.9.1 Company Details
 - 11.9.2 Home Health Care Product Offered
- 11.9.3 Mckesson Home Health Care Revenue, Gross Margin and Market Share (2016-2018)
 - 11.9.4 Main Business Overview
 - 11.9.5 Mckesson News
- 11.10 Bayada Home Health Care
 - 11.10.1 Company Details
 - 11.10.2 Home Health Care Product Offered
- 11.10.3 Bayada Home Health Care Home Health Care Revenue, Gross Margin and Market Share (2016-2018)
 - 11.10.4 Main Business Overview
 - 11.10.5 Bayada Home Health Care News
- 11.11 Sunrise Medical
- 11.12 B. Braun Melsungen
- 11.13 3M
- 11.14 Medtronic
- 11.15 Becton, Dickinson

12 RESEARCH FINDINGS AND CONCLUSION



List Of Tables

LIST OF TABLES AND FIGURES

Table Product Specifications of Home Health Care

Figure Home Health Care Report Years Considered

Figure Market Research Methodology

Figure Global Home Health Care Market Size Growth Rate 2013-2023 (\$ Millions)

Table Home Health Care Market Size CAGR by Region 2013-2023 (\$ Millions)

Table Major Players of Home Telehealth Monitoring Devices

Table Major Players of Home Telehealth Services

Table Major Players of Telehealth Software Solutions

Table Market Size by Type (2013-2018) (\$ Millions)

Table Global Home Health Care Market Size Market Share by Type (2013-2018)

Figure Global Home Health Care Market Size Market Share by Type (2013-2018)

Figure Global Home Telehealth Monitoring Devices Market Size Growth Rate

Figure Global Home Telehealth Services Market Size Growth Rate

Figure Global Telehealth Software Solutions Market Size Growth Rate

Figure Home Health Care Consumed in Diagnostics and Monitoring

Figure Global Home Health Care Market: Diagnostics and Monitoring (2013-2018) (\$ Millions)

Figure Global Diagnostics and Monitoring YoY Growth (\$ Millions)

Figure Home Health Care Consumed in Therapeutics

Figure Global Home Health Care Market: Therapeutics (2013-2018) (\$ Millions)

Figure Global Therapeutics YoY Growth (\$ Millions)

Figure Home Health Care Consumed in Care and Rehabilitation

Figure Global Home Health Care Market: Care and Rehabilitation (2013-2018) (\$ Millions)

Figure Global Care and Rehabilitation YoY Growth (\$ Millions)

Figure Home Health Care Consumed in Others

Figure Global Home Health Care Market: Others (2013-2018) (\$ Millions)

Figure Global Others YoY Growth (\$ Millions)

Table Global Home Health Care Market Size by Application (2013-2018) (\$ Millions)

Table Global Home Health Care Market Size Market Share by Application (2013-2018)

Figure Global Home Health Care Market Size Market Share by Application (2013-2018)

Figure Global Home Health Care Market Size in Diagnostics and Monitoring Growth

Rate

Figure Global Home Health Care Market Size in Therapeutics Growth Rate

Figure Global Home Health Care Market Size in Care and Rehabilitation Growth Rate



Figure Global Home Health Care Market Size in Others Growth Rate Table Global Home Health Care Revenue by Players (2016-2018) (\$ Millions) Table Global Home Health Care Revenue Market Share by Players (2016-2018) Figure Global Home Health Care Revenue Market Share by Players in 2017 Table Global Home Health Care Key Players Head office and Products Offered Table Home Health Care Concentration Ratio (CR3, CR5 and CR10) (2016-2018) Table Global Home Health Care Market Size by Regions 2013-2018 (\$ Millions) Table Global Home Health Care Market Size Market Share by Regions 2013-2018 Figure Global Home Health Care Market Size Market Share by Regions 2013-2018 Figure Americas Home Health Care Market Size 2013-2018 (\$ Millions) Figure APAC Home Health Care Market Size 2013-2018 (\$ Millions) Figure Europe Home Health Care Market Size 2013-2018 (\$ Millions) Figure Middle East & Africa Home Health Care Market Size 2013-2018 (\$ Millions) Table Americas Home Health Care Market Size by Countries (2013-2018) (\$ Millions) Table Americas Home Health Care Market Size Market Share by Countries (2013-2018) Figure Americas Home Health Care Market Size Market Share by Countries in 2017 Table Americas Home Health Care Market Size by Type (2013-2018) (\$ Millions) Table Americas Home Health Care Market Size Market Share by Type (2013-2018) Figure Americas Home Health Care Market Size Market Share by Type in 2017 Table Americas Home Health Care Market Size by Application (2013-2018) (\$ Millions) Table Americas Home Health Care Market Size Market Share by Application (2013-2018)Figure Americas Home Health Care Market Size Market Share by Application in 2017

Figure United States Home Health Care Market Size Growth 2013-2018 (\$ Millions) Figure Canada Home Health Care Market Size Growth 2013-2018 (\$ Millions) Figure Mexico Home Health Care Market Size Growth 2013-2018 (\$ Millions) Table APAC Home Health Care Market Size by Countries (2013-2018) (\$ Millions) Table APAC Home Health Care Market Size Market Share by Countries (2013-2018) Figure APAC Home Health Care Market Size Market Share by Countries in 2017 Table APAC Home Health Care Market Size by Type (2013-2018) (\$ Millions) Table APAC Home Health Care Market Size Market Share by Type (2013-2018) Figure APAC Home Health Care Market Size Market Share by Type in 2017 Table APAC Home Health Care Market Size by Application (2013-2018) (\$ Millions) Table APAC Home Health Care Market Size Market Share by Application (2013-2018) Figure APAC Home Health Care Market Size Market Share by Application in 2017 Figure China Home Health Care Market Size Growth 2013-2018 (\$ Millions) Figure Japan Home Health Care Market Size Growth 2013-2018 (\$ Millions) Figure Korea Home Health Care Market Size Growth 2013-2018 (\$ Millions) Figure Southeast Asia Home Health Care Market Size Growth 2013-2018 (\$ Millions)



Figure India Home Health Care Market Size Growth 2013-2018 (\$ Millions)

Figure Australia Home Health Care Market Size Growth 2013-2018 (\$ Millions)

Table Europe Home Health Care Market Size by Countries (2013-2018) (\$ Millions)

Table Europe Home Health Care Market Size Market Share by Countries (2013-2018)

Figure Europe Home Health Care Market Size Market Share by Countries in 2017

Table Europe Home Health Care Market Size by Type (2013-2018) (\$ Millions)

Table Europe Home Health Care Market Size Market Share by Type (2013-2018)

Figure Europe Home Health Care Market Size Market Share by Type in 2017

Table Europe Home Health Care Market Size by Application (2013-2018) (\$ Millions)

Table Europe Home Health Care Market Size Market Share by Application (2013-2018)

Figure Europe Home Health Care Market Size Market Share by Application in 2017

Figure Germany Home Health Care Market Size Growth 2013-2018 (\$ Millions)

Figure France Home Health Care Market Size Growth 2013-2018 (\$ Millions)

Figure UK Home Health Care Market Size Growth 2013-2018 (\$ Millions)

Figure Italy Home Health Care Market Size Growth 2013-2018 (\$ Millions)

Figure Russia Home Health Care Market Size Growth 2013-2018 (\$ Millions)

Figure Spain Home Health Care Market Size Growth 2013-2018 (\$ Millions)

Table Middle East & Africa Home Health Care Market Size by Countries (2013-2018) (\$ Millions)

Table Middle East & Africa Home Health Care Market Size Market Share by Countries (2013-2018)

Figure Middle East & Africa Home Health Care Market Size Market Share by Countries in 2017

Table Middle East & Africa Home Health Care Market Size by Type (2013-2018) (\$ Millions)

Table Middle East & Africa Home Health Care Market Size Market Share by Type (2013-2018)

Figure Middle East & Africa Home Health Care Market Size Market Share by Type in 2017

Table Middle East & Africa Home Health Care Market Size by Application (2013-2018) (\$ Millions)

Table Middle East & Africa Home Health Care Market Size Market Share by Application (2013-2018)

Figure Middle East & Africa Home Health Care Market Size Market Share by Application in 2017

Figure Egypt Home Health Care Market Size Growth 2013-2018 (\$ Millions)

Figure South Africa Home Health Care Market Size Growth 2013-2018 (\$ Millions)

Figure Israel Home Health Care Market Size Growth 2013-2018 (\$ Millions)

Figure Turkey Home Health Care Market Size Growth 2013-2018 (\$ Millions)



Figure GCC Countries Home Health Care Market Size Growth 2013-2018 (\$ Millions)

Figure Global Home Health Care arket Size Forecast (2018-2023) (\$ Millions)

Table Global Home Health Care Market Size Forecast by Regions (2018-2023) (\$ Millions)

Table Global Home Health Care Market Size Market Share Forecast by Regions

Figure Americas Home Health Care Market Size 2018-2023 (\$ Millions)

Figure APAC Home Health Care Market Size 2018-2023 (\$ Millions)

Figure Europe Home Health Care Market Size 2018-2023 (\$ Millions)

Figure Middle East & Africa Home Health Care Market Size 2018-2023 (\$ Millions)

Figure United States Home Health Care Market Size 2018-2023 (\$ Millions)

Figure Canada Home Health Care Market Size 2018-2023 (\$ Millions)

Figure Mexico Home Health Care Market Size 2018-2023 (\$ Millions)

Figure Brazil Home Health Care Market Size 2018-2023 (\$ Millions)

Figure China Home Health Care Market Size 2018-2023 (\$ Millions)

Figure Japan Home Health Care Market Size 2018-2023 (\$ Millions)

Figure Korea Home Health Care Market Size 2018-2023 (\$ Millions)

Figure Southeast Asia Home Health Care Market Size 2018-2023 (\$ Millions)

Figure India Home Health Care Market Size 2018-2023 (\$ Millions)

Figure Australia Home Health Care Market Size 2018-2023 (\$ Millions)

Figure Germany Home Health Care Market Size 2018-2023 (\$ Millions)

Figure France Home Health Care Market Size 2018-2023 (\$ Millions)

Figure UK Home Health Care Market Size 2018-2023 (\$ Millions)

Figure Italy Home Health Care Market Size 2018-2023 (\$ Millions)

Figure Russia Home Health Care Market Size 2018-2023 (\$ Millions)

Figure Spain Home Health Care Market Size 2018-2023 (\$ Millions)

Figure Egypt Home Health Care Market Size 2018-2023 (\$ Millions)

Figure South Africa Home Health Care Market Size 2018-2023 (\$ Millions)

Figure Israel Home Health Care Market Size 2018-2023 (\$ Millions)

Figure Turkey Home Health Care Market Size 2018-2023 (\$ Millions)

Figure GCC Countries Home Health Care Market Size 2018-2023 (\$ Millions)

Table Global Home Health Care Market Size Forecast by Type (2018-2023) (\$ Millions)

Table Global Home Health Care Market Size Market Share Forecast by Type (2018-2023)

Table Global Home Health Care Market Size Forecast by Application (2018-2023) (\$ Millions)

Table Global Home Health Care Market Size Market Share Forecast by Application (2018-2023)

Table Abbott Basic Information, Head Office, Major Market Areas and Its Competitors Table Abbott Home Health Care Revenue and Gross Margin (2016-2018)



Figure Abbott Home Health Care Market Share (2016-2018)

Table Johnson & Johnson Basic Information, Head Office, Major Market Areas and Its Competitors

Table Johnson & Johnson Home Health Care Revenue and Gross Margin (2016-2018) Figure Johnson & Johnson Home Health Care Market Share (2016-2018)

Table Omron Healthcare Basic Information, Head Office, Major Market Areas and Its Competitors

Table Omron Healthcare Home Health Care Revenue and Gross Margin (2016-2018) Figure Omron Healthcare Home Health Care Market Share (2016-2018)

Table Koninklijke Philips Basic Information, Head Office, Major Market Areas and Its Competitors

Table Koninklijke Philips Home Health Care Revenue and Gross Margin (2016-2018)

Figure Koninklijke Philips Home Health Care Market Share (2016-2018)

Table Fresenius Basic Information, Head Office, Major Market Areas and Its Competitors

Table Fresenius Home Health Care Revenue and Gross Margin (2016-2018)

Figure Fresenius Home Health Care Market Share (2016-2018)

Table GE Healthcare Basic Information, Head Office, Major Market Areas and Its Competitors

Table GE Healthcare Home Health Care Revenue and Gross Margin (2016-2018)

Figure GE Healthcare Home Health Care Market Share (2016-2018)

Table Roche Basic Information, Head Office, Major Market Areas and Its Competitors

Table Roche Home Health Care Revenue and Gross Margin (2016-2018)

Figure Roche Home Health Care Market Share (2016-2018)

Table Linde Group Basic Information, Head Office, Major Market Areas and Its Competitors

Table Linde Group Home Health Care Revenue and Gross Margin (2016-2018)

Figure Linde Group Home Health Care Market Share (2016-2018)

Table Mckesson Basic Information, Head Office, Major Market Areas and Its Competitors

Table Mckesson Home Health Care Revenue and Gross Margin (2016-2018)

Figure Mckesson Home Health Care Market Share (2016-2018)

Table Bayada Home Health Care Basic Information, Head Office, Major Market Areas and Its Competitors

Table Bayada Home Health Care Home Health Care Revenue and Gross Margin (2016-2018)

Figure Bayada Home Health Care Home Health Care Market Share (2016-2018) Table Sunrise Medical Basic Information, Head Office, Major Market Areas and Its Competitors



Table B. Braun Melsungen Basic Information, Head Office, Major Market Areas and Its Competitors

Table 3M Basic Information, Head Office, Major Market Areas and Its Competitors Table Medtronic Basic Information, Head Office, Major Market Areas and Its Competitors

Table Becton, Dickinson Basic Information, Head Office, Major Market Areas and Its Competitors



I would like to order

Product name: 2018-2023 Global Home Health Care Market Report (Status and Outlook)

Product link: https://marketpublishers.com/r/26722140A7DEN.html

Price: US\$ 4,660.00 (Single User License / Electronic Delivery)

If you want to order Corporate License or Hard Copy, please, contact our Customer

Service:

info@marketpublishers.com

Payment

To pay by Credit Card (Visa, MasterCard, American Express, PayPal), please, click button on product page https://marketpublishers.com/r/26722140A7DEN.html

To pay by Wire Transfer, please, fill in your contact details in the form below:

First name:	
Last name:	
Email:	
Company:	
Address:	
City:	
Zip code:	
Country:	
Tel:	
Fax:	
Your message:	
	**All fields are required
	Custumer signature

Please, note that by ordering from marketpublishers.com you are agreeing to our Terms & Conditions at https://marketpublishers.com/docs/terms.html

To place an order via fax simply print this form, fill in the information below and fax the completed form to +44 20 7900 3970