

2018-2023 Global Facial Rejuvenation Market Report (Status and Outlook)

https://marketpublishers.com/r/20406E2F0ECEN.html

Date: October 2018

Pages: 137

Price: US\$ 4,660.00 (Single User License)

ID: 20406E2F0ECEN

Abstracts

The report requires updating with new data and is sent in 48 hours after order is placed.

In this report, LP Information studies the present scenario (with the base year being 2017) and the growth prospects of global Facial Rejuvenation market for 2018-2023.

Facial rejuvenation is a combination of cosmetic procedures that are used to restore the youthful appearance to the human face.

Growth in the facial rejuvenation market is mainly driven by healthy economic growth witnessed in most countries, leading to rising in disposable income levels and lifestyle changes.

One of the more popular and competing products in this market is Botulinum.

United States and Europe have pushed the market past its boundaries to better produce new and successful non-invasive treatments over the years.

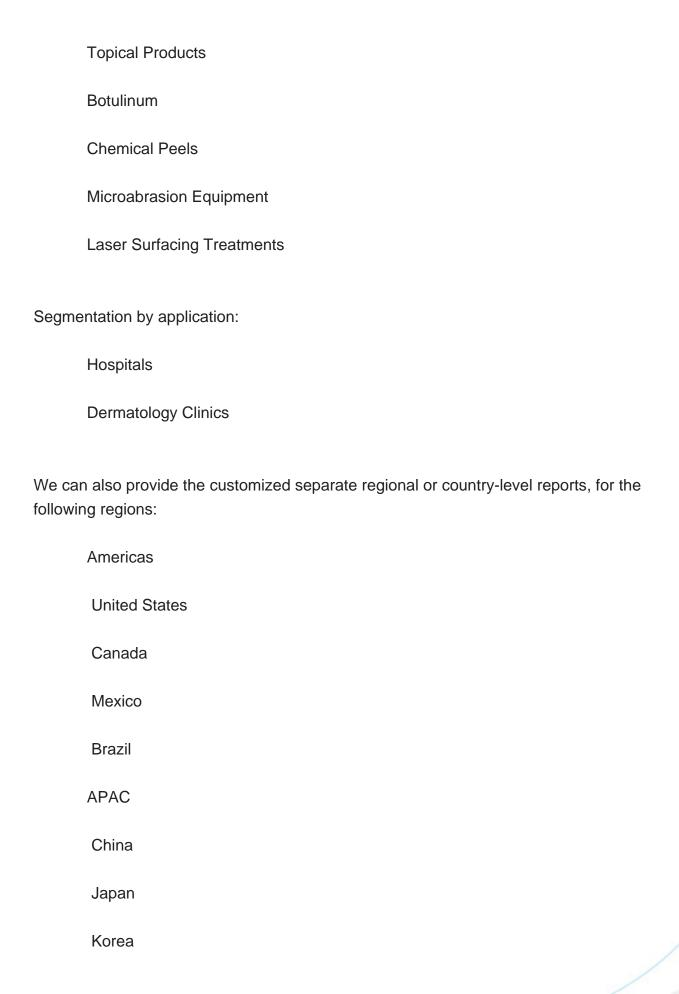
Over the next five years, LPI(LP Information) projects that Facial Rejuvenation will register a xx% CAGR in terms of revenue, reach US\$ xx million by 2023, from US\$ xx million in 2017.

This report presents a comprehensive overview, market shares and growth opportunities of Facial Rejuvenation market by product type, application, key companies and key regions.

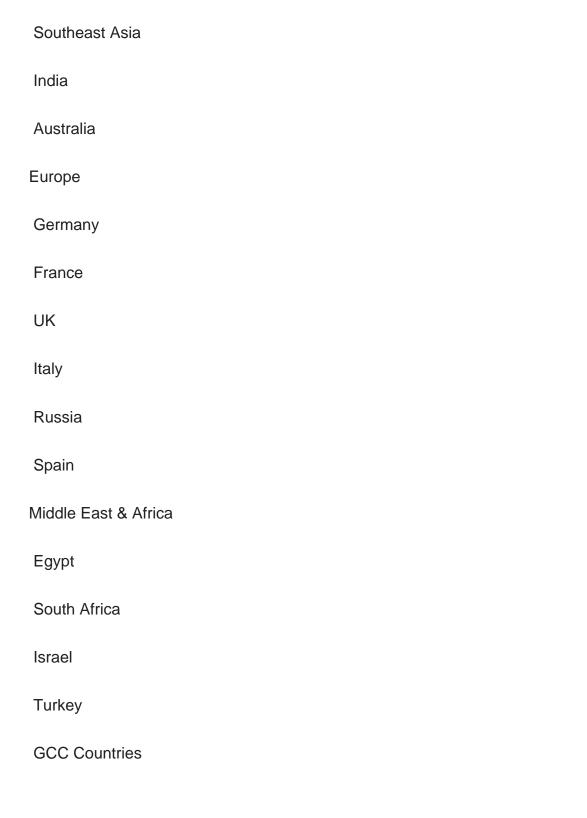
To calculate the market size, LP Information considers value generated from the sales of the following segments:

Segmentation by product type:










The report also presents the market competition landscape and a corresponding detailed analysis of the major players in the market. The key players covered in this report:

Merz Pharmaceuticals





In addition, this report discusses the key drivers influencing market growth, opportunities, the challenges and the risks faced by key players and the market as a whole. It also analyzes key emerging trends and their impact on present and future development.

Research objectives

To study and analyze the global Facial Rejuvenation market size by key regions/countries, product type and application, history data from 2013 to 2017, and forecast to 2023.

To understand the structure of Facial Rejuvenation market by identifying its various subsegments.

Focuses on the key global Facial Rejuvenation players, to define, describe and analyze the value, market share, market competition landscape, SWOT analysis



and development plans in next few years.

To analyze the Facial Rejuvenation with respect to individual growth trends, future prospects, and their contribution to the total market.

To share detailed information about the key factors influencing the growth of the market (growth potential, opportunities, drivers, industry-specific challenges and risks).

To project the size of Facial Rejuvenation submarkets, with respect to key regions (along with their respective key countries).

To analyze competitive developments such as expansions, agreements, new product launches and acquisitions in the market.

To strategically profile the key players and comprehensively analyze their growth strategies.



Contents

1 SCOPE OF THE REPORT

- 1.1 Market Introduction
- 1.2 Research Objectives
- 1.3 Years Considered
- 1.4 Market Research Methodology
- 1.5 Economic Indicators
- 1.6 Currency Considered

2 EXECUTIVE SUMMARY

- 2.1 World Market Overview
 - 2.1.1 Global Facial Rejuvenation Market Size 2013-2023
 - 2.1.2 Facial Rejuvenation Market Size CAGR by Region
- 2.2 Facial Rejuvenation Segment by Type
 - 2.2.1 Topical Products
 - 2.2.2 Botulinum
 - 2.2.3 Dermal Fillers
 - 2.2.4 Chemical Peels
 - 2.2.5 Microabrasion Equipment
 - 2.2.6 Laser Surfacing Treatments
- 2.3 Facial Rejuvenation Market Size by Type
 - 2.3.1 Global Facial Rejuvenation Market Size Market Share by Type (2013-2018)
 - 2.3.2 Global Facial Rejuvenation Market Size Growth Rate by Type (2013-2018)
- 2.4 Facial Rejuvenation Segment by Application
 - 2.4.1 Hospitals
 - 2.4.2 Dermatology Clinics
- 2.5 Facial Rejuvenation Market Size by Application
- 2.5.1 Global Facial Rejuvenation Market Size Market Share by Application (2013-2018)
- 2.5.2 Global Facial Rejuvenation Market Size Growth Rate by Application (2013-2018)

3 GLOBAL FACIAL REJUVENATION BY PLAYERS

- 3.1 Global Facial Rejuvenation Market Size Market Share by Players
 - 3.1.1 Global Facial Rejuvenation Market Size by Players (2016-2018)
 - 3.1.2 Global Facial Rejuvenation Market Size Market Share by Players (2016-2018)



- 3.2 Global Facial Rejuvenation Key Players Head office and Products Offered
- 3.3 Market Concentration Rate Analysis
 - 3.3.1 Competition Landscape Analysis
 - 3.3.2 Concentration Ratio (CR3, CR5 and CR10) (2016-2018)
- 3.4 New Products and Potential Entrants
- 3.5 Mergers & Acquisitions, Expansion

4 FACIAL REJUVENATION BY REGIONS

- 4.1 Facial Rejuvenation Market Size by Regions
- 4.2 Americas Facial Rejuvenation Market Size Growth
- 4.3 APAC Facial Rejuvenation Market Size Growth
- 4.4 Europe Facial Rejuvenation Market Size Growth
- 4.5 Middle East & Africa Facial Rejuvenation Market Size Growth

5 AMERICAS

- 5.1 Americas Facial Rejuvenation Market Size by Countries
- 5.2 Americas Facial Rejuvenation Market Size by Type
- 5.3 Americas Facial Rejuvenation Market Size by Application
- 5.4 United States
- 5.5 Canada
- 5.6 Mexico
- 5.7 Key Economic Indicators of Few Americas Countries

6 APAC

- 6.1 APAC Facial Rejuvenation Market Size by Countries
- 6.2 APAC Facial Rejuvenation Market Size by Type
- 6.3 APAC Facial Rejuvenation Market Size by Application
- 6.4 China
- 6.5 Japan
- 6.6 Korea
- 6.7 Southeast Asia
- 6.8 India
- 6.9 Australia
- 6.10 Key Economic Indicators of Few APAC Countries

7 EUROPE



- 7.1 Europe Facial Rejuvenation by Countries
- 7.2 Europe Facial Rejuvenation Market Size by Type
- 7.3 Europe Facial Rejuvenation Market Size by Application
- 7.4 Germany
- 7.5 France
- 7.6 UK
- 7.7 Italy
- 7.8 Russia
- 7.9 Spain
- 7.10 Key Economic Indicators of Few Europe Countries

8 MIDDLE EAST & AFRICA

- 8.1 Middle East & Africa Facial Rejuvenation by Countries
- 8.2 Middle East & Africa Facial Rejuvenation Market Size by Type
- 8.3 Middle East & Africa Facial Rejuvenation Market Size by Application
- 8.4 Egypt
- 8.5 South Africa
- 8.6 Israel
- 8.7 Turkey
- 8.8 GCC Countries

9 MARKET DRIVERS, CHALLENGES AND TRENDS

- 9.1 Market Drivers and Impact
 - 9.1.1 Growing Demand from Key Regions
 - 9.1.2 Growing Demand from Key Applications and Potential Industries
- 9.2 Market Challenges and Impact
- 9.3 Market Trends

10 GLOBAL FACIAL REJUVENATION MARKET FORECAST

- 10.1 Global Facial Rejuvenation Market Size Forecast (2018-2023)
- 10.2 Global Facial Rejuvenation Forecast by Regions
- 10.2.1 Global Facial Rejuvenation Forecast by Regions (2018-2023)
- 10.2.2 Americas Market Forecast
- 10.2.3 APAC Market Forecast
- 10.2.4 Europe Market Forecast



- 10.2.5 Middle East & Africa Market Forecast
- 10.3 Americas Forecast by Countries
 - 10.3.1 United States Market Forecast
 - 10.3.2 Canada Market Forecast
 - 10.3.3 Mexico Market Forecast
- 10.3.4 Brazil Market Forecast
- 10.4 APAC Forecast by Countries
 - 10.4.1 China Market Forecast
 - 10.4.2 Japan Market Forecast
 - 10.4.3 Korea Market Forecast
 - 10.4.4 Southeast Asia Market Forecast
 - 10.4.5 India Market Forecast
 - 10.4.6 Australia Market Forecast
- 10.5 Europe Forecast by Countries
- 10.5.1 Germany Market Forecast
- 10.5.2 France Market Forecast
- 10.5.3 UK Market Forecast
- 10.5.4 Italy Market Forecast
- 10.5.5 Russia Market Forecast
- 10.5.6 Spain Market Forecast
- 10.6 Middle East & Africa Forecast by Countries
 - 10.6.1 Egypt Market Forecast
 - 10.6.2 South Africa Market Forecast
 - 10.6.3 Israel Market Forecast
 - 10.6.4 Turkey Market Forecast
 - 10.6.5 GCC Countries Market Forecast
- 10.7 Global Facial Rejuvenation Forecast by Type
- 10.8 Global Facial Rejuvenation Forecast by Application

11 KEY PLAYERS ANALYSIS

- 11.1 Merz Pharmaceuticals
 - 11.1.1 Company Details
 - 11.1.2 Facial Rejuvenation Product Offered
- 11.1.3 Merz Pharmaceuticals Facial Rejuvenation Revenue, Gross Margin and Market Share (2016-2018)
 - 11.1.4 Main Business Overview
 - 11.1.5 Merz Pharmaceuticals News
- 11.2 Lumenis



- 11.2.1 Company Details
- 11.2.2 Facial Rejuvenation Product Offered
- 11.2.3 Lumenis Facial Rejuvenation Revenue, Gross Margin and Market Share (2016-2018)
 - 11.2.4 Main Business Overview
 - 11.2.5 Lumenis News
- 11.3 Revance Therapeutics
 - 11.3.1 Company Details
 - 11.3.2 Facial Rejuvenation Product Offered
- 11.3.3 Revance Therapeutics Facial Rejuvenation Revenue, Gross Margin and Market Share (2016-2018)
 - 11.3.4 Main Business Overview
 - 11.3.5 Revance Therapeutics News
- 11.4 Biopolymer
 - 11.4.1 Company Details
 - 11.4.2 Facial Rejuvenation Product Offered
- 11.4.3 Biopolymer Facial Rejuvenation Revenue, Gross Margin and Market Share (2016-2018)
 - 11.4.4 Main Business Overview
 - 11.4.5 Biopolymer News
- 11.5 Speciality European Pharma
 - 11.5.1 Company Details
 - 11.5.2 Facial Rejuvenation Product Offered
- 11.5.3 Speciality European Pharma Facial Rejuvenation Revenue, Gross Margin and Market Share (2016-2018)
 - 11.5.4 Main Business Overview
 - 11.5.5 Speciality European Pharma News
- 11.6 Mentor Worldwide
 - 11.6.1 Company Details
 - 11.6.2 Facial Rejuvenation Product Offered
- 11.6.3 Mentor Worldwide Facial Rejuvenation Revenue, Gross Margin and Market Share (2016-2018)
 - 11.6.4 Main Business Overview
 - 11.6.5 Mentor Worldwide News
- 11.7 Alma Lasers
 - 11.7.1 Company Details
- 11.7.2 Facial Rejuvenation Product Offered
- 11.7.3 Alma Lasers Facial Rejuvenation Revenue, Gross Margin and Market Share (2016-2018)



- 11.7.4 Main Business Overview
- 11.7.5 Alma Lasers News
- 11.8 Anika Therapeutics
 - 11.8.1 Company Details
 - 11.8.2 Facial Rejuvenation Product Offered
- 11.8.3 Anika Therapeutics Facial Rejuvenation Revenue, Gross Margin and Market Share (2016-2018)
 - 11.8.4 Main Business Overview
 - 11.8.5 Anika Therapeutics News
- 11.9 Contura
 - 11.9.1 Company Details
 - 11.9.2 Facial Rejuvenation Product Offered
- 11.9.3 Contura Facial Rejuvenation Revenue, Gross Margin and Market Share (2016-2018)
 - 11.9.4 Main Business Overview
 - 11.9.5 Contura News
- 11.10 Cynosure
 - 11.10.1 Company Details
 - 11.10.2 Facial Rejuvenation Product Offered
- 11.10.3 Cynosure Facial Rejuvenation Revenue, Gross Margin and Market Share (2016-2018)
 - 11.10.4 Main Business Overview
 - 11.10.5 Cynosure News
- 11.11 Fibrocell
- 11.12 Galderma

12 RESEARCH FINDINGS AND CONCLUSION



List Of Tables

LIST OF TABLES AND FIGURES

Table Product Specifications of Facial Rejuvenation

Figure Facial Rejuvenation Report Years Considered

Figure Market Research Methodology

Figure Global Facial Rejuvenation Market Size Growth Rate 2013-2023 (\$ Millions)

Table Facial Rejuvenation Market Size CAGR by Region 2013-2023 (\$ Millions)

Table Major Players of Topical Products

Table Major Players of Botulinum

Table Major Players of Dermal Fillers

Table Major Players of Chemical Peels

Table Major Players of Microabrasion Equipment

Table Major Players of Laser Surfacing Treatments

Table Market Size by Type (2013-2018) (\$ Millions)

Table Global Facial Rejuvenation Market Size Market Share by Type (2013-2018)

Figure Global Facial Rejuvenation Market Size Market Share by Type (2013-2018)

Figure Global Topical Products Market Size Growth Rate

Figure Global Botulinum Market Size Growth Rate

Figure Global Dermal Fillers Market Size Growth Rate

Figure Global Chemical Peels Market Size Growth Rate

Figure Global Microabrasion Equipment Market Size Growth Rate

Figure Global Laser Surfacing Treatments Market Size Growth Rate

Figure Facial Rejuvenation Consumed in Hospitals

Figure Global Facial Rejuvenation Market: Hospitals (2013-2018) (\$ Millions)

Figure Global Hospitals YoY Growth (\$ Millions)

Figure Facial Rejuvenation Consumed in Dermatology Clinics

Figure Global Facial Rejuvenation Market: Dermatology Clinics (2013-2018) (\$ Millions)

Figure Global Dermatology Clinics YoY Growth (\$ Millions)

Table Global Facial Rejuvenation Market Size by Application (2013-2018) (\$ Millions)

Table Global Facial Rejuvenation Market Size Market Share by Application (2013-2018)

Figure Global Facial Rejuvenation Market Size Market Share by Application (2013-2018)

Figure Global Facial Rejuvenation Market Size in Hospitals Growth Rate

Figure Global Facial Rejuvenation Market Size in Dermatology Clinics Growth Rate

Table Global Facial Rejuvenation Revenue by Players (2016-2018) (\$ Millions)

Table Global Facial Rejuvenation Revenue Market Share by Players (2016-2018)

Figure Global Facial Rejuvenation Revenue Market Share by Players in 2017



Table Global Facial Rejuvenation Key Players Head office and Products Offered
Table Facial Rejuvenation Concentration Ratio (CR3, CR5 and CR10) (2016-2018)
Table Global Facial Rejuvenation Market Size by Regions 2013-2018 (\$ Millions)
Table Global Facial Rejuvenation Market Size Market Share by Regions 2013-2018
Figure Global Facial Rejuvenation Market Size Market Share by Regions 2013-2018
Figure Americas Facial Rejuvenation Market Size 2013-2018 (\$ Millions)
Figure APAC Facial Rejuvenation Market Size 2013-2018 (\$ Millions)
Figure Europe Facial Rejuvenation Market Size 2013-2018 (\$ Millions)
Figure Middle East & Africa Facial Rejuvenation Market Size 2013-2018 (\$ Millions)
Table Americas Facial Rejuvenation Market Size by Countries (2013-2018) (\$ Millions)
Table Americas Facial Rejuvenation Market Size Market Share by Countries (2013-2018)

Figure Americas Facial Rejuvenation Market Size Market Share by Countries in 2017 Table Americas Facial Rejuvenation Market Size by Type (2013-2018) (\$ Millions) Table Americas Facial Rejuvenation Market Size Market Share by Type (2013-2018) Figure Americas Facial Rejuvenation Market Size Market Share by Type in 2017 Table Americas Facial Rejuvenation Market Size by Application (2013-2018) (\$ Millions) Table Americas Facial Rejuvenation Market Size Market Share by Application (2013-2018)

Figure Americas Facial Rejuvenation Market Size Market Share by Application in 2017 Figure United States Facial Rejuvenation Market Size Growth 2013-2018 (\$ Millions) Figure Canada Facial Rejuvenation Market Size Growth 2013-2018 (\$ Millions) Figure Mexico Facial Rejuvenation Market Size Growth 2013-2018 (\$ Millions) Table APAC Facial Rejuvenation Market Size by Countries (2013-2018) (\$ Millions) Table APAC Facial Rejuvenation Market Size Market Share by Countries (2013-2018) Figure APAC Facial Rejuvenation Market Size Market Share by Countries in 2017 Table APAC Facial Rejuvenation Market Size by Type (2013-2018) (\$ Millions) Table APAC Facial Rejuvenation Market Size Market Share by Type (2013-2018) Figure APAC Facial Rejuvenation Market Size Market Share by Type in 2017 Table APAC Facial Rejuvenation Market Size by Application (2013-2018) (\$ Millions) Table APAC Facial Rejuvenation Market Size Market Share by Application (2013-2018) Figure APAC Facial Rejuvenation Market Size Market Share by Application in 2017 Figure China Facial Rejuvenation Market Size Growth 2013-2018 (\$ Millions) Figure Japan Facial Rejuvenation Market Size Growth 2013-2018 (\$ Millions) Figure Korea Facial Rejuvenation Market Size Growth 2013-2018 (\$ Millions) Figure Southeast Asia Facial Rejuvenation Market Size Growth 2013-2018 (\$ Millions) Figure India Facial Rejuvenation Market Size Growth 2013-2018 (\$ Millions) Figure Australia Facial Rejuvenation Market Size Growth 2013-2018 (\$ Millions) Table Europe Facial Rejuvenation Market Size by Countries (2013-2018) (\$ Millions)



Table Europe Facial Rejuvenation Market Size Market Share by Countries (2013-2018) Figure Europe Facial Rejuvenation Market Size Market Share by Countries in 2017 Table Europe Facial Rejuvenation Market Size by Type (2013-2018) (\$ Millions) Table Europe Facial Rejuvenation Market Size Market Share by Type (2013-2018) Figure Europe Facial Rejuvenation Market Size Market Share by Type in 2017 Table Europe Facial Rejuvenation Market Size by Application (2013-2018) (\$ Millions) Table Europe Facial Rejuvenation Market Size Market Share by Application (2013-2018)

Figure Europe Facial Rejuvenation Market Size Market Share by Application in 2017
Figure Germany Facial Rejuvenation Market Size Growth 2013-2018 (\$ Millions)
Figure France Facial Rejuvenation Market Size Growth 2013-2018 (\$ Millions)
Figure UK Facial Rejuvenation Market Size Growth 2013-2018 (\$ Millions)
Figure Italy Facial Rejuvenation Market Size Growth 2013-2018 (\$ Millions)
Figure Russia Facial Rejuvenation Market Size Growth 2013-2018 (\$ Millions)
Figure Spain Facial Rejuvenation Market Size Growth 2013-2018 (\$ Millions)
Table Middle East & Africa Facial Rejuvenation Market Size by Countries (2013-2018)
(\$ Millions)

Table Middle East & Africa Facial Rejuvenation Market Size Market Share by Countries (2013-2018)

Figure Middle East & Africa Facial Rejuvenation Market Size Market Share by Countries in 2017

Table Middle East & Africa Facial Rejuvenation Market Size by Type (2013-2018) (\$ Millions)

Table Middle East & Africa Facial Rejuvenation Market Size Market Share by Type (2013-2018)

Figure Middle East & Africa Facial Rejuvenation Market Size Market Share by Type in 2017

Table Middle East & Africa Facial Rejuvenation Market Size by Application (2013-2018) (\$ Millions)

Table Middle East & Africa Facial Rejuvenation Market Size Market Share by Application (2013-2018)

Figure Middle East & Africa Facial Rejuvenation Market Size Market Share by Application in 2017

Figure Egypt Facial Rejuvenation Market Size Growth 2013-2018 (\$ Millions)

Figure South Africa Facial Rejuvenation Market Size Growth 2013-2018 (\$ Millions)

Figure Israel Facial Rejuvenation Market Size Growth 2013-2018 (\$ Millions)

Figure Turkey Facial Rejuvenation Market Size Growth 2013-2018 (\$ Millions)

Figure GCC Countries Facial Rejuvenation Market Size Growth 2013-2018 (\$ Millions)

Figure Global Facial Rejuvenation arket Size Forecast (2018-2023) (\$ Millions)



Table Global Facial Rejuvenation Market Size Forecast by Regions (2018-2023) (\$ Millions)

Table Global Facial Rejuvenation Market Size Market Share Forecast by Regions

Figure Americas Facial Rejuvenation Market Size 2018-2023 (\$ Millions)

Figure APAC Facial Rejuvenation Market Size 2018-2023 (\$ Millions)

Figure Europe Facial Rejuvenation Market Size 2018-2023 (\$ Millions)

Figure Middle East & Africa Facial Rejuvenation Market Size 2018-2023 (\$ Millions)

Figure United States Facial Rejuvenation Market Size 2018-2023 (\$ Millions)

Figure Canada Facial Rejuvenation Market Size 2018-2023 (\$ Millions)

Figure Mexico Facial Rejuvenation Market Size 2018-2023 (\$ Millions)

Figure Brazil Facial Rejuvenation Market Size 2018-2023 (\$ Millions)

Figure China Facial Rejuvenation Market Size 2018-2023 (\$ Millions)

Figure Japan Facial Rejuvenation Market Size 2018-2023 (\$ Millions)

Figure Korea Facial Rejuvenation Market Size 2018-2023 (\$ Millions)

Figure Southeast Asia Facial Rejuvenation Market Size 2018-2023 (\$ Millions)

Figure India Facial Rejuvenation Market Size 2018-2023 (\$ Millions)

Figure Australia Facial Rejuvenation Market Size 2018-2023 (\$ Millions)

Figure Germany Facial Rejuvenation Market Size 2018-2023 (\$ Millions)

Figure France Facial Rejuvenation Market Size 2018-2023 (\$ Millions)

Figure UK Facial Rejuvenation Market Size 2018-2023 (\$ Millions)

Figure Italy Facial Rejuvenation Market Size 2018-2023 (\$ Millions)

Figure Russia Facial Rejuvenation Market Size 2018-2023 (\$ Millions)

Figure Spain Facial Rejuvenation Market Size 2018-2023 (\$ Millions)

Figure Egypt Facial Rejuvenation Market Size 2018-2023 (\$ Millions)

Figure South Africa Facial Rejuvenation Market Size 2018-2023 (\$ Millions)

Figure Israel Facial Rejuvenation Market Size 2018-2023 (\$ Millions)

Figure Turkey Facial Rejuvenation Market Size 2018-2023 (\$ Millions)

Figure GCC Countries Facial Rejuvenation Market Size 2018-2023 (\$ Millions)

Table Global Facial Rejuvenation Market Size Forecast by Type (2018-2023) (\$ Millions)

Table Global Facial Rejuvenation Market Size Market Share Forecast by Type (2018-2023)

Table Global Facial Rejuvenation Market Size Forecast by Application (2018-2023) (\$ Millions)

Table Global Facial Rejuvenation Market Size Market Share Forecast by Application (2018-2023)

Table Merz Pharmaceuticals Basic Information, Head Office, Major Market Areas and Its Competitors

Table Merz Pharmaceuticals Facial Rejuvenation Revenue and Gross Margin



(2016-2018)

Figure Merz Pharmaceuticals Facial Rejuvenation Market Share (2016-2018)

Table Lumenis Basic Information, Head Office, Major Market Areas and Its Competitors

Table Lumenis Facial Rejuvenation Revenue and Gross Margin (2016-2018)

Figure Lumenis Facial Rejuvenation Market Share (2016-2018)

Table Revance Therapeutics Basic Information, Head Office, Major Market Areas and Its Competitors

Table Revance Therapeutics Facial Rejuvenation Revenue and Gross Margin (2016-2018)

Figure Revance Therapeutics Facial Rejuvenation Market Share (2016-2018)

Table Biopolymer Basic Information, Head Office, Major Market Areas and Its Competitors

Table Biopolymer Facial Rejuvenation Revenue and Gross Margin (2016-2018)

Figure Biopolymer Facial Rejuvenation Market Share (2016-2018)

Table Speciality European Pharma Basic Information, Head Office, Major Market Areas and Its Competitors

Table Speciality European Pharma Facial Rejuvenation Revenue and Gross Margin (2016-2018)

Figure Speciality European Pharma Facial Rejuvenation Market Share (2016-2018) Table Mentor Worldwide Basic Information, Head Office, Major Market Areas and Its Competitors

Table Mentor Worldwide Facial Rejuvenation Revenue and Gross Margin (2016-2018)

Figure Mentor Worldwide Facial Rejuvenation Market Share (2016-2018)

Table Alma Lasers Basic Information, Head Office, Major Market Areas and Its Competitors

Table Alma Lasers Facial Rejuvenation Revenue and Gross Margin (2016-2018)

Figure Alma Lasers Facial Rejuvenation Market Share (2016-2018)

Table Anika Therapeutics Basic Information, Head Office, Major Market Areas and Its Competitors

Table Anika Therapeutics Facial Rejuvenation Revenue and Gross Margin (2016-2018)

Figure Anika Therapeutics Facial Rejuvenation Market Share (2016-2018)

Table Contura Basic Information, Head Office, Major Market Areas and Its Competitors

Table Contura Facial Rejuvenation Revenue and Gross Margin (2016-2018)

Figure Contura Facial Rejuvenation Market Share (2016-2018)

Table Cynosure Basic Information, Head Office, Major Market Areas and Its Competitors

Table Cynosure Facial Rejuvenation Revenue and Gross Margin (2016-2018)

Figure Cynosure Facial Rejuvenation Market Share (2016-2018)

Table Fibrocell Basic Information, Head Office, Major Market Areas and Its Competitors



Table Galderma Basic Information, Head Office, Major Market Areas and Its Competitors



I would like to order

Product name: 2018-2023 Global Facial Rejuvenation Market Report (Status and Outlook)

Product link: https://marketpublishers.com/r/20406E2F0ECEN.html

Price: US\$ 4,660.00 (Single User License / Electronic Delivery)

If you want to order Corporate License or Hard Copy, please, contact our Customer

Service:

info@marketpublishers.com

Payment

To pay by Credit Card (Visa, MasterCard, American Express, PayPal), please, click button on product page https://marketpublishers.com/r/20406E2F0ECEN.html

To pay by Wire Transfer, please, fill in your contact details in the form below:

First name:	
Last name:	
Email:	
Company:	
Address:	
City:	
Zip code:	
Country:	
Tel:	
Fax:	
Your message:	
	**All fields are required
	Custumer signature

Please, note that by ordering from marketpublishers.com you are agreeing to our Terms & Conditions at https://marketpublishers.com/docs/terms.html

To place an order via fax simply print this form, fill in the information below and fax the completed form to +44 20 7900 3970