

2018-2023 Global Collapsible Metal Tubes Market Report (Status and Outlook)

https://marketpublishers.com/r/2BC578C09DDEN.html

Date: October 2018

Pages: 133

Price: US\$ 4,660.00 (Single User License)

ID: 2BC578C09DDEN

Abstracts

The report requires updating with new data and is sent in 48 hours after order is placed.

In this report, LP Information studies the present scenario (with the base year being 2017) and the growth prospects of global Collapsible Metal Tubes market for 2018-2023.

The demand of Collapsible Metal Tubes is rising due to intolerance towards plastic and plastic packaging.

Over the next five years, LPI(LP Information) projects that Collapsible Metal Tubes will register a xx% CAGR in terms of revenue, reach US\$ xx million by 2023, from US\$ xx million in 2017.

This report presents a comprehensive overview, market shares and growth opportunities of Collapsible Metal Tubes market by product type, application, key companies and key regions.

To calculate the market size, LP Information considers value generated from the sales of the following segments:

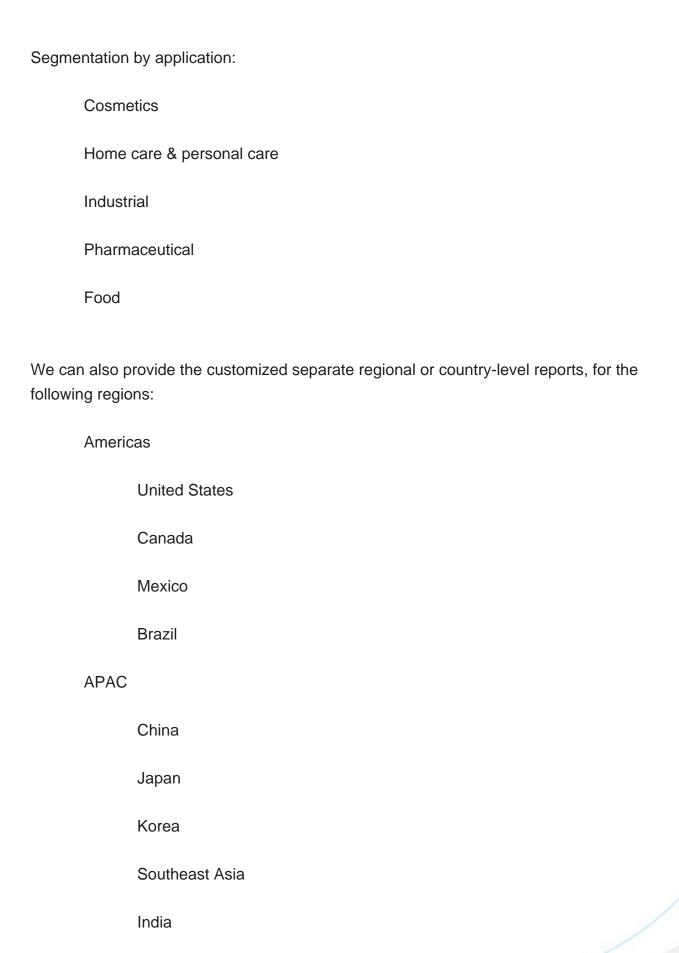
Segmentation by product type:

Stand up cap

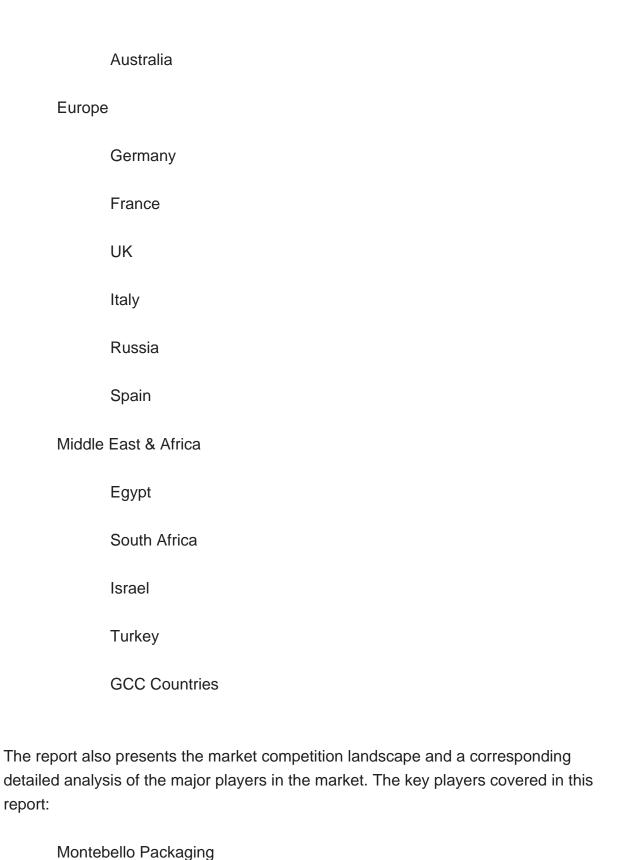
Nozzle cap

Flip top cap







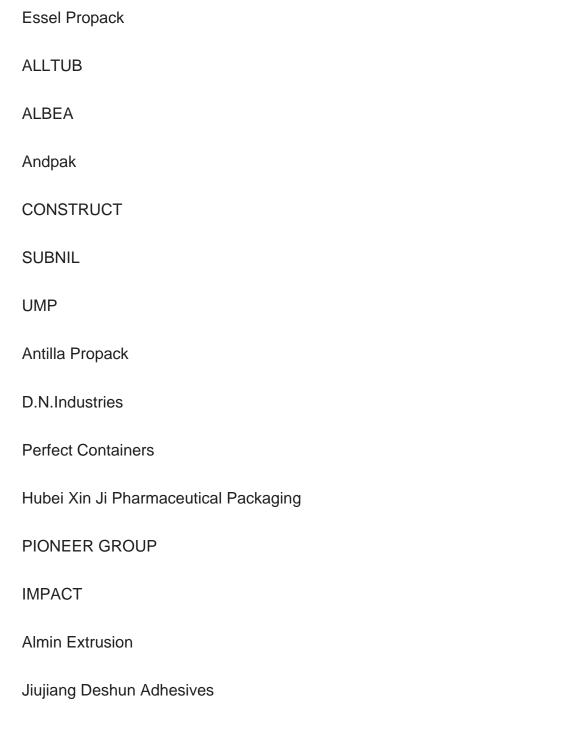


2018-2023 Global Collapsible Metal Tubes Market Report (Status and Outlook)

Adelphi Healthcare

Linhardt





In addition, this report discusses the key drivers influencing market growth, opportunities, the challenges and the risks faced by key players and the market as a whole. It also analyzes key emerging trends and their impact on present and future development.

RESEARCH OBJECTIVES



To study and analyze the global Collapsible Metal Tubes market size by key regions/countries, product type and application, history data from 2013 to 2017, and forecast to 2023.

To understand the structure of Collapsible Metal Tubes market by identifying its various subsegments.

Focuses on the key global Collapsible Metal Tubes players, to define, describe and analyze the value, market share, market competition landscape, SWOT analysis and development plans in next few years.

To analyze the Collapsible Metal Tubes with respect to individual growth trends, future prospects, and their contribution to the total market.

To share detailed information about the key factors influencing the growth of the market (growth potential, opportunities, drivers, industry-specific challenges and risks).

To project the size of Collapsible Metal Tubes submarkets, with respect to key regions (along with their respective key countries).

To analyze competitive developments such as expansions, agreements, new product launches and acquisitions in the market.

To strategically profile the key players and comprehensively analyze their growth strategies.



Contents

2018-2023 GLOBAL COLLAPSIBLE METAL TUBES MARKET REPORT (STATUS AND OUTLOOK)

1 SCOPE OF THE REPORT

- 1.1 Market Introduction
- 1.2 Research Objectives
- 1.3 Years Considered
- 1.4 Market Research Methodology
- 1.5 Economic Indicators
- 1.6 Currency Considered

2 EXECUTIVE SUMMARY

- 2.1 World Market Overview
- 2.1.1 Global Collapsible Metal Tubes Market Size 2013-2023
- 2.1.2 Collapsible Metal Tubes Market Size CAGR by Region
- 2.2 Collapsible Metal Tubes Segment by Type
 - 2.2.1 Stand up cap
 - 2.2.2 Nozzle cap
 - 2.2.3 Fez cap
 - 2.2.4 Flip top cap
- 2.3 Collapsible Metal Tubes Market Size by Type
- 2.3.1 Global Collapsible Metal Tubes Market Size Market Share by Type (2013-2018)
- 2.3.2 Global Collapsible Metal Tubes Market Size Growth Rate by Type (2013-2018)
- 2.4 Collapsible Metal Tubes Segment by Application
 - 2.4.1 Cosmetics
 - 2.4.2 Home care & personal care
 - 2.4.3 Industrial
 - 2.4.4 Pharmaceutical
 - 2.4.5 Food
- 2.5 Collapsible Metal Tubes Market Size by Application
- 2.5.1 Global Collapsible Metal Tubes Market Size Market Share by Application (2013-2018)
- 2.5.2 Global Collapsible Metal Tubes Market Size Growth Rate by Application (2013-2018)



3 GLOBAL COLLAPSIBLE METAL TUBES BY PLAYERS

- 3.1 Global Collapsible Metal Tubes Market Size Market Share by Players
 - 3.1.1 Global Collapsible Metal Tubes Market Size by Players (2016-2018)
- 3.1.2 Global Collapsible Metal Tubes Market Size Market Share by Players (2016-2018)
- 3.2 Global Collapsible Metal Tubes Key Players Head office and Products Offered
- 3.3 Market Concentration Rate Analysis
 - 3.3.1 Competition Landscape Analysis
 - 3.3.2 Concentration Ratio (CR3, CR5 and CR10) (2016-2018)
- 3.4 New Products and Potential Entrants
- 3.5 Mergers & Acquisitions, Expansion

4 COLLAPSIBLE METAL TUBES BY REGIONS

- 4.1 Collapsible Metal Tubes Market Size by Regions
- 4.2 Americas Collapsible Metal Tubes Market Size Growth
- 4.3 APAC Collapsible Metal Tubes Market Size Growth
- 4.4 Europe Collapsible Metal Tubes Market Size Growth
- 4.5 Middle East & Africa Collapsible Metal Tubes Market Size Growth

5 AMERICAS

- 5.1 Americas Collapsible Metal Tubes Market Size by Countries
- 5.2 Americas Collapsible Metal Tubes Market Size by Type
- 5.3 Americas Collapsible Metal Tubes Market Size by Application
- 5.4 United States
- 5.5 Canada
- 5.6 Mexico
- 5.7 Key Economic Indicators of Few Americas Countries

6 APAC

- 6.1 APAC Collapsible Metal Tubes Market Size by Countries
- 6.2 APAC Collapsible Metal Tubes Market Size by Type
- 6.3 APAC Collapsible Metal Tubes Market Size by Application
- 6.4 China
- 6.5 Japan
- 6.6 Korea



- 6.7 Southeast Asia
- 6.8 India
- 6.9 Australia
- 6.10 Key Economic Indicators of Few APAC Countries

7 EUROPE

- 7.1 Europe Collapsible Metal Tubes by Countries
- 7.2 Europe Collapsible Metal Tubes Market Size by Type
- 7.3 Europe Collapsible Metal Tubes Market Size by Application
- 7.4 Germany
- 7.5 France
- 7.6 UK
- 7.7 Italy
- 7.8 Russia
- 7.9 Spain
- 7.10 Key Economic Indicators of Few Europe Countries

8 MIDDLE EAST & AFRICA

- 8.1 Middle East & Africa Collapsible Metal Tubes by Countries
- 8.2 Middle East & Africa Collapsible Metal Tubes Market Size by Type
- 8.3 Middle East & Africa Collapsible Metal Tubes Market Size by Application
- 8.4 Egypt
- 8.5 South Africa
- 8.6 Israel
- 8.7 Turkey
- 8.8 GCC Countries

9 MARKET DRIVERS, CHALLENGES AND TRENDS

- 9.1 Market Drivers and Impact
 - 9.1.1 Growing Demand from Key Regions
 - 9.1.2 Growing Demand from Key Applications and Potential Industries
- 9.2 Market Challenges and Impact
- 9.3 Market Trends

10 GLOBAL COLLAPSIBLE METAL TUBES MARKET FORECAST



- 10.1 Global Collapsible Metal Tubes Market Size Forecast (2018-2023)
- 10.2 Global Collapsible Metal Tubes Forecast by Regions
 - 10.2.1 Global Collapsible Metal Tubes Forecast by Regions (2018-2023)
 - 10.2.2 Americas Market Forecast
 - 10.2.3 APAC Market Forecast
 - 10.2.4 Europe Market Forecast
- 10.2.5 Middle East & Africa Market Forecast
- 10.3 Americas Forecast by Countries
 - 10.3.1 United States Market Forecast
 - 10.3.2 Canada Market Forecast
 - 10.3.3 Mexico Market Forecast
 - 10.3.4 Brazil Market Forecast
- 10.4 APAC Forecast by Countries
- 10.4.1 China Market Forecast
- 10.4.2 Japan Market Forecast
- 10.4.3 Korea Market Forecast
- 10.4.4 Southeast Asia Market Forecast
- 10.4.5 India Market Forecast
- 10.4.6 Australia Market Forecast
- 10.5 Europe Forecast by Countries
 - 10.5.1 Germany Market Forecast
 - 10.5.2 France Market Forecast
 - 10.5.3 UK Market Forecast
 - 10.5.4 Italy Market Forecast
 - 10.5.5 Russia Market Forecast
 - 10.5.6 Spain Market Forecast
- 10.6 Middle East & Africa Forecast by Countries
 - 10.6.1 Egypt Market Forecast
 - 10.6.2 South Africa Market Forecast
 - 10.6.3 Israel Market Forecast
 - 10.6.4 Turkey Market Forecast
 - 10.6.5 GCC Countries Market Forecast
- 10.7 Global Collapsible Metal Tubes Forecast by Type
- 10.8 Global Collapsible Metal Tubes Forecast by Application

11 KEY PLAYERS ANALYSIS

- 11.1 Montebello Packaging
 - 11.1.1 Company Details



- 11.1.2 Collapsible Metal Tubes Product Offered
- 11.1.3 Montebello Packaging Collapsible Metal Tubes Revenue, Gross Margin and Market Share (2016-2018)
 - 11.1.4 Main Business Overview
 - 11.1.5 Montebello Packaging News
- 11.2 Adelphi Healthcare
 - 11.2.1 Company Details
 - 11.2.2 Collapsible Metal Tubes Product Offered
- 11.2.3 Adelphi Healthcare Collapsible Metal Tubes Revenue, Gross Margin and Market Share (2016-2018)
 - 11.2.4 Main Business Overview
 - 11.2.5 Adelphi Healthcare News
- 11.3 Linhardt
 - 11.3.1 Company Details
 - 11.3.2 Collapsible Metal Tubes Product Offered
- 11.3.3 Linhardt Collapsible Metal Tubes Revenue, Gross Margin and Market Share (2016-2018)
 - 11.3.4 Main Business Overview
 - 11.3.5 Linhardt News
- 11.4 Essel Propack
- 11.4.1 Company Details
- 11.4.2 Collapsible Metal Tubes Product Offered
- 11.4.3 Essel Propack Collapsible Metal Tubes Revenue, Gross Margin and Market Share (2016-2018)
 - 11.4.4 Main Business Overview
 - 11.4.5 Essel Propack News
- **11.5 ALLTUB**
 - 11.5.1 Company Details
 - 11.5.2 Collapsible Metal Tubes Product Offered
- 11.5.3 ALLTUB Collapsible Metal Tubes Revenue, Gross Margin and Market Share (2016-2018)
 - 11.5.4 Main Business Overview
 - 11.5.5 ALLTUB News
- **11.6 ALBEA**
 - 11.6.1 Company Details
 - 11.6.2 Collapsible Metal Tubes Product Offered
- 11.6.3 ALBEA Collapsible Metal Tubes Revenue, Gross Margin and Market Share (2016-2018)
 - 11.6.4 Main Business Overview



11.6.5 ALBEA News

- 11.7 Andpak
 - 11.7.1 Company Details
 - 11.7.2 Collapsible Metal Tubes Product Offered
- 11.7.3 Andpak Collapsible Metal Tubes Revenue, Gross Margin and Market Share (2016-2018)
 - 11.7.4 Main Business Overview
 - 11.7.5 Andpak News
- 11.8 CONSTRUCT
 - 11.8.1 Company Details
 - 11.8.2 Collapsible Metal Tubes Product Offered
- 11.8.3 CONSTRUCT Collapsible Metal Tubes Revenue, Gross Margin and Market Share (2016-2018)
 - 11.8.4 Main Business Overview
 - 11.8.5 CONSTRUCT News
- **11.9 SUBNIL**
 - 11.9.1 Company Details
 - 11.9.2 Collapsible Metal Tubes Product Offered
- 11.9.3 SUBNIL Collapsible Metal Tubes Revenue, Gross Margin and Market Share (2016-2018)
 - 11.9.4 Main Business Overview
 - 11.9.5 SUBNIL News
- 11.10 UMP
 - 11.10.1 Company Details
 - 11.10.2 Collapsible Metal Tubes Product Offered
- 11.10.3 UMP Collapsible Metal Tubes Revenue, Gross Margin and Market Share (2016-2018)
 - 11.10.4 Main Business Overview
 - 11.10.5 UMP News
- 11.11 Antilla Propack
- 11.12 D.N.Industries
- 11.13 Perfect Containers
- 11.14 Hubei Xin Ji Pharmaceutical Packaging
- 11.15 PIONEER GROUP
- 11.16 IMPACT
- 11.17 Almin Extrusion
- 11.18 Jiujiang Deshun Adhesives

12 RESEARCH FINDINGS AND CONCLUSION



List Of Tables

LIST OF TABLES AND FIGURES

Table Product Specifications of Collapsible Metal Tubes

Figure Collapsible Metal Tubes Report Years Considered

Figure Market Research Methodology

Figure Global Collapsible Metal Tubes Market Size Growth Rate 2013-2023 (\$ Millions)

Table Collapsible Metal Tubes Market Size CAGR by Region 2013-2023 (\$ Millions)

Table Major Players of Stand up cap

Table Major Players of Nozzle cap

Table Major Players of Fez cap

Table Major Players of Flip top cap

Table Market Size by Type (2013-2018) (\$ Millions)

Table Global Collapsible Metal Tubes Market Size Market Share by Type (2013-2018)

Figure Global Collapsible Metal Tubes Market Size Market Share by Type (2013-2018)

Figure Global Stand up cap Market Size Growth Rate

Figure Global Nozzle cap Market Size Growth Rate

Figure Global Fez cap Market Size Growth Rate

Figure Global Flip top cap Market Size Growth Rate

Figure Collapsible Metal Tubes Consumed in Cosmetics

Figure Global Collapsible Metal Tubes Market: Cosmetics (2013-2018) (\$ Millions)

Figure Global Cosmetics YoY Growth (\$ Millions)

Figure Collapsible Metal Tubes Consumed in Home care & personal care

Figure Global Collapsible Metal Tubes Market: Home care & personal care (2013-2018) (\$ Millions)

Figure Global Home care & personal care YoY Growth (\$ Millions)

Figure Collapsible Metal Tubes Consumed in Industrial

Figure Global Collapsible Metal Tubes Market: Industrial (2013-2018) (\$ Millions)

Figure Global Industrial YoY Growth (\$ Millions)

Figure Collapsible Metal Tubes Consumed in Pharmaceutical

Figure Global Collapsible Metal Tubes Market: Pharmaceutical (2013-2018) (\$ Millions)

Figure Global Pharmaceutical YoY Growth (\$ Millions)

Figure Collapsible Metal Tubes Consumed in Food

Figure Global Collapsible Metal Tubes Market: Food (2013-2018) (\$ Millions)

Figure Global Food YoY Growth (\$ Millions)

Table Global Collapsible Metal Tubes Market Size by Application (2013-2018) (\$ Millions)

Table Global Collapsible Metal Tubes Market Size Market Share by Application



(2013-2018)

Figure Global Collapsible Metal Tubes Market Size Market Share by Application (2013-2018)

Figure Global Collapsible Metal Tubes Market Size in Cosmetics Growth Rate Figure Global Collapsible Metal Tubes Market Size in Home care & personal care Growth Rate

Figure Global Collapsible Metal Tubes Market Size in Industrial Growth Rate
Figure Global Collapsible Metal Tubes Market Size in Pharmaceutical Growth Rate
Figure Global Collapsible Metal Tubes Market Size in Food Growth Rate
Table Global Collapsible Metal Tubes Revenue by Players (2016-2018) (\$ Millions)
Table Global Collapsible Metal Tubes Revenue Market Share by Players (2016-2018)
Figure Global Collapsible Metal Tubes Revenue Market Share by Players in 2017
Table Global Collapsible Metal Tubes Key Players Head office and Products Offered
Table Collapsible Metal Tubes Concentration Ratio (CR3, CR5 and CR10) (2016-2018)
Table Global Collapsible Metal Tubes Market Size by Regions 2013-2018 (\$ Millions)
Table Global Collapsible Metal Tubes Market Size Market Share by Regions 2013-2018
Figure Global Collapsible Metal Tubes Market Size Market Share by Regions 2013-2018

Figure Americas Collapsible Metal Tubes Market Size 2013-2018 (\$ Millions)
Figure APAC Collapsible Metal Tubes Market Size 2013-2018 (\$ Millions)
Figure Europe Collapsible Metal Tubes Market Size 2013-2018 (\$ Millions)
Figure Middle East & Africa Collapsible Metal Tubes Market Size 2013-2018 (\$ Millions)
Table Americas Collapsible Metal Tubes Market Size by Countries (2013-2018) (\$ Millions)

Table Americas Collapsible Metal Tubes Market Size Market Share by Countries (2013-2018)

Figure Americas Collapsible Metal Tubes Market Size Market Share by Countries in 2017

Table Americas Collapsible Metal Tubes Market Size by Type (2013-2018) (\$ Millions) Table Americas Collapsible Metal Tubes Market Size Market Share by Type (2013-2018)

Figure Americas Collapsible Metal Tubes Market Size Market Share by Type in 2017 Table Americas Collapsible Metal Tubes Market Size by Application (2013-2018) (\$ Millions)

Table Americas Collapsible Metal Tubes Market Size Market Share by Application (2013-2018)

Figure Americas Collapsible Metal Tubes Market Size Market Share by Application in 2017

Figure United States Collapsible Metal Tubes Market Size Growth 2013-2018 (\$



Millions)

Figure Canada Collapsible Metal Tubes Market Size Growth 2013-2018 (\$ Millions)
Figure Mexico Collapsible Metal Tubes Market Size Growth 2013-2018 (\$ Millions)
Table APAC Collapsible Metal Tubes Market Size by Countries (2013-2018) (\$ Millions)
Table APAC Collapsible Metal Tubes Market Size Market Share by Countries (2013-2018)

Figure APAC Collapsible Metal Tubes Market Size Market Share by Countries in 2017 Table APAC Collapsible Metal Tubes Market Size by Type (2013-2018) (\$ Millions) Table APAC Collapsible Metal Tubes Market Size Market Share by Type (2013-2018) Figure APAC Collapsible Metal Tubes Market Size Market Share by Type in 2017 Table APAC Collapsible Metal Tubes Market Size by Application (2013-2018) (\$ Millions)

Table APAC Collapsible Metal Tubes Market Size Market Share by Application (2013-2018)

Figure APAC Collapsible Metal Tubes Market Size Market Share by Application in 2017 Figure China Collapsible Metal Tubes Market Size Growth 2013-2018 (\$ Millions) Figure Japan Collapsible Metal Tubes Market Size Growth 2013-2018 (\$ Millions) Figure Korea Collapsible Metal Tubes Market Size Growth 2013-2018 (\$ Millions) Figure Southeast Asia Collapsible Metal Tubes Market Size Growth 2013-2018 (\$ Millions)

Figure India Collapsible Metal Tubes Market Size Growth 2013-2018 (\$ Millions)
Figure Australia Collapsible Metal Tubes Market Size Growth 2013-2018 (\$ Millions)
Table Europe Collapsible Metal Tubes Market Size by Countries (2013-2018) (\$ Millions)

Table Europe Collapsible Metal Tubes Market Size Market Share by Countries (2013-2018)

Figure Europe Collapsible Metal Tubes Market Size Market Share by Countries in 2017 Table Europe Collapsible Metal Tubes Market Size by Type (2013-2018) (\$ Millions) Table Europe Collapsible Metal Tubes Market Size Market Share by Type (2013-2018) Figure Europe Collapsible Metal Tubes Market Size Market Share by Type in 2017 Table Europe Collapsible Metal Tubes Market Size by Application (2013-2018) (\$ Millions)

Table Europe Collapsible Metal Tubes Market Size Market Share by Application (2013-2018)

Figure Europe Collapsible Metal Tubes Market Size Market Share by Application in 2017

Figure Germany Collapsible Metal Tubes Market Size Growth 2013-2018 (\$ Millions) Figure France Collapsible Metal Tubes Market Size Growth 2013-2018 (\$ Millions) Figure UK Collapsible Metal Tubes Market Size Growth 2013-2018 (\$ Millions)



Figure Italy Collapsible Metal Tubes Market Size Growth 2013-2018 (\$ Millions)

Figure Russia Collapsible Metal Tubes Market Size Growth 2013-2018 (\$ Millions)

Figure Spain Collapsible Metal Tubes Market Size Growth 2013-2018 (\$ Millions)

Table Middle East & Africa Collapsible Metal Tubes Market Size by Countries (2013-2018) (\$ Millions)

Table Middle East & Africa Collapsible Metal Tubes Market Size Market Share by Countries (2013-2018)

Figure Middle East & Africa Collapsible Metal Tubes Market Size Market Share by Countries in 2017

Table Middle East & Africa Collapsible Metal Tubes Market Size by Type (2013-2018) (\$ Millions)

Table Middle East & Africa Collapsible Metal Tubes Market Size Market Share by Type (2013-2018)

Figure Middle East & Africa Collapsible Metal Tubes Market Size Market Share by Type in 2017

Table Middle East & Africa Collapsible Metal Tubes Market Size by Application (2013-2018) (\$ Millions)

Table Middle East & Africa Collapsible Metal Tubes Market Size Market Share by Application (2013-2018)

Figure Middle East & Africa Collapsible Metal Tubes Market Size Market Share by Application in 2017

Figure Egypt Collapsible Metal Tubes Market Size Growth 2013-2018 (\$ Millions)

Figure South Africa Collapsible Metal Tubes Market Size Growth 2013-2018 (\$ Millions)

Figure Israel Collapsible Metal Tubes Market Size Growth 2013-2018 (\$ Millions)

Figure Turkey Collapsible Metal Tubes Market Size Growth 2013-2018 (\$ Millions)

Figure GCC Countries Collapsible Metal Tubes Market Size Growth 2013-2018 (\$ Millions)

Figure Global Collapsible Metal Tubes arket Size Forecast (2018-2023) (\$ Millions)

Table Global Collapsible Metal Tubes Market Size Forecast by Regions (2018-2023) (\$ Millions)

Table Global Collapsible Metal Tubes Market Size Market Share Forecast by Regions

Figure Americas Collapsible Metal Tubes Market Size 2018-2023 (\$ Millions)

Figure APAC Collapsible Metal Tubes Market Size 2018-2023 (\$ Millions)

Figure Europe Collapsible Metal Tubes Market Size 2018-2023 (\$ Millions)

Figure Middle East & Africa Collapsible Metal Tubes Market Size 2018-2023 (\$ Millions)

Figure United States Collapsible Metal Tubes Market Size 2018-2023 (\$ Millions)

Figure Canada Collapsible Metal Tubes Market Size 2018-2023 (\$ Millions)

Figure Mexico Collapsible Metal Tubes Market Size 2018-2023 (\$ Millions)

Figure Brazil Collapsible Metal Tubes Market Size 2018-2023 (\$ Millions)



Figure China Collapsible Metal Tubes Market Size 2018-2023 (\$ Millions)

Figure Japan Collapsible Metal Tubes Market Size 2018-2023 (\$ Millions)

Figure Korea Collapsible Metal Tubes Market Size 2018-2023 (\$ Millions)

Figure Southeast Asia Collapsible Metal Tubes Market Size 2018-2023 (\$ Millions)

Figure India Collapsible Metal Tubes Market Size 2018-2023 (\$ Millions)

Figure Australia Collapsible Metal Tubes Market Size 2018-2023 (\$ Millions)

Figure Germany Collapsible Metal Tubes Market Size 2018-2023 (\$ Millions)

Figure France Collapsible Metal Tubes Market Size 2018-2023 (\$ Millions)

Figure UK Collapsible Metal Tubes Market Size 2018-2023 (\$ Millions)

Figure Italy Collapsible Metal Tubes Market Size 2018-2023 (\$ Millions)

Figure Russia Collapsible Metal Tubes Market Size 2018-2023 (\$ Millions)

Figure Spain Collapsible Metal Tubes Market Size 2018-2023 (\$ Millions)

Figure Egypt Collapsible Metal Tubes Market Size 2018-2023 (\$ Millions)

Figure South Africa Collapsible Metal Tubes Market Size 2018-2023 (\$ Millions)

Figure Israel Collapsible Metal Tubes Market Size 2018-2023 (\$ Millions)

Figure Turkey Collapsible Metal Tubes Market Size 2018-2023 (\$ Millions)

Figure GCC Countries Collapsible Metal Tubes Market Size 2018-2023 (\$ Millions)

Table Global Collapsible Metal Tubes Market Size Forecast by Type (2018-2023) (\$ Millions)

Table Global Collapsible Metal Tubes Market Size Market Share Forecast by Type (2018-2023)

Table Global Collapsible Metal Tubes Market Size Forecast by Application (2018-2023) (\$ Millions)

Table Global Collapsible Metal Tubes Market Size Market Share Forecast by Application (2018-2023)

Table Montebello Packaging Basic Information, Head Office, Major Market Areas and Its Competitors

Table Montebello Packaging Collapsible Metal Tubes Revenue and Gross Margin (2016-2018)

Figure Montebello Packaging Collapsible Metal Tubes Market Share (2016-2018)

Table Adelphi Healthcare Basic Information, Head Office, Major Market Areas and Its Competitors

Table Adelphi Healthcare Collapsible Metal Tubes Revenue and Gross Margin (2016-2018)

Figure Adelphi Healthcare Collapsible Metal Tubes Market Share (2016-2018)

Table Linhardt Basic Information, Head Office, Major Market Areas and Its Competitors

Table Linhardt Collapsible Metal Tubes Revenue and Gross Margin (2016-2018)

Figure Linhardt Collapsible Metal Tubes Market Share (2016-2018)

Table Essel Propack Basic Information, Head Office, Major Market Areas and Its



Competitors

Table Essel Propack Collapsible Metal Tubes Revenue and Gross Margin (2016-2018)

Figure Essel Propack Collapsible Metal Tubes Market Share (2016-2018)

Table ALLTUB Basic Information, Head Office, Major Market Areas and Its Competitors

Table ALLTUB Collapsible Metal Tubes Revenue and Gross Margin (2016-2018)

Figure ALLTUB Collapsible Metal Tubes Market Share (2016-2018)

Table ALBEA Basic Information, Head Office, Major Market Areas and Its Competitors

Table ALBEA Collapsible Metal Tubes Revenue and Gross Margin (2016-2018)

Figure ALBEA Collapsible Metal Tubes Market Share (2016-2018)

Table Andpak Basic Information, Head Office, Major Market Areas and Its Competitors

Table Andpak Collapsible Metal Tubes Revenue and Gross Margin (2016-2018)

Figure Andpak Collapsible Metal Tubes Market Share (2016-2018)

Table CONSTRUCT Basic Information, Head Office, Major Market Areas and Its Competitors

Table CONSTRUCT Collapsible Metal Tubes Revenue and Gross Margin (2016-2018)

Figure CONSTRUCT Collapsible Metal Tubes Market Share (2016-2018)

Table SUBNIL Basic Information, Head Office, Major Market Areas and Its Competitors

Table SUBNIL Collapsible Metal Tubes Revenue and Gross Margin (2016-2018)

Figure SUBNIL Collapsible Metal Tubes Market Share (2016-2018)

Table UMP Basic Information, Head Office, Major Market Areas and Its Competitors

Table UMP Collapsible Metal Tubes Revenue and Gross Margin (2016-2018)

Figure UMP Collapsible Metal Tubes Market Share (2016-2018)

Table Antilla Propack Basic Information, Head Office, Major Market Areas and Its Competitors

Table D.N.Industries Basic Information, Head Office, Major Market Areas and Its Competitors

Table Perfect Containers Basic Information, Head Office, Major Market Areas and Its Competitors

Table Hubei Xin Ji Pharmaceutical Packaging Basic Information, Head Office, Major Market Areas and Its Competitors

Table PIONEER GROUP Basic Information, Head Office, Major Market Areas and Its Competitors

Table IMPACT Basic Information, Head Office, Major Market Areas and Its Competitors Table Almin Extrusion Basic Information, Head Office, Major Market Areas and Its Competitors

Table Jiujiang Deshun Adhesives Basic Information, Head Office, Major Market Areas and Its Competitors



I would like to order

Product name: 2018-2023 Global Collapsible Metal Tubes Market Report (Status and Outlook)

Product link: https://marketpublishers.com/r/2BC578C09DDEN.html

Price: US\$ 4,660.00 (Single User License / Electronic Delivery)

If you want to order Corporate License or Hard Copy, please, contact our Customer

Service:

info@marketpublishers.com

Payment

To pay by Credit Card (Visa, MasterCard, American Express, PayPal), please, click button on product page https://marketpublishers.com/r/2BC578C09DDEN.html

To pay by Wire Transfer, please, fill in your contact details in the form below:

First name:	
Last name:	
Email:	
Company:	
Address:	
City:	
Zip code:	
Country:	
Tel:	
Fax:	
Your message:	
	**All fields are required
	Custumer signature

Please, note that by ordering from marketpublishers.com you are agreeing to our Terms & Conditions at https://marketpublishers.com/docs/terms.html

To place an order via fax simply print this form, fill in the information below and fax the completed form to +44 20 7900 3970