

2018-2023 Global Coil Zipper Consumption Market Report

https://marketpublishers.com/r/2FE433CCFCFEN.html

Date: October 2018

Pages: 161

Price: US\$ 4,660.00 (Single User License)

ID: 2FE433CCFCFEN

Abstracts

The report requires updating with new data and is sent in 48 hours after order is placed.

In this report, LP Information covers the present scenario (with the base year being 2017) and the growth prospects of global Coil Zipper market for 2018-2023.

A coil zipper is made of spiral plastic elements, such as polyester or nylon. Coil zipper is the most popular zipper among the three types of zippers.

Coil Zipper has been widely used to make garments, baggage, etc.

Over the next five years, LPI(LP Information) projects that Coil Zipper will register a 3.6% CAGR in terms of revenue, reach US\$ 15400 million by 2023, from US\$ 12500 million in 2017.

This report presents a comprehensive overview, market shares, and growth opportunities of Coil Zipper market by product type, application, key manufacturers and key regions.

To calculate the market size, LP Information considers value and volume generated from the sales of the following segments:

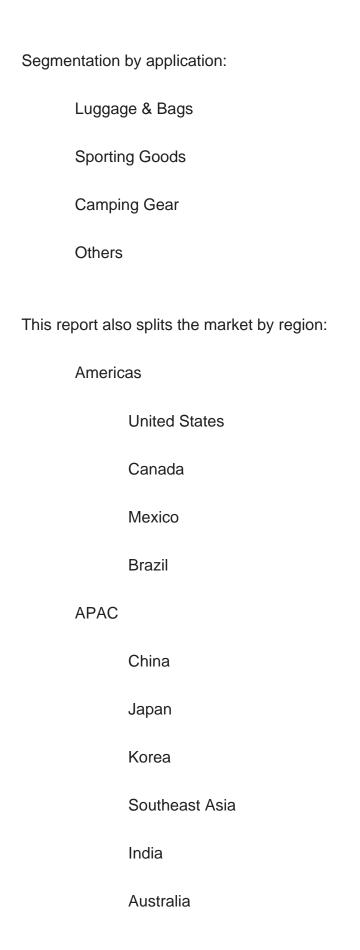
Segmentation by product type:

Nylon Zipper

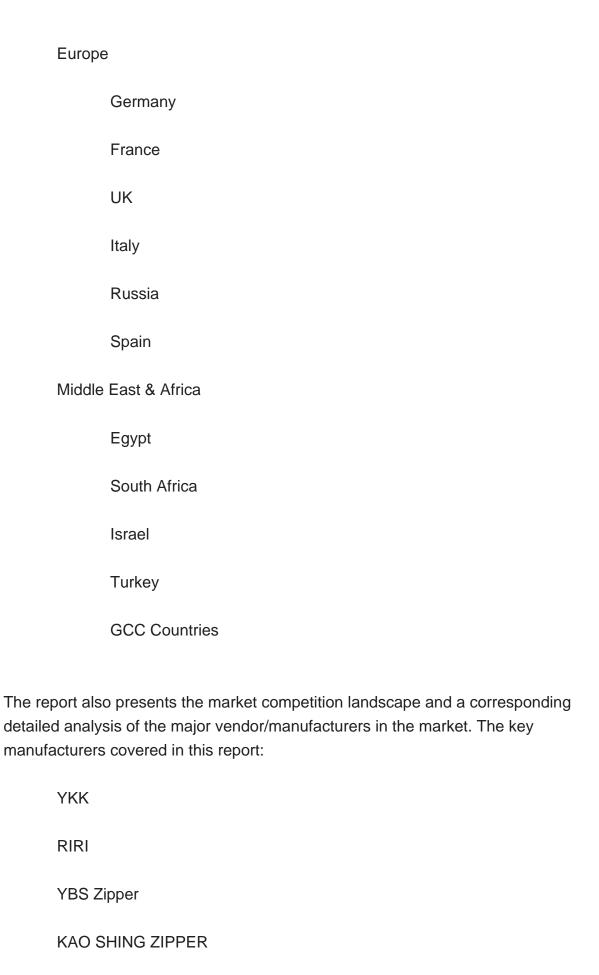
Plastic Zipper

Others

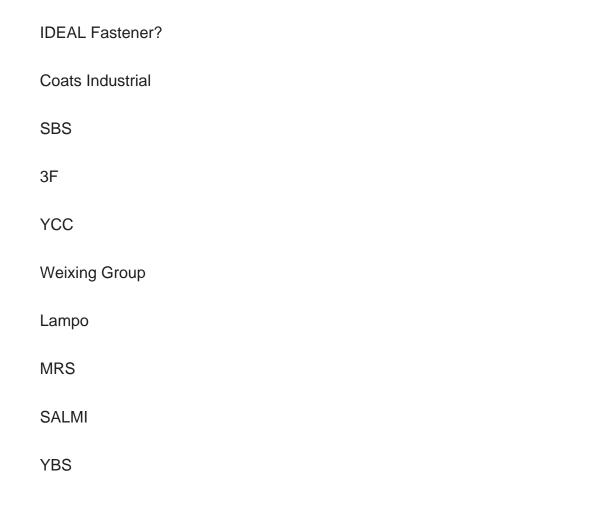












In addition, this report discusses the key drivers influencing market growth, opportunities, the challenges and the risks faced by key manufacturers and the market as a whole. It also analyzes key emerging trends and their impact on present and future development.

RESEARCH OBJECTIVES

To study and analyze the global Coil Zipper consumption (value & volume) by key regions/countries, product type and application, history data from 2013 to 2017, and forecast to 2023.

To understand the structure of Coil Zipper market by identifying its various subsegments.

Focuses on the key global Coil Zipper manufacturers, to define, describe and analyze the sales volume, value, market share, market competition landscape, SWOT analysis and development plans in next few years.



To analyze the Coil Zipper with respect to individual growth trends, future prospects, and their contribution to the total market.

To share detailed information about the key factors influencing the growth of the market (growth potential, opportunities, drivers, industry-specific challenges and risks).

To project the consumption of Coil Zipper submarkets, with respect to key regions (along with their respective key countries).

To analyze competitive developments such as expansions, agreements, new product launches, and acquisitions in the market.

To strategically profile the key players and comprehensively analyze their growth strategies.



Contents

2018-2023 GLOBAL COIL ZIPPER CONSUMPTION MARKET REPORT

1 SCOPE OF THE REPORT

- 1.1 Market Introduction
- 1.2 Research Objectives
- 1.3 Years Considered
- 1.4 Market Research Methodology
- 1.5 Economic Indicators
- 1.6 Currency Considered

2 EXECUTIVE SUMMARY

- 2.1 World Market Overview
 - 2.1.1 Global Coil Zipper Consumption 2013-2023
 - 2.1.2 Coil Zipper Consumption CAGR by Region
- 2.2 Coil Zipper Segment by Type
 - 2.2.1 Nylon Zipper
 - 2.2.2 Plastic Zipper
 - 2.2.3 Others
- 2.3 Coil Zipper Consumption by Type
 - 2.3.1 Global Coil Zipper Consumption Market Share by Type (2013-2018)
 - 2.3.2 Global Coil Zipper Revenue and Market Share by Type (2013-2018)
 - 2.3.3 Global Coil Zipper Sale Price by Type (2013-2018)
- 2.4 Coil Zipper Segment by Application
 - 2.4.1 Luggage & Bags
 - 2.4.2 Sporting Goods
 - 2.4.3 Camping Gear
 - 2.4.4 Others
- 2.5 Coil Zipper Consumption by Application
 - 2.5.1 Global Coil Zipper Consumption Market Share by Application (2013-2018)
 - 2.5.2 Global Coil Zipper Value and Market Share by Application (2013-2018)
 - 2.5.3 Global Coil Zipper Sale Price by Application (2013-2018)

3 GLOBAL COIL ZIPPER BY PLAYERS

3.1 Global Coil Zipper Sales Market Share by Players



- 3.1.1 Global Coil Zipper Sales by Players (2016-2018)
- 3.1.2 Global Coil Zipper Sales Market Share by Players (2016-2018)
- 3.2 Global Coil Zipper Revenue Market Share by Players
 - 3.2.1 Global Coil Zipper Revenue by Players (2016-2018)
 - 3.2.2 Global Coil Zipper Revenue Market Share by Players (2016-2018)
- 3.3 Global Coil Zipper Sale Price by Players
- 3.4 Global Coil Zipper Manufacturing Base Distribution, Sales Area, Product Types by Players
- 3.4.1 Global Coil Zipper Manufacturing Base Distribution and Sales Area by Players
- 3.4.2 Players Coil Zipper Products Offered
- 3.5 Market Concentration Rate Analysis
 - 3.5.1 Competition Landscape Analysis
 - 3.5.2 Concentration Ratio (CR3, CR5 and CR10) (2016-2018)
- 3.6 New Products and Potential Entrants
- 3.7 Mergers & Acquisitions, Expansion

4 COIL ZIPPER BY REGIONS

- 4.1 Coil Zipper by Regions
 - 4.1.1 Global Coil Zipper Consumption by Regions
 - 4.1.2 Global Coil Zipper Value by Regions
- 4.2 Americas Coil Zipper Consumption Growth
- 4.3 APAC Coil Zipper Consumption Growth
- 4.4 Europe Coil Zipper Consumption Growth
- 4.5 Middle East & Africa Coil Zipper Consumption Growth

5 AMERICAS

- 5.1 Americas Coil Zipper Consumption by Countries
 - 5.1.1 Americas Coil Zipper Consumption by Countries (2013-2018)
 - 5.1.2 Americas Coil Zipper Value by Countries (2013-2018)
- 5.2 Americas Coil Zipper Consumption by Type
- 5.3 Americas Coil Zipper Consumption by Application
- 5.4 United States
- 5.5 Canada
- 5.6 Mexico
- 5.7 Key Economic Indicators of Few Americas Countries

6 APAC



- 6.1 APAC Coil Zipper Consumption by Countries
 - 6.1.1 APAC Coil Zipper Consumption by Countries (2013-2018)
 - 6.1.2 APAC Coil Zipper Value by Countries (2013-2018)
- 6.2 APAC Coil Zipper Consumption by Type
- 6.3 APAC Coil Zipper Consumption by Application
- 6.4 China
- 6.5 Japan
- 6.6 Korea
- 6.7 Southeast Asia
- 6.8 India
- 6.9 Australia
- 6.10 Key Economic Indicators of Few APAC Countries

7 EUROPE

- 7.1 Europe Coil Zipper by Countries
 - 7.1.1 Europe Coil Zipper Consumption by Countries (2013-2018)
 - 7.1.2 Europe Coil Zipper Value by Countries (2013-2018)
- 7.2 Europe Coil Zipper Consumption by Type
- 7.3 Europe Coil Zipper Consumption by Application
- 7.4 Germany
- 7.5 France
- 7.6 UK
- 7.7 Italy
- 7.8 Russia
- 7.9 Spain
- 7.10 Key Economic Indicators of Few Europe Countries

8 MIDDLE EAST & AFRICA

- 8.1 Middle East & Africa Coil Zipper by Countries
 - 8.1.1 Middle East & Africa Coil Zipper Consumption by Countries (2013-2018)
 - 8.1.2 Middle East & Africa Coil Zipper Value by Countries (2013-2018)
- 8.2 Middle East & Africa Coil Zipper Consumption by Type
- 8.3 Middle East & Africa Coil Zipper Consumption by Application
- 8.4 Egypt
- 8.5 South Africa
- 8.6 Israel



- 8.7 Turkey
- 8.8 GCC Countries

9 MARKET DRIVERS, CHALLENGES AND TRENDS

- 9.1 Market Drivers and Impact
 - 9.1.1 Growing Demand from Key Regions
 - 9.1.2 Growing Demand from Key Applications and Potential Industries
- 9.2 Market Challenges and Impact
- 9.3 Market Trends

10 MARKETING, DISTRIBUTORS AND CUSTOMER

- 10.1 Sales Channel
 - 10.1.1 Direct Marketing
 - 10.1.2 Indirect Marketing
- 10.2 Coil Zipper Distributors
- 10.3 Coil Zipper Customer

11 GLOBAL COIL ZIPPER MARKET FORECAST

- 11.1 Global Coil Zipper Consumption Forecast (2018-2023)
- 11.2 Global Coil Zipper Forecast by Regions
 - 11.2.1 Global Coil Zipper Forecast by Regions (2018-2023)
 - 11.2.2 Global Coil Zipper Value Forecast by Regions (2018-2023)
 - 11.2.3 Americas Consumption Forecast
 - 11.2.4 APAC Consumption Forecast
 - 11.2.5 Europe Consumption Forecast
 - 11.2.6 Middle East & Africa Consumption Forecast
- 11.3 Americas Forecast by Countries
 - 11.3.1 United States Market Forecast
 - 11.3.2 Canada Market Forecast
 - 11.3.3 Mexico Market Forecast
 - 11.3.4 Brazil Market Forecast
- 11.4 APAC Forecast by Countries
 - 11.4.1 China Market Forecast
 - 11.4.2 Japan Market Forecast
 - 11.4.3 Korea Market Forecast
 - 11.4.4 Southeast Asia Market Forecast



- 11.4.5 India Market Forecast
- 11.4.6 Australia Market Forecast
- 11.5 Europe Forecast by Countries
 - 11.5.1 Germany Market Forecast
 - 11.5.2 France Market Forecast
 - 11.5.3 UK Market Forecast
 - 11.5.4 Italy Market Forecast
 - 11.5.5 Russia Market Forecast
 - 11.5.6 Spain Market Forecast
- 11.6 Middle East & Africa Forecast by Countries
 - 11.6.1 Egypt Market Forecast
 - 11.6.2 South Africa Market Forecast
 - 11.6.3 Israel Market Forecast
 - 11.6.4 Turkey Market Forecast
 - 11.6.5 GCC Countries Market Forecast
- 11.7 Global Coil Zipper Forecast by Type
- 11.8 Global Coil Zipper Forecast by Application

12 KEY PLAYERS ANALYSIS

- 12.1 YKK
 - 12.1.1 Company Details
 - 12.1.2 Coil Zipper Product Offered
 - 12.1.3 YKK Coil Zipper Sales, Revenue, Price and Gross Margin (2016-2018)
 - 12.1.4 Main Business Overview
 - 12.1.5 YKK News
- 12.2 RIRI
 - 12.2.1 Company Details
 - 12.2.2 Coil Zipper Product Offered
 - 12.2.3 RIRI Coil Zipper Sales, Revenue, Price and Gross Margin (2016-2018)
 - 12.2.4 Main Business Overview
 - 12.2.5 RIRI News
- 12.3 YBS Zipper
 - 12.3.1 Company Details
 - 12.3.2 Coil Zipper Product Offered
 - 12.3.3 YBS Zipper Coil Zipper Sales, Revenue, Price and Gross Margin (2016-2018)
 - 12.3.4 Main Business Overview
 - 12.3.5 YBS Zipper News
- 12.4 KAO SHING ZIPPER



- 12.4.1 Company Details
- 12.4.2 Coil Zipper Product Offered
- 12.4.3 KAO SHING ZIPPER Coil Zipper Sales, Revenue, Price and Gross Margin (2016-2018)
 - 12.4.4 Main Business Overview
 - 12.4.5 KAO SHING ZIPPER News
- 12.5 IDEAL Fastener?
 - 12.5.1 Company Details
 - 12.5.2 Coil Zipper Product Offered
- 12.5.3 IDEAL Fastener? Coil Zipper Sales, Revenue, Price and Gross Margin (2016-2018)
 - 12.5.4 Main Business Overview
- 12.5.5 IDEAL Fastener? News
- 12.6 Coats Industrial
 - 12.6.1 Company Details
 - 12.6.2 Coil Zipper Product Offered
- 12.6.3 Coats Industrial Coil Zipper Sales, Revenue, Price and Gross Margin (2016-2018)
 - 12.6.4 Main Business Overview
 - 12.6.5 Coats Industrial News
- 12.7 SBS
 - 12.7.1 Company Details
 - 12.7.2 Coil Zipper Product Offered
 - 12.7.3 SBS Coil Zipper Sales, Revenue, Price and Gross Margin (2016-2018)
 - 12.7.4 Main Business Overview
 - 12.7.5 SBS News
- 12.8 3F
 - 12.8.1 Company Details
 - 12.8.2 Coil Zipper Product Offered
 - 12.8.3 3F Coil Zipper Sales, Revenue, Price and Gross Margin (2016-2018)
 - 12.8.4 Main Business Overview
 - 12.8.5 3F News
- 12.9 YCC
 - 12.9.1 Company Details
 - 12.9.2 Coil Zipper Product Offered
 - 12.9.3 YCC Coil Zipper Sales, Revenue, Price and Gross Margin (2016-2018)
 - 12.9.4 Main Business Overview
 - 12.9.5 YCC News
- 12.10 Weixing Group



12.10.1 Company Details

12.10.2 Coil Zipper Product Offered

12.10.3 Weixing Group Coil Zipper Sales, Revenue, Price and Gross Margin (2016-2018)

12.10.4 Main Business Overview

12.10.5 Weixing Group News

12.11 Lampo

12.12 MRS

12.13 SALMI

12.14 YBS

13 RESEARCH FINDINGS AND CONCLUSION



List Of Tables

LIST OF TABLES AND FIGURES

Figure Picture of Coil Zipper

Table Product Specifications of Coil Zipper

Figure Coil Zipper Report Years Considered

Figure Market Research Methodology

Figure Global Coil Zipper Consumption Growth Rate 2013-2023 (K Units)

Figure Global Coil Zipper Value Growth Rate 2013-2023 (\$ Millions)

Table Coil Zipper Consumption CAGR by Region 2013-2023 (\$ Millions)

Figure Product Picture of Nylon Zipper

Table Major Players of Nylon Zipper

Figure Product Picture of Plastic Zipper

Table Major Players of Plastic Zipper

Figure Product Picture of Others

Table Major Players of Others

Table Global Consumption Sales by Type (2013-2018)

Table Global Coil Zipper Consumption Market Share by Type (2013-2018)

Figure Global Coil Zipper Consumption Market Share by Type (2013-2018)

Table Global Coil Zipper Revenue by Type (2013-2018) (\$ million)

Table Global Coil Zipper Value Market Share by Type (2013-2018) (\$ Millions)

Figure Global Coil Zipper Value Market Share by Type (2013-2018)

Table Global Coil Zipper Sale Price by Type (2013-2018)

Figure Coil Zipper Consumed in Luggage & Bags

Figure Global Coil Zipper Market: Luggage & Bags (2013-2018) (K Units)

Figure Global Coil Zipper Market: Luggage & Bags (2013-2018) (\$ Millions)

Figure Global Luggage & Bags YoY Growth (\$ Millions)

Figure Coil Zipper Consumed in Sporting Goods

Figure Global Coil Zipper Market: Sporting Goods (2013-2018) (K Units)

Figure Global Coil Zipper Market: Sporting Goods (2013-2018) (\$ Millions)

Figure Global Sporting Goods YoY Growth (\$ Millions)

Figure Coil Zipper Consumed in Camping Gear

Figure Global Coil Zipper Market: Camping Gear (2013-2018) (K Units)

Figure Global Coil Zipper Market: Camping Gear (2013-2018) (\$ Millions)

Figure Global Camping Gear YoY Growth (\$ Millions)

Figure Coil Zipper Consumed in Others

Figure Global Coil Zipper Market: Others (2013-2018) (K Units)

Figure Global Coil Zipper Market: Others (2013-2018) (\$ Millions)



Figure Global Others YoY Growth (\$ Millions)

Table Global Consumption Sales by Application (2013-2018)

Table Global Coil Zipper Consumption Market Share by Application (2013-2018)

Figure Global Coil Zipper Consumption Market Share by Application (2013-2018)

Table Global Coil Zipper Value by Application (2013-2018)

Table Global Coil Zipper Value Market Share by Application (2013-2018)

Figure Global Coil Zipper Value Market Share by Application (2013-2018)

Table Global Coil Zipper Sale Price by Application (2013-2018)

Table Global Coil Zipper Sales by Players (2016-2018) (K Units)

Table Global Coil Zipper Sales Market Share by Players (2016-2018)

Figure Global Coil Zipper Sales Market Share by Players in 2016

Figure Global Coil Zipper Sales Market Share by Players in 2017

Table Global Coil Zipper Revenue by Players (2016-2018) (\$ Millions)

Table Global Coil Zipper Revenue Market Share by Players (2016-2018)

Figure Global Coil Zipper Revenue Market Share by Players in 2016

Figure Global Coil Zipper Revenue Market Share by Players in 2017

Table Global Coil Zipper Sale Price by Players (2016-2018)

Figure Global Coil Zipper Sale Price by Players in 2017

Table Global Coil Zipper Manufacturing Base Distribution and Sales Area by Players

Table Players Coil Zipper Products Offered

Table Coil Zipper Concentration Ratio (CR3, CR5 and CR10) (2016-2018)

Table Global Coil Zipper Consumption by Regions 2013-2018 (K Units)

Table Global Coil Zipper Consumption Market Share by Regions 2013-2018

Figure Global Coil Zipper Consumption Market Share by Regions 2013-2018

Table Global Coil Zipper Value by Regions 2013-2018 (\$ Millions)

Table Global Coil Zipper Value Market Share by Regions 2013-2018

Figure Global Coil Zipper Value Market Share by Regions 2013-2018

Figure Americas Coil Zipper Consumption 2013-2018 (K Units)

Figure Americas Coil Zipper Value 2013-2018 (\$ Millions)

Figure APAC Coil Zipper Consumption 2013-2018 (K Units)

Figure APAC Coil Zipper Value 2013-2018 (\$ Millions)

Figure Europe Coil Zipper Consumption 2013-2018 (K Units)

Figure Europe Coil Zipper Value 2013-2018 (\$ Millions)

Figure Middle East & Africa Coil Zipper Consumption 2013-2018 (K Units)

Figure Middle East & Africa Coil Zipper Value 2013-2018 (\$ Millions)

Table Americas Coil Zipper Consumption by Countries (2013-2018) (K Units)

Table Americas Coil Zipper Consumption Market Share by Countries (2013-2018)

Figure Americas Coil Zipper Consumption Market Share by Countries in 2017

Table Americas Coil Zipper Value by Countries (2013-2018) (\$ Millions)



Table Americas Coil Zipper Value Market Share by Countries (2013-2018)

Figure Americas Coil Zipper Value Market Share by Countries in 2017

Table Americas Coil Zipper Consumption by Type (2013-2018) (K Units)

Table Americas Coil Zipper Consumption Market Share by Type (2013-2018)

Figure Americas Coil Zipper Consumption Market Share by Type in 2017

Table Americas Coil Zipper Consumption by Application (2013-2018) (K Units)

Table Americas Coil Zipper Consumption Market Share by Application (2013-2018)

Figure Americas Coil Zipper Consumption Market Share by Application in 2017

Figure United States Coil Zipper Consumption Growth 2013-2018 (K Units)

Figure United States Coil Zipper Value Growth 2013-2018 (\$ Millions)

Figure Canada Coil Zipper Consumption Growth 2013-2018 (K Units)

Figure Canada Coil Zipper Value Growth 2013-2018 (\$ Millions)

Figure Mexico Coil Zipper Consumption Growth 2013-2018 (K Units)

Figure Mexico Coil Zipper Value Growth 2013-2018 (\$ Millions)

Table APAC Coil Zipper Consumption by Countries (2013-2018) (K Units)

Table APAC Coil Zipper Consumption Market Share by Countries (2013-2018)

Figure APAC Coil Zipper Consumption Market Share by Countries in 2017

Table APAC Coil Zipper Value by Countries (2013-2018) (\$ Millions)

Table APAC Coil Zipper Value Market Share by Countries (2013-2018)

Figure APAC Coil Zipper Value Market Share by Countries in 2017

Table APAC Coil Zipper Consumption by Type (2013-2018) (K Units)

Table APAC Coil Zipper Consumption Market Share by Type (2013-2018)

Figure APAC Coil Zipper Consumption Market Share by Type in 2017

Table APAC Coil Zipper Consumption by Application (2013-2018) (K Units)

Table APAC Coil Zipper Consumption Market Share by Application (2013-2018)

Figure APAC Coil Zipper Consumption Market Share by Application in 2017

Figure China Coil Zipper Consumption Growth 2013-2018 (K Units)

Figure China Coil Zipper Value Growth 2013-2018 (\$ Millions)

Figure Japan Coil Zipper Consumption Growth 2013-2018 (K Units)

Figure Japan Coil Zipper Value Growth 2013-2018 (\$ Millions)

Figure Korea Coil Zipper Consumption Growth 2013-2018 (K Units)

Figure Korea Coil Zipper Value Growth 2013-2018 (\$ Millions)

Figure Southeast Asia Coil Zipper Consumption Growth 2013-2018 (K Units)

Figure Southeast Asia Coil Zipper Value Growth 2013-2018 (\$ Millions)

Figure India Coil Zipper Consumption Growth 2013-2018 (K Units)

Figure India Coil Zipper Value Growth 2013-2018 (\$ Millions)

Figure Australia Coil Zipper Consumption Growth 2013-2018 (K Units)

Figure Australia Coil Zipper Value Growth 2013-2018 (\$ Millions)

Table Europe Coil Zipper Consumption by Countries (2013-2018) (K Units)



Table Europe Coil Zipper Consumption Market Share by Countries (2013-2018)

Figure Europe Coil Zipper Consumption Market Share by Countries in 2017

Table Europe Coil Zipper Value by Countries (2013-2018) (\$ Millions)

Table Europe Coil Zipper Value Market Share by Countries (2013-2018)

Figure Europe Coil Zipper Value Market Share by Countries in 2017

Table Europe Coil Zipper Consumption by Type (2013-2018) (K Units)

Table Europe Coil Zipper Consumption Market Share by Type (2013-2018)

Figure Europe Coil Zipper Consumption Market Share by Type in 2017

Table Europe Coil Zipper Consumption by Application (2013-2018) (K Units)

Table Europe Coil Zipper Consumption Market Share by Application (2013-2018)

Figure Europe Coil Zipper Consumption Market Share by Application in 2017

Figure Germany Coil Zipper Consumption Growth 2013-2018 (K Units)

Figure Germany Coil Zipper Value Growth 2013-2018 (\$ Millions)

Figure France Coil Zipper Consumption Growth 2013-2018 (K Units)

Figure France Coil Zipper Value Growth 2013-2018 (\$ Millions)

Figure UK Coil Zipper Consumption Growth 2013-2018 (K Units)

Figure UK Coil Zipper Value Growth 2013-2018 (\$ Millions)

Figure Italy Coil Zipper Consumption Growth 2013-2018 (K Units)

Figure Italy Coil Zipper Value Growth 2013-2018 (\$ Millions)

Figure Russia Coil Zipper Consumption Growth 2013-2018 (K Units)

Figure Russia Coil Zipper Value Growth 2013-2018 (\$ Millions)

Figure Spain Coil Zipper Consumption Growth 2013-2018 (K Units)

Figure Spain Coil Zipper Value Growth 2013-2018 (\$ Millions)

Table Middle East & Africa Coil Zipper Consumption by Countries (2013-2018) (K Units)

Table Middle East & Africa Coil Zipper Consumption Market Share by Countries (2013-2018)

Figure Middle East & Africa Coil Zipper Consumption Market Share by Countries in 2017

Table Middle East & Africa Coil Zipper Value by Countries (2013-2018) (\$ Millions)

Table Middle East & Africa Coil Zipper Value Market Share by Countries (2013-2018)

Figure Middle East & Africa Coil Zipper Value Market Share by Countries in 2017

Table Middle East & Africa Coil Zipper Consumption by Type (2013-2018) (K Units)

Table Middle East & Africa Coil Zipper Consumption Market Share by Type (2013-2018)

Figure Middle East & Africa Coil Zipper Consumption Market Share by Type in 2017

Table Middle East & Africa Coil Zipper Consumption by Application (2013-2018) (K Units)

Table Middle East & Africa Coil Zipper Consumption Market Share by Application (2013-2018)

Figure Middle East & Africa Coil Zipper Consumption Market Share by Application in



2017

Figure Egypt Coil Zipper Consumption Growth 2013-2018 (K Units)

Figure Egypt Coil Zipper Value Growth 2013-2018 (\$ Millions)

Figure South Africa Coil Zipper Consumption Growth 2013-2018 (K Units)

Figure South Africa Coil Zipper Value Growth 2013-2018 (\$ Millions)

Figure Israel Coil Zipper Consumption Growth 2013-2018 (K Units)

Figure Israel Coil Zipper Value Growth 2013-2018 (\$ Millions)

Figure Turkey Coil Zipper Consumption Growth 2013-2018 (K Units)

Figure Turkey Coil Zipper Value Growth 2013-2018 (\$ Millions)

Figure GCC Countries Coil Zipper Consumption Growth 2013-2018 (K Units)

Figure GCC Countries Coil Zipper Value Growth 2013-2018 (\$ Millions)

Table Coil Zipper Distributors List

Table Coil Zipper Customer List

Figure Global Coil Zipper Consumption Growth Rate Forecast (2018-2023) (K Units)

Figure Global Coil Zipper Value Growth Rate Forecast (2018-2023) (\$ Millions)

Table Global Coil Zipper Consumption Forecast by Countries (2018-2023) (K Units)

Table Global Coil Zipper Consumption Market Forecast by Regions

Table Global Coil Zipper Value Forecast by Countries (2018-2023) (\$ Millions)

Table Global Coil Zipper Value Market Share Forecast by Regions

Figure Americas Coil Zipper Consumption 2018-2023 (K Units)

Figure Americas Coil Zipper Value 2018-2023 (\$ Millions)

Figure APAC Coil Zipper Consumption 2018-2023 (K Units)

Figure APAC Coil Zipper Value 2018-2023 (\$ Millions)

Figure Europe Coil Zipper Consumption 2018-2023 (K Units)

Figure Europe Coil Zipper Value 2018-2023 (\$ Millions)

Figure Middle East & Africa Coil Zipper Consumption 2018-2023 (K Units)

Figure Middle East & Africa Coil Zipper Value 2018-2023 (\$ Millions)

Figure United States Coil Zipper Consumption 2018-2023 (K Units)

Figure United States Coil Zipper Value 2018-2023 (\$ Millions)

Figure Canada Coil Zipper Consumption 2018-2023 (K Units)

Figure Canada Coil Zipper Value 2018-2023 (\$ Millions)

Figure Mexico Coil Zipper Consumption 2018-2023 (K Units)

Figure Mexico Coil Zipper Value 2018-2023 (\$ Millions)

Figure Brazil Coil Zipper Consumption 2018-2023 (K Units)

Figure Brazil Coil Zipper Value 2018-2023 (\$ Millions)

Figure China Coil Zipper Consumption 2018-2023 (K Units)

Figure China Coil Zipper Value 2018-2023 (\$ Millions)

Figure Japan Coil Zipper Consumption 2018-2023 (K Units)

Figure Japan Coil Zipper Value 2018-2023 (\$ Millions)



Figure Korea Coil Zipper Consumption 2018-2023 (K Units)

Figure Korea Coil Zipper Value 2018-2023 (\$ Millions)

Figure Southeast Asia Coil Zipper Consumption 2018-2023 (K Units)

Figure Southeast Asia Coil Zipper Value 2018-2023 (\$ Millions)

Figure India Coil Zipper Consumption 2018-2023 (K Units)

Figure India Coil Zipper Value 2018-2023 (\$ Millions)

Figure Australia Coil Zipper Consumption 2018-2023 (K Units)

Figure Australia Coil Zipper Value 2018-2023 (\$ Millions)

Figure Germany Coil Zipper Consumption 2018-2023 (K Units)

Figure Germany Coil Zipper Value 2018-2023 (\$ Millions)

Figure France Coil Zipper Consumption 2018-2023 (K Units)

Figure France Coil Zipper Value 2018-2023 (\$ Millions)

Figure UK Coil Zipper Consumption 2018-2023 (K Units)

Figure UK Coil Zipper Value 2018-2023 (\$ Millions)

Figure Italy Coil Zipper Consumption 2018-2023 (K Units)

Figure Italy Coil Zipper Value 2018-2023 (\$ Millions)

Figure Russia Coil Zipper Consumption 2018-2023 (K Units)

Figure Russia Coil Zipper Value 2018-2023 (\$ Millions)

Figure Spain Coil Zipper Consumption 2018-2023 (K Units)

Figure Spain Coil Zipper Value 2018-2023 (\$ Millions)

Figure Egypt Coil Zipper Consumption 2018-2023 (K Units)

Figure Egypt Coil Zipper Value 2018-2023 (\$ Millions)

Figure South Africa Coil Zipper Consumption 2018-2023 (K Units)

Figure South Africa Coil Zipper Value 2018-2023 (\$ Millions)

Figure Israel Coil Zipper Consumption 2018-2023 (K Units)

Figure Israel Coil Zipper Value 2018-2023 (\$ Millions)

Figure Turkey Coil Zipper Consumption 2018-2023 (K Units)

Figure Turkey Coil Zipper Value 2018-2023 (\$ Millions)

Figure GCC Countries Coil Zipper Consumption 2018-2023 (K Units)

Figure GCC Countries Coil Zipper Value 2018-2023 (\$ Millions)

Table Global Coil Zipper Consumption Forecast by Type (2018-2023) (K Units)

Table Global Coil Zipper Consumption Market Share Forecast by Type (2018-2023)

Table Global Coil Zipper Value Forecast by Type (2018-2023) (\$ Millions)

Table Global Coil Zipper Value Market Share Forecast by Type (2018-2023)

Table Global Coil Zipper Consumption Forecast by Application (2018-2023) (K Units)

Table Global Coil Zipper Consumption Market Share Forecast by Application (2018-2023)

Table Global Coil Zipper Value Forecast by Application (2018-2023) (\$ Millions)

Table Global Coil Zipper Value Market Share Forecast by Application (2018-2023)



Table YKK Basic Information, Manufacturing Base, Sales Area and Its Competitors Table YKK Coil Zipper Sales, Revenue, Price and Gross Margin (2016-2018)

Figure YKK Coil Zipper Market Share (2016-2018)

Table RIRI Basic Information, Manufacturing Base, Sales Area and Its Competitors

Table RIRI Coil Zipper Sales, Revenue, Price and Gross Margin (2016-2018)

Figure RIRI Coil Zipper Market Share (2016-2018)

Table YBS Zipper Basic Information, Manufacturing Base, Sales Area and Its Competitors

Table YBS Zipper Coil Zipper Sales, Revenue, Price and Gross Margin (2016-2018) Figure YBS Zipper Coil Zipper Market Share (2016-2018)

Table KAO SHING ZIPPER Basic Information, Manufacturing Base, Sales Area and Its Competitors

Table KAO SHING ZIPPER Coil Zipper Sales, Revenue, Price and Gross Margin (2016-2018)

Figure KAO SHING ZIPPER Coil Zipper Market Share (2016-2018)

Table IDEAL Fastener? Basic Information, Manufacturing Base, Sales Area and Its Competitors

Table IDEAL Fastener? Coil Zipper Sales, Revenue, Price and Gross Margin (2016-2018)

Figure IDEAL Fastener? Coil Zipper Market Share (2016-2018)

Table Coats Industrial Basic Information, Manufacturing Base, Sales Area and Its Competitors

Table Coats Industrial Coil Zipper Sales, Revenue, Price and Gross Margin (2016-2018) Figure Coats Industrial Coil Zipper Market Share (2016-2018)

Table SBS Basic Information, Manufacturing Base, Sales Area and Its Competitors

Table SBS Coil Zipper Sales, Revenue, Price and Gross Margin (2016-2018)

Figure SBS Coil Zipper Market Share (2016-2018)

Table 3F Basic Information, Manufacturing Base, Sales Area and Its Competitors

Table 3F Coil Zipper Sales, Revenue, Price and Gross Margin (2016-2018)

Figure 3F Coil Zipper Market Share (2016-2018)

Table YCC Basic Information, Manufacturing Base, Sales Area and Its Competitors

Table YCC Coil Zipper Sales, Revenue, Price and Gross Margin (2016-2018)

Figure YCC Coil Zipper Market Share (2016-2018)

Table Weixing Group Basic Information, Manufacturing Base, Sales Area and Its Competitors

Table Weixing Group Coil Zipper Sales, Revenue, Price and Gross Margin (2016-2018) Figure Weixing Group Coil Zipper Market Share (2016-2018)

Table Lampo Basic Information, Manufacturing Base, Sales Area and Its Competitors Table MRS Basic Information, Manufacturing Base, Sales Area and Its Competitors



Table SALMI Basic Information, Manufacturing Base, Sales Area and Its Competitors Table YBS Basic Information, Manufacturing Base, Sales Area and Its Competitors



I would like to order

Product name: 2018-2023 Global Coil Zipper Consumption Market Report

Product link: https://marketpublishers.com/r/2FE433CCFCFEN.html

Price: US\$ 4,660.00 (Single User License / Electronic Delivery)

If you want to order Corporate License or Hard Copy, please, contact our Customer

Service:

info@marketpublishers.com

Payment

To pay by Credit Card (Visa, MasterCard, American Express, PayPal), please, click button on product page https://marketpublishers.com/r/2FE433CCFCFEN.html

To pay by Wire Transfer, please, fill in your contact details in the form below:

First name:		
Last name:		
Email:		
Company:		
Address:		
City:		
Zip code:		
Country:		
Tel:		
Fax:		
Your message:		
	**All fields are required	
	Custumer signature	

Please, note that by ordering from marketpublishers.com you are agreeing to our Terms & Conditions at https://marketpublishers.com/docs/terms.html

To place an order via fax simply print this form, fill in the information below and fax the completed form to +44 20 7900 3970