

2017-2022 Global Top Countries Lead-Acid Batteries Market Report

https://marketpublishers.com/r/243054D1F64EN.html

Date: December 2016

Pages: 129


Price: US\$ 4,960.00 (Single User License)

ID: 243054D1F64EN

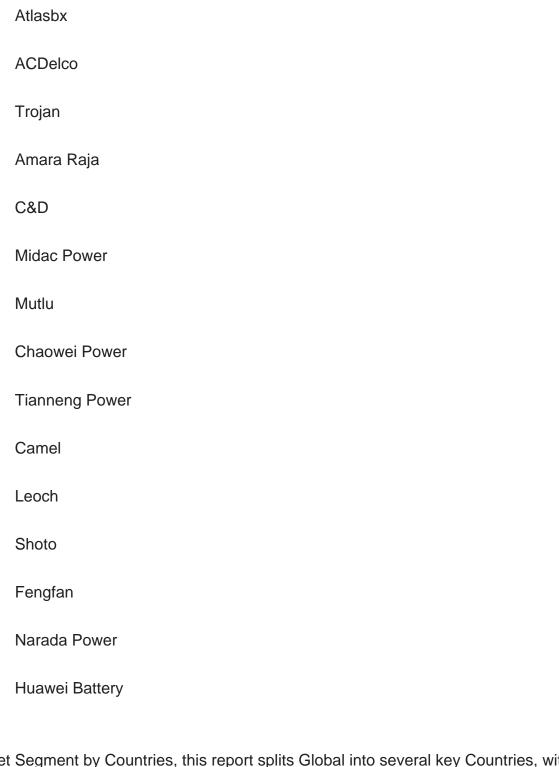
Abstracts

The report requires updating with new data and is sent in 48 hours after order is placed.

This report studies Lead-Acid Batteries in Global market, especially in United States, Canada, Mexico, Germany, France, UK, Italy, Russia, China, Japan, India, Korea, Southeast Asia, Australia, Brazil, Middle East and Africa, focuses on the top Manufacturers in each country, covering








Market Segment by Countries, this report splits Global into several key Countries, with sales, revenue, market share of top 5 players in these Countries, from 2012 to 2017 (forecast), like

1 United States

2 Canada





Flood Lead Acid Battery



Split by applications, this report focuses on sales, market share and growth rate of Lead-Acid Batteries in each application, can be divided into

Starter Battery

Motive Power Battery

Stationary Batteries



Contents

2017-2022 GLOBAL TOP COUNTRIES LEAD-ACID BATTERIES MARKET REPORT

1 LEAD-ACID BATTERIES MARKET OVERVIEW

- 1.1 Product Overview and Scope of Lead-Acid Batteries
- 1.2 Lead-Acid Batteries Segment by Types
 - 1.2.1 Global Sales Market Share of Lead-Acid Batteries by Types in 2015
 - 1.2.2 Valve Regulated Lead Acid Battery
 - 1.2.3 Flood Lead Acid Battery
- 1.3 Lead-Acid Batteries Segment by Applications
- 1.3.1 Lead-Acid Batteries Consumption Market Share by Applications in 2015
- 1.3.2 Starter Battery
- 1.3.3 Motive Power Battery
- 1.3.4 Stationary Batteries
- 1.4 Lead-Acid Batteries Market by Countries
 - 1.4.1 United States Status and Prospect (2012-2022)
 - 1.4.2 Canada Status and Prospect (2012-2022)
 - 1.4.3 Germany Status and Prospect (2012-2022)
 - 1.4.4 France Status and Prospect (2012-2022)
 - 1.4.5 UK Status and Prospect (2012-2022)
 - 1.4.6 Italy Status and Prospect (2012-2022)
 - 1.4.7 Russia Status and Prospect (2012-2022)
 - 1.4.8 China Status and Prospect (2012-2022)
 - 1.4.9 Japan Status and Prospect (2012-2022)
 - 1.4.10 India Status and Prospect (2012-2022)
 - 1.4.11 Korea Status and Prospect (2012-2022)
 - 1.4.12 Southeast Asia Status and Prospect (2012-2022)
 - 1.4.13 Australia Status and Prospect (2012-2022)
 - 1.4.14 Brazil Status and Prospect (2012-2022)
 - 1.4.15 Mexico Status and Prospect (2012-2022)
 - 1.4.16 Middle East Status and Prospect (2012-2022)
 - 1.4.17 Africa Status and Prospect (2012-2022)
- 1.5 Global Lead-Acid Batteries Overview and Market Size (Value) (2012-2022)
 - 1.5.1 Global Market Lead-Acid Batteries Overview
- 1.5.2 Global Market Lead-Acid Batteries Revenue (Million USD) and Growth Rate (2012-2022)



2 GLOBAL LEAD-ACID BATTERIES SALES, REVENUE (VALUE) AND MARKET SHARE BY MANUFACTURERS

- 2.1 Global Lead-Acid Batteries Sales and Market Share in 2015 and 2016 by Manufacturers
- 2.2 Global Lead-Acid Batteries Revenue and Market Share by Manufacturers in 2015 and 2016
- 2.3 Global Lead-Acid Batteries Average Price by Manufacturers in 2015 and 2016
- 2.4 Global Lead-Acid Batteries Manufacturing Base Distribution, Sales Area, Product Types by Manufacturers
- 2.5 Lead-Acid Batteries Market Competitive Situation and Trends
- 2.5.1 Lead-Acid Batteries Market Concentration Rate
- 2.5.2 Lead-Acid Batteries Market Share of Top 3 and Top 5 Manufacturers
- 2.5.3 Mergers & Acquisitions, Expansion

3 GLOBAL LEAD-ACID BATTERIES SALES, REVENUE (VALUE) BY COUNTRIES, TYPE AND APPLICATION (2012-2017)

- 3.1 Global Lead-Acid Batteries Sales, Revenue and Market Share by Countries (2012-2017)
 - 3.1.1 Global Lead-Acid Batteries Sales and Market Share by Countries (2012-2017)
- 3.1.2 Global Lead-Acid Batteries Revenue and Market Share by Countries (2012-2017)
 - 3.1.3 Global Lead-Acid Batteries Price by Countries (2012-2017)
- 3.2 Global Lead-Acid Batteries Sales, Revenue, Market Share and Price by Type (2012-2017)
 - 3.2.1 Global Lead-Acid Batteries Sales and Market Share by Type (2012-2017)
 - 3.2.2 Global Lead-Acid Batteries Revenue and Market Share by Type (2012-2017)
 - 3.2.3 Global Lead-Acid Batteries Price by Type (2012-2017)
- 3.3 Global Lead-Acid Batteries Sales and Market Share by Application (2012-2017)
- 3.4 Global Market Lead-Acid Batteries Sales, Revenue, Price and Gross Margin (2012-2017)

4 GLOBAL LEAD-ACID BATTERIES MANUFACTURERS PROFILES/ANALYSIS

- 4.1 Johnson Controls
- 4.1.1 Company Basic Information, Manufacturing Base, Sales Area and Its Competitors
 - 4.1.2 Lead-Acid Batteries Product Types, Application and Specification



- 4.1.2.1 Type
- 4.1.2.2 Type
- 4.1.3 Johnson Controls Lead-Acid Batteries Sales, Revenue, Price and Gross Margin (2012-2017)
- 4.1.4 Main Business/Business Overview
- 4.2 Exide Technologies
- 4.2.1 Company Basic Information, Manufacturing Base, Sales Area and Its Competitors
 - 4.2.2 Lead-Acid Batteries Product Types, Application and Specification
 - 4.2.2.1 Type
 - 4.2.2.2 Type
- 4.2.3 Exide Technologies Lead-Acid Batteries Sales, Revenue, Price and Gross Margin (2012-2017)
 - 4.2.4 Main Business/Business Overview
- 4.3 GS Yuasa
- 4.3.1 Company Basic Information, Manufacturing Base, Sales Area and Its Competitors
 - 4.3.2 Lead-Acid Batteries Product Types, Application and Specification
 - 4.3.2.1 Type
 - 4.3.2.2 Type
- 4.3.3 GS Yuasa Lead-Acid Batteries Sales, Revenue, Price and Gross Margin (2012-2017)
 - 4.3.4 Main Business/Business Overview
- 4.4 EnerSys
- 4.4.1 Company Basic Information, Manufacturing Base, Sales Area and Its Competitors
 - 4.4.2 Lead-Acid Batteries Product Types, Application and Specification
 - 4.4.2.1 Type
 - 4.4.2.2 Type
- 4.4.3 EnerSys Lead-Acid Batteries Sales, Revenue, Price and Gross Margin (2012-2017)
 - 4.4.4 Main Business/Business Overview
- 4.5 CSB Battery
- 4.5.1 Company Basic Information, Manufacturing Base, Sales Area and Its Competitors
 - 4.5.2 Lead-Acid Batteries Product Types, Application and Specification
 - 4.5.2.1 Type
 - 4.5.2.2 Type
- 4.5.3 CSB Battery Lead-Acid Batteries Sales, Revenue, Price and Gross Margin



(2012-2017)

- 4.5.4 Main Business/Business Overview
- 4.6 Sebang
- 4.6.1 Company Basic Information, Manufacturing Base, Sales Area and Its Competitors
 - 4.6.2 Lead-Acid Batteries Product Types, Application and Specification
 - 4.6.2.1 Type
 - 4.6.2.2 Type
- 4.6.3 Sebang Lead-Acid Batteries Sales, Revenue, Price and Gross Margin (2012-2017)
 - 4.6.4 Main Business/Business Overview
- 4.7 East Penn
- 4.7.1 Company Basic Information, Manufacturing Base, Sales Area and Its Competitors
 - 4.7.2 Lead-Acid Batteries Product Types, Application and Specification
 - 4.7.2.1 Type
 - 4.7.2.2 Type
- 4.7.3 East Penn Lead-Acid Batteries Sales, Revenue, Price and Gross Margin (2012-2017)
- 4.7.4 Main Business/Business Overview
- 4.8 Fiamm
- 4.8.1 Company Basic Information, Manufacturing Base, Sales Area and Its Competitors
 - 4.8.2 Lead-Acid Batteries Product Types, Application and Specification
 - 4.8.2.1 Type
 - 4.8.2.2 Type
- 4.8.3 Fiamm Lead-Acid Batteries Sales, Revenue, Price and Gross Margin (2012-2017)
 - 4.8.4 Main Business/Business Overview
- 4.9 Panasonic
- 4.9.1 Company Basic Information, Manufacturing Base, Sales Area and Its Competitors
 - 4.9.2 Lead-Acid Batteries Product Types, Application and Specification
 - 4.9.2.1 Type
 - 4.9.2.2 Type
- 4.9.3 Panasonic Lead-Acid Batteries Sales, Revenue, Price and Gross Margin (2012-2017)
 - 4.9.4 Main Business/Business Overview
- 4.10 NorthStar



- 4.10.1 Company Basic Information, Manufacturing Base, Sales Area and Its Competitors
 - 4.10.2 Lead-Acid Batteries Product Types, Application and Specification
 - 4.10.2.1 Type
 - 4.10.2.2 Type
- 4.10.3 NorthStar Lead-Acid Batteries Sales, Revenue, Price and Gross Margin (2012-2017)
 - 4.10.4 Main Business/Business Overview
- 4.11 Atlasbx
- 4.11.1 Company Basic Information, Manufacturing Base, Sales Area and Its Competitors
 - 4.11.2 Lead-Acid Batteries Product Types, Application and Specification
 - 4.11.2.1 Type
 - 4.11.2.2 Type
- 4.11.3 Atlasbx Lead-Acid Batteries Sales, Revenue, Price and Gross Margin (2012-2017)
 - 4.11.4 Main Business/Business Overview
- 4.12 ACDelco
- 4.12.1 Company Basic Information, Manufacturing Base, Sales Area and Its Competitors
 - 4.12.2 Lead-Acid Batteries Product Types, Application and Specification
 - 4.12.2.1 Type
 - 4.12.2.2 Type
- 4.12.3 ACDelco Lead-Acid Batteries Sales, Revenue, Price and Gross Margin (2012-2017)
 - 4.12.4 Main Business/Business Overview
- 4.13 Trojan
- 4.13.1 Company Basic Information, Manufacturing Base, Sales Area and Its Competitors
 - 4.13.2 Lead-Acid Batteries Product Types, Application and Specification
 - 4.13.2.1 Type
 - 4.13.2.2 Type
- 4.13.3 Trojan Lead-Acid Batteries Sales, Revenue, Price and Gross Margin (2012-2017)
 - 4.13.4 Main Business/Business Overview
- 4.14 Amara Raja
- 4.14.1 Company Basic Information, Manufacturing Base, Sales Area and Its Competitors
 - 4.14.2 Lead-Acid Batteries Product Types, Application and Specification



- 4.14.2.1 Type
- 4.14.2.2 Type
- 4.14.3 Amara Raja Lead-Acid Batteries Sales, Revenue, Price and Gross Margin (2012-2017)
 - 4.14.4 Main Business/Business Overview
- 4.15 C&D
- 4.15.1 Company Basic Information, Manufacturing Base, Sales Area and Its Competitors
 - 4.15.2 Lead-Acid Batteries Product Types, Application and Specification
 - 4.15.2.1 Type
 - 4.15.2.2 Type
- 4.15.3 C&D Lead-Acid Batteries Sales, Revenue, Price and Gross Margin (2012-2017)
- 4.15.4 Main Business/Business Overview
- 4.16 Midac Power
- 4.16.1 Company Basic Information, Manufacturing Base, Sales Area and Its Competitors
 - 4.16.2 Lead-Acid Batteries Product Types, Application and Specification
 - 4.16.2.1 Type
 - 4.16.2.2 Type
- 4.16.3 Midac Power Lead-Acid Batteries Sales, Revenue, Price and Gross Margin (2012-2017)
 - 4.16.4 Main Business/Business Overview
- 4.17 Mutlu
- 4.17.1 Company Basic Information, Manufacturing Base, Sales Area and Its Competitors
 - 4.17.2 Lead-Acid Batteries Product Types, Application and Specification
 - 4.17.2.1 Type
 - 4.17.2.2 Type
- 4.17.3 Mutlu Lead-Acid Batteries Sales, Revenue, Price and Gross Margin (2012-2017)
 - 4.17.4 Main Business/Business Overview
- 4.18 Chaowei Power
- 4.18.1 Company Basic Information, Manufacturing Base, Sales Area and Its Competitors
 - 4.18.2 Lead-Acid Batteries Product Types, Application and Specification
 - 4.18.2.1 Type
 - 4.18.2.2 Type
- 4.18.3 Chaowei Power Lead-Acid Batteries Sales, Revenue, Price and Gross Margin (2012-2017)



- 4.18.4 Main Business/Business Overview
- 4.19 Tianneng Power
- 4.19.1 Company Basic Information, Manufacturing Base, Sales Area and Its Competitors
 - 4.19.2 Lead-Acid Batteries Product Types, Application and Specification
 - 4.19.2.1 Type
 - 4.19.2.2 Type
- 4.19.3 Tianneng Power Lead-Acid Batteries Sales, Revenue, Price and Gross Margin (2012-2017)
 - 4.19.4 Main Business/Business Overview
- 4.20 Camel
- 4.20.1 Company Basic Information, Manufacturing Base, Sales Area and Its Competitors
 - 4.20.2 Lead-Acid Batteries Product Types, Application and Specification
 - 4.20.2.1 Type
 - 4.20.2.2 Type
- 4.20.3 Camel Lead-Acid Batteries Sales, Revenue, Price and Gross Margin (2012-2017)
 - 4.20.4 Main Business/Business Overview
- 4.21 Leoch
- 4.21.1 Company Basic Information, Manufacturing Base, Sales Area and Its Competitors
 - 4.21.2 Lead-Acid Batteries Product Types, Application and Specification
 - 4.21.2.1 Type
 - 4.21.2.2 Type
- 4.21.3 Leoch Lead-Acid Batteries Sales, Revenue, Price and Gross Margin (2012-2017)
 - 4.21.4 Main Business/Business Overview
- 4.22 Shoto
- 4.22.1 Company Basic Information, Manufacturing Base, Sales Area and Its Competitors
 - 4.22.2 Lead-Acid Batteries Product Types, Application and Specification
 - 4.22.2.1 Type
 - 4.22.2.2 Type
- 4.22.3 Shoto Lead-Acid Batteries Sales, Revenue, Price and Gross Margin (2012-2017)
 - 4.22.4 Main Business/Business Overview
- 4.23 Fengfan
- 4.23.1 Company Basic Information, Manufacturing Base, Sales Area and Its



Competitors

- 4.23.2 Lead-Acid Batteries Product Types, Application and Specification
 - 4.23.2.1 Type
 - 4.23.2.2 Type
- 4.23.3 Fengfan Lead-Acid Batteries Sales, Revenue, Price and Gross Margin (2012-2017)
- 4.23.4 Main Business/Business Overview
- 4.24 Narada Power
- 4.24.1 Company Basic Information, Manufacturing Base, Sales Area and Its Competitors
 - 4.24.2 Lead-Acid Batteries Product Types, Application and Specification
 - 4.24.2.1 Type
 - 4.24.2.2 Type
- 4.24.3 Narada Power Lead-Acid Batteries Sales, Revenue, Price and Gross Margin (2012-2017)
 - 4.24.4 Main Business/Business Overview
- 4.25 Huawei Battery
- 4.25.1 Company Basic Information, Manufacturing Base, Sales Area and Its Competitors
 - 4.25.2 Lead-Acid Batteries Product Types, Application and Specification
 - 4.25.2.1 Type
 - 4.25.2.2 Type
- 4.25.3 Huawei Battery Lead-Acid Batteries Sales, Revenue, Price and Gross Margin (2012-2017)
 - 4.25.4 Main Business/Business Overview

5 NORTH AMERICA LEAD-ACID BATTERIES SALES, REVENUE (VALUE) BY COUNTRIES, TYPE AND APPLICATION (2012-2017)

- 5.1 North America Lead-Acid Batteries Sales, Revenue and Market Share by Countries (2012-2017)
- 5.1.1 North America Lead-Acid Batteries Sales and Market Share by Countries (2012-2017)
- 5.1.2 North America Lead-Acid Batteries Revenue and Market Share by Countries (2012-2017)
- 5.1.3 North America Lead-Acid Batteries Price by Countries (2012-2017)
- 5.1.4 North America Market Lead-Acid Batteries Sales, Revenue, Price and Gross Margin (2012-2017)
 - 5.1.5 North America Lead-Acid Batteries Import & Export (2012-2017)



- 5.2 United States Lead-Acid Batteries Sales, Revenue and Growth, by Type and Application (2012-2017)
 - 5.2.1 United States Lead-Acid Batteries Sales, Revenue and Growth Rate (2012-2017)
 - 5.2.2 United States Lead-Acid Batteries Sales and Market Share by Type (2012-2017)
- 5.2.3 United States Lead-Acid Batteries Revenue and Market Share by Type (2012-2017)
 - 5.2.4 United States Lead-Acid Batteries Price by Type (2012-2017)
- 5.2.5 United States Lead-Acid Batteries Sales and Market Share by Application (2012-2017)
- 5.3 Canada Lead-Acid Batteries Sales, Revenue and Growth, by Type and Application (2012-2017)
 - 5.3.1 Canada Lead-Acid Batteries Sales, Revenue and Growth Rate (2012-2017)
 - 5.3.2 Canada Lead-Acid Batteries Sales and Market Share by Type (2012-2017)
 - 5.3.3 Canada Lead-Acid Batteries Revenue and Market Share by Type (2012-2017)
 - 5.3.4 Canada Lead-Acid Batteries Price by Type (2012-2017)
 - 5.3.5 Canada Lead-Acid Batteries Sales and Market Share by Application (2012-2017)

6 LATIN AMERICA LEAD-ACID BATTERIES SALES, REVENUE (VALUE) BY COUNTRIES, TYPE AND APPLICATION (2012-2017)

- 6.1 Latin America Lead-Acid Batteries Sales, Revenue and Market Share by Countries (2012-2017)
- 6.1.1 Latin America Lead-Acid Batteries Sales and Market Share by Countries (2012-2017)
- 6.1.2 Latin America Lead-Acid Batteries Revenue and Market Share by Countries (2012-2017)
 - 6.1.3 Latin America Lead-Acid Batteries Price by Countries (2012-2017)
- 6.1.4 Latin America Market Lead-Acid Batteries Sales, Revenue, Price and Gross Margin (2012-2017)
 - 6.1.5 Latin America Lead-Acid Batteries Import & Export (2012-2017)
- 6.2 Mexico Lead-Acid Batteries Sales, Revenue and Growth, by Type and Application (2012-2017)
- 6.2.1 Mexico Lead-Acid Batteries Sales, Revenue and Growth Rate (2012-2017)
- 6.2.2 Mexico Lead-Acid Batteries Sales and Market Share by Type (2012-2017)
- 6.2.3 Mexico Lead-Acid Batteries Revenue and Market Share by Type (2012-2017)
- 6.2.4 Mexico Lead-Acid Batteries Price by Type (2012-2017)
- 6.2.5 Mexico Lead-Acid Batteries Sales and Market Share by Application (2012-2017)
- 6.3 Brazil Lead-Acid Batteries Sales, Revenue and Growth, by Type and Application (2012-2017)



- 6.3.1 Brazil Lead-Acid Batteries Sales, Revenue and Growth Rate (2012-2017)
- 6.3.2 Brazil Lead-Acid Batteries Sales and Market Share by Type (2012-2017)
- 6.3.3 Brazil Lead-Acid Batteries Revenue and Market Share by Type (2012-2017)
- 6.3.4 Brazil Lead-Acid Batteries Price by Type (2012-2017)
- 6.3.5 Brazil Lead-Acid Batteries Sales and Market Share by Application (2012-2017)

7 EUROPE LEAD-ACID BATTERIES SALES, REVENUE (VALUE) BY COUNTRIES, TYPE AND APPLICATION (2012-2017)

- 7.1 Europe Lead-Acid Batteries Sales, Revenue and Market Share by Countries (2012-2017)
 - 7.1.1 Europe Lead-Acid Batteries Sales and Market Share by Countries (2012-2017)
- 7.1.2 Europe Lead-Acid Batteries Revenue and Market Share by Countries (2012-2017)
- 7.1.3 Europe Lead-Acid Batteries Price by Countries (2012-2017)
- 7.1.4 Europe Market Lead-Acid Batteries Sales, Revenue, Price and Gross Margin (2012-2017)
 - 7.1.5 Europe Lead-Acid Batteries Import & Export (2012-2017)
- 7.2 Germany Lead-Acid Batteries Sales, Revenue and Growth, by Type and Application (2012-2017)
 - 7.2.1 Germany Lead-Acid Batteries Sales, Revenue and Growth Rate (2012-2017)
 - 7.2.2 Germany Lead-Acid Batteries Sales and Market Share by Type (2012-2017)
 - 7.2.3 Germany Lead-Acid Batteries Revenue and Market Share by Type (2012-2017)
 - 7.2.4 Germany Lead-Acid Batteries Price by Type (2012-2017)
- 7.2.5 Germany Lead-Acid Batteries Sales and Market Share by Application (2012-2017)
- 7.3 France Lead-Acid Batteries Sales, Revenue and Growth, by Type and Application (2012-2017)
 - 7.3.1 France Lead-Acid Batteries Sales, Revenue and Growth Rate (2012-2017)
 - 7.3.2 France Lead-Acid Batteries Sales and Market Share by Type (2012-2017)
 - 7.3.3 France Lead-Acid Batteries Revenue and Market Share by Type (2012-2017)
 - 7.3.4 France Lead-Acid Batteries Price by Type (2012-2017)
 - 7.3.5 France Lead-Acid Batteries Sales and Market Share by Application (2012-2017)
- 7.4 UK Lead-Acid Batteries Sales, Revenue and Growth, by Type and Application (2012-2017)
 - 7.4.1 UK Lead-Acid Batteries Sales, Revenue and Growth Rate (2012-2017)
 - 7.4.2 UK Lead-Acid Batteries Sales and Market Share by Type (2012-2017)
 - 7.4.3 UK Lead-Acid Batteries Revenue and Market Share by Type (2012-2017)
 - 7.4.4 UK Lead-Acid Batteries Price by Type (2012-2017)



- 7.4.5 UK Lead-Acid Batteries Sales and Market Share by Application (2012-2017)
- 7.5 Italy Lead-Acid Batteries Sales, Revenue and Growth, by Type and Application (2012-2017)
 - 7.5.1 Italy Lead-Acid Batteries Sales, Revenue and Growth Rate (2012-2017)
 - 7.5.2 Italy Lead-Acid Batteries Sales and Market Share by Type (2012-2017)
- 7.5.3 Italy Lead-Acid Batteries Revenue and Market Share by Type (2012-2017)
- 7.5.4 Italy Lead-Acid Batteries Price by Type (2012-2017)
- 7.5.5 Italy Lead-Acid Batteries Sales and Market Share by Application (2012-2017)
- 7.6 Russia Lead-Acid Batteries Sales, Revenue and Growth, by Type and Application (2012-2017)
- 7.6.1 Russia Lead-Acid Batteries Sales, Revenue and Growth Rate (2012-2017)
- 7.6.2 Russia Lead-Acid Batteries Sales and Market Share by Type (2012-2017)
- 7.6.3 Russia Lead-Acid Batteries Revenue and Market Share by Type (2012-2017)
- 7.6.4 Russia Lead-Acid Batteries Price by Type (2012-2017)
- 7.6.5 Russia Lead-Acid Batteries Sales and Market Share by Application (2012-2017)

8 ASIA-PACIFIC LEAD-ACID BATTERIES SALES, REVENUE (VALUE) BY COUNTRIES, TYPE AND APPLICATION (2012-2017)

- 8.1 Asia-Pacific Lead-Acid Batteries Sales, Revenue and Market Share by Countries (2012-2017)
- 8.1.1 Asia-Pacific Lead-Acid Batteries Sales and Market Share by Countries (2012-2017)
- 8.1.2 Asia-Pacific Lead-Acid Batteries Revenue and Market Share by Countries (2012-2017)
 - 8.1.3 Asia-Pacific Lead-Acid Batteries Price by Countries (2012-2017)
- 8.1.4 Asia-Pacific Market Lead-Acid Batteries Sales, Revenue, Price and Gross Margin (2012-2017)
 - 8.1.5 Asia-Pacific Lead-Acid Batteries Import & Export (2012-2017)
- 8.2 China Lead-Acid Batteries Sales, Revenue and Growth, by Type and Application (2012-2017)
 - 8.2.1 China Lead-Acid Batteries Sales, Revenue and Growth Rate (2012-2017)
 - 8.2.2 China Lead-Acid Batteries Sales and Market Share by Type (2012-2017)
 - 8.2.3 China Lead-Acid Batteries Revenue and Market Share by Type (2012-2017)
 - 8.2.4 China Lead-Acid Batteries Price by Type (2012-2017)
 - 8.2.5 China Lead-Acid Batteries Sales and Market Share by Application (2012-2017)
- 8.3 Japan Lead-Acid Batteries Sales, Revenue and Growth, by Type and Application (2012-2017)
- 8.3.1 Japan Lead-Acid Batteries Sales, Revenue and Growth Rate (2012-2017)



- 8.3.2 Japan Lead-Acid Batteries Sales and Market Share by Type (2012-2017)
- 8.3.3 Japan Lead-Acid Batteries Revenue and Market Share by Type (2012-2017)
- 8.3.4 Japan Lead-Acid Batteries Price by Type (2012-2017)
- 8.3.5 Japan Lead-Acid Batteries Sales and Market Share by Application (2012-2017)
- 8.4 Korea Lead-Acid Batteries Sales, Revenue and Growth, by Type and Application (2012-2017)
- 8.4.1 Korea Lead-Acid Batteries Sales, Revenue and Growth Rate (2012-2017)
- 8.4.2 Korea Lead-Acid Batteries Sales and Market Share by Type (2012-2017)
- 8.4.3 Korea Lead-Acid Batteries Revenue and Market Share by Type (2012-2017)
- 8.4.4 Korea Lead-Acid Batteries Price by Type (2012-2017)
- 8.4.5 Korea Lead-Acid Batteries Sales and Market Share by Application (2012-2017)
- 8.5 India Lead-Acid Batteries Sales, Revenue and Growth, by Type and Application (2012-2017)
 - 8.5.1 India Lead-Acid Batteries Sales, Revenue and Growth Rate (2012-2017)
- 8.5.2 India Lead-Acid Batteries Sales and Market Share by Type (2012-2017)
- 8.5.3 India Lead-Acid Batteries Revenue and Market Share by Type (2012-2017)
- 8.5.4 India Lead-Acid Batteries Price by Type (2012-2017)
- 8.5.5 India Lead-Acid Batteries Sales and Market Share by Application (2012-2017)
- 8.6 Southeast Asia Lead-Acid Batteries Sales, Revenue and Growth, by Type and Application (2012-2017)
- 8.6.1 Southeast Asia Lead-Acid Batteries Sales, Revenue and Growth Rate (2012-2017)
- 8.6.2 Southeast Asia Lead-Acid Batteries Sales and Market Share by Type (2012-2017)
- 8.6.3 Southeast Asia Lead-Acid Batteries Revenue and Market Share by Type (2012-2017)
- 8.6.4 Southeast Asia Lead-Acid Batteries Price by Type (2012-2017)
- 8.6.5 Southeast Asia Lead-Acid Batteries Sales and Market Share by Application (2012-2017)

9 MIDDLE EAST AND AFRICA LEAD-ACID BATTERIES SALES, REVENUE (VALUE) BY COUNTRIES, TYPE AND APPLICATION (2012-2017)

- 9.1 Middle East and Africa Lead-Acid Batteries Sales, Revenue and Market Share by Countries (2012-2017)
- 9.1.1 Middle East and Africa Lead-Acid Batteries Sales and Market Share by Countries (2012-2017)
- 9.1.2 Middle East and Africa Lead-Acid Batteries Revenue and Market Share by Countries (2012-2017)



- 9.1.3 Middle East and Africa Lead-Acid Batteries Price by Countries (2012-2017)
- 9.1.4 Middle East and Africa Market Lead-Acid Batteries Sales, Revenue, Price and Gross Margin (2012-2017)
- 9.2 Middle East Lead-Acid Batteries Sales, Revenue and Growth, by Type and Application (2012-2017)
- 9.2.1 Middle East Lead-Acid Batteries Sales, Revenue and Growth Rate (2012-2017)
- 9.2.2 Middle East Lead-Acid Batteries Sales and Market Share by Type (2012-2017)
- 9.2.3 Middle East Lead-Acid Batteries Revenue and Market Share by Type (2012-2017)
- 9.2.4 Middle East Lead-Acid Batteries Price by Type (2012-2017)
- 9.2.5 Middle East Lead-Acid Batteries Sales and Market Share by Application (2012-2017)
- 9.3 Africa Lead-Acid Batteries Sales, Revenue and Growth, by Type and Application (2012-2017)
- 9.3.1 Africa Lead-Acid Batteries Sales, Revenue and Growth Rate (2012-2017)
- 9.3.2 Africa Lead-Acid Batteries Sales and Market Share by Type (2012-2017)
- 9.3.3 Africa Lead-Acid Batteries Revenue and Market Share by Type (2012-2017)
- 9.3.4 Africa Lead-Acid Batteries Price by Type (2012-2017)
- 9.3.5 Africa Lead-Acid Batteries Sales and Market Share by Application (2012-2017)

10 LEAD-ACID BATTERIES MANUFACTURING COST ANALYSIS

- 10.1 Lead-Acid Batteries Key Raw Materials Analysis
 - 10.1.1 Key Raw Materials
 - 10.1.2 Price Trend of Key Raw Materials
 - 10.1.3 Key Suppliers of Raw Materials
 - 10.1.4 Market Concentration Rate of Raw Materials
- 10.2 Proportion of Manufacturing Cost Structure
 - 10.2.1 Raw Materials
 - 10.2.2 Labor Cost
- 10.2.3 Manufacturing Expenses
- 10.3 Manufacturing Process Analysis of Lead-Acid Batteries

11 INDUSTRIAL CHAIN, SOURCING STRATEGY AND DOWNSTREAM BUYERS

- 11.1 Lead-Acid Batteries Industrial Chain Analysis
- 11.2 Upstream Raw Materials Sourcing
- 11.3 Raw Materials Sources of Lead-Acid Batteries Major Manufacturers in 2015
- 11.4 Downstream Buyers



12 MARKETING STRATEGY ANALYSIS, DISTRIBUTORS/TRADERS

- 12.1 Marketing Channel
 - 12.1.1 Direct Marketing
 - 12.1.2 Indirect Marketing
 - 12.1.3 Marketing Channel Development Trend
- 12.2 Market Positioning
 - 12.2.1 Pricing Strategy
 - 12.2.2 Brand Strategy
 - 12.2.3 Target Client
- 12.3 Distributors/Traders List

13 MARKET EFFECT FACTORS ANALYSIS

- 13.1 Technology Progress/Risk
 - 13.1.1 Substitutes Threat
 - 13.1.2 Technology Progress in Related Industry
- 13.2 Consumer Needs/Customer Preference Change
- 13.3 Economic/Political Environmental Change

14 GLOBAL LEAD-ACID BATTERIES MARKET FORECAST (2017-2022)

- 14.1 Global Lead-Acid Batteries Sales, Revenue Forecast (2017-2022)
- 14.2 Global Lead-Acid Batteries Sales, Consumption Forecast by Countries (2017-2022)
- 14.3 Global Lead-Acid Batteries Sales Forecast by Type (2017-2022)
- 14.4 Global Lead-Acid Batteries Sales Forecast by Application (2017-2022)
- 14.5 Lead-Acid Batteries Price Forecast (2017-2022)

15 RESEARCH FINDINGS AND CONCLUSION

16 APPENDIX

- 16.1 Methodology
- 16.2 Analyst Introduction
- 16.3 Data Source



List Of Tables

LIST OF TABLES AND FIGURES

Figure Picture of Lead-Acid Batteries

Table Product Specifications of Lead-Acid Batteries

Figure Global Sales Market Share of Lead-Acid Batteries by Types in 2015

Table Types of Lead-Acid Batteries

Figure Product Picture of Valve Regulated Lead Acid Battery

Table Major Players of Valve Regulated Lead Acid Battery

Figure Product Picture of Flood Lead Acid Battery

Table Major Players of Flood Lead Acid Battery

Table Lead-Acid Batteries Consumption Market Share by Applications in 2015

Figure Starter Battery Examples

Figure Motive Power Battery Examples

Figure Stationary Batteries Examples

Figure United States Lead-Acid Batteries Revenue (Million USD) and Growth Rate (2012-2022)

Figure Canada Lead-Acid Batteries Revenue (Million USD) and Growth Rate (2012-2022)

Figure Germany Lead-Acid Batteries Revenue (Million USD) and Growth Rate (2012-2022)

Figure France Lead-Acid Batteries Revenue (Million USD) and Growth Rate (2012-2022)

Figure UK Lead-Acid Batteries Revenue (Million USD) and Growth Rate (2012-2022)

Figure Italy Lead-Acid Batteries Revenue (Million USD) and Growth Rate (2012-2022)

Figure Russia Lead-Acid Batteries Revenue (Million USD) and Growth Rate (2012-2022)

Figure China Lead-Acid Batteries Revenue (Million USD) and Growth Rate (2012-2022)

Figure Japan Lead-Acid Batteries Revenue (Million USD) and Growth Rate (2012-2022)

Figure India Lead-Acid Batteries Revenue (Million USD) and Growth Rate (2012-2022)

Figure Korea Lead-Acid Batteries Revenue (Million USD) and Growth Rate (2012-2022)

Figure Southeast Asia Lead-Acid Batteries Revenue (Million USD) and Growth Rate (2012-2022)

Figure Australia Lead-Acid Batteries Revenue (Million USD) and Growth Rate (2012-2022)

Figure Brazil Lead-Acid Batteries Revenue (Million USD) and Growth Rate (2012-2022) Figure Mexico Lead-Acid Batteries Revenue (Million USD) and Growth Rate (2012-2022)



Figure Middle East Lead-Acid Batteries Revenue (Million USD) and Growth Rate (2012-2022)

Figure Africa Lead-Acid Batteries Revenue (Million USD) and Growth Rate (2012-2022) Figure Global Lead-Acid Batteries Revenue (Million USD) and Growth Rate (2012-2022)

Table Global Lead-Acid Batteries Sales by Manufacturers in 2015 and 2016

Table Global Lead-Acid Batteries Sales Market Share (%) by Manufacturers in 2015 and 2016

Figure Global Lead-Acid Batteries Sales Share by Manufacturers in 2015

Figure Global Lead-Acid Batteries Sales Share by Manufacturers in 2016

Table Global Lead-Acid Batteries Revenue by Manufacturers in 2015 and 2016

Table Global Lead-Acid Batteries Revenue Market Share (%) by Manufacturers in 2015 and 2016

Figure Global Lead-Acid Batteries Revenue Share by Manufacturers in 2015

Figure Global Lead-Acid Batteries Revenue Share by Manufacturers in 2016

Table Global Lead-Acid Batteries Average Price by Manufacturers in 2015 and 2016

Table Global Lead-Acid Batteries Average Price by Manufacturers in 2016

Table Global Lead-Acid Batteries Manufacturing Base Distribution and Sales Area by Manufacturers

Table Manufacturers Lead-Acid Batteries Product Types

Figure Lead-Acid Batteries Market Share of Top 3 Manufacturers

Figure Lead-Acid Batteries Market Share of Top 5 Manufacturers

Table Global Lead-Acid Batteries Sales by Countries (2012-2017)

Table Global Lead-Acid Batteries Sales and Market Share by Countries (2012-2017)

Figure Global Lead-Acid Batteries Sales Market Share by Countries (2012)

Figure Global Lead-Acid Batteries Sales Market Share by Countries (2016)

Table Global Lead-Acid Batteries Revenue by Countries (2012-2017)

Table Global Lead-Acid Batteries Revenue and Market Share by Countries (2012-2017)

Figure 2012 Global Lead-Acid Batteries Revenue Market Share by Countries

Figure 2016 Global Lead-Acid Batteries Revenue Market Share by Countries

Table Global Lead-Acid Batteries Price by Countries (2012-2017)

Table Global Lead-Acid Batteries Sales by Type (2012-2017)

Table Global Lead-Acid Batteries Sales and Market Share by Type (2012-2017)

Figure Global Lead-Acid Batteries Sales Market Share by Type (2012-2017)

Figure 2016 Global Lead-Acid Batteries Sales Market Share by Type

Table Global Lead-Acid Batteries Revenue by Type (2012-2017)

Table Global Lead-Acid Batteries Revenue and Market Share by Type (2012-2017)

Figure Global Lead-Acid Batteries Revenue Market Share by Type (2012-2017)

Figure 2016 Global Lead-Acid Batteries Revenue Market Share by Type



Table Global Lead-Acid Batteries Price by Type (2012-2017)

Table Global Lead-Acid Batteries Sales by Application (2012-2017)

Table Global Lead-Acid Batteries Sales and Market Share by Application (2012-2017)

Figure Global Lead-Acid Batteries Sales Market Share by Application (2012-2017)

Figure 2016 Global Lead-Acid Batteries Sales Market Share by Application

Table Global Market Lead-Acid Batteries Sales, Revenue, Price and Gross Margin (2012-2017)

Table Johnson Controls Basic Information, Manufacturing Base, Sales Area and Its Competitors

Table Johnson Controls Lead-Acid Batteries Sales, Revenue, Price and Gross Margin (2012-2017)

Figure Johnson Controls Lead-Acid Batteries Market Share (2012-2017)

Table Exide Technologies Basic Information, Manufacturing Base, Sales Area and Its Competitors

Table GS Yuasa Lead-Acid Batteries Sales, Revenue, Price and Gross Margin (2012-2017)

Figure Exide Technologies Lead-Acid Batteries Market Share (2012-2017)

Table GS Yuasa Basic Information, Manufacturing Base, Sales Area and Its Competitors

Table GS Yuasa Lead-Acid Batteries Sales, Revenue, Price and Gross Margin (2012-2017)

Figure GS Yuasa Lead-Acid Batteries Market Share (2012-2017)

Table EnerSys Basic Information, Manufacturing Base, Sales Area and Its Competitors Table EnerSys Lead-Acid Batteries Sales, Revenue, Price and Gross Margin (2012-2017)

Figure EnerSys Lead-Acid Batteries Market Share (2012-2017)

Table CSB Battery Basic Information, Manufacturing Base, Sales Area and Its Competitors

Table CSB Battery Lead-Acid Batteries Sales, Revenue, Price and Gross Margin (2012-2017)

Figure CSB Battery Lead-Acid Batteries Market Share (2012-2017)

Table Sebang Basic Information, Manufacturing Base, Sales Area and Its Competitors Table Sebang Lead-Acid Batteries Sales, Revenue, Price and Gross Margin (2012-2017)

Figure Sebang Lead-Acid Batteries Market Share (2012-2017)

Table East Penn Basic Information, Manufacturing Base, Sales Area and Its Competitors

Table East Penn Lead-Acid Batteries Sales, Revenue, Price and Gross Margin (2012-2017)



Figure East Penn Lead-Acid Batteries Market Share (2012-2017)

Table Fiamm Basic Information, Manufacturing Base, Sales Area and Its Competitors Table Fiamm Lead-Acid Batteries Sales, Revenue, Price and Gross Margin (2012-2017) Figure Fiamm Lead-Acid Batteries Market Share (2012-2017)

Table Panasonic Basic Information, Manufacturing Base, Sales Area and Its Competitors

Table Panasonic Lead-Acid Batteries Sales, Revenue, Price and Gross Margin (2012-2017)

Figure Panasonic Lead-Acid Batteries Market Share (2012-2017)

Table NorthStar Basic Information, Manufacturing Base, Sales Area and Its Competitors Table NorthStar Lead-Acid Batteries Sales, Revenue, Price and Gross Margin (2012-2017)

Figure NorthStar Lead-Acid Batteries Market Share (2012-2017)

Table Atlasbx Basic Information, Manufacturing Base, Sales Area and Its Competitors Table Atlasbx Lead-Acid Batteries Sales, Revenue, Price and Gross Margin (2012-2017)

Figure Atlasbx Lead-Acid Batteries Market Share (2012-2017)

Table ACDelco Basic Information, Manufacturing Base, Sales Area and Its Competitors Table ACDelco Lead-Acid Batteries Sales, Revenue, Price and Gross Margin (2012-2017)

Figure ACDelco Lead-Acid Batteries Market Share (2012-2017)

Table Trojan Basic Information, Manufacturing Base, Sales Area and Its Competitors Table Trojan Lead-Acid Batteries Sales, Revenue, Price and Gross Margin (2012-2017) Figure Trojan Lead-Acid Batteries Market Share (2012-2017)

Table Amara Raja Basic Information, Manufacturing Base, Sales Area and Its Competitors

Table Amara Raja Lead-Acid Batteries Sales, Revenue, Price and Gross Margin (2012-2017)

Figure Amara Raja Lead-Acid Batteries Market Share (2012-2017)

Table C&D Basic Information, Manufacturing Base, Sales Area and Its Competitors Table C&D Lead-Acid Batteries Sales, Revenue, Price and Gross Margin (2012-2017) Figure C&D Lead-Acid Batteries Market Share (2012-2017)

Table Midac Power Basic Information, Manufacturing Base, Sales Area and Its Competitors

Table Midac Power Lead-Acid Batteries Sales, Revenue, Price and Gross Margin (2012-2017)

Figure Midac Power Lead-Acid Batteries Market Share (2012-2017)

Table Mutlu Basic Information, Manufacturing Base, Sales Area and Its Competitors Table Mutlu Lead-Acid Batteries Sales, Revenue, Price and Gross Margin (2012-2017)



Figure Mutlu Lead-Acid Batteries Market Share (2012-2017)

Table Chaowei Power Basic Information, Manufacturing Base, Sales Area and Its Competitors

Table Chaowei Power Lead-Acid Batteries Sales, Revenue, Price and Gross Margin (2012-2017)

Figure Chaowei Power Lead-Acid Batteries Market Share (2012-2017)

Table Tianneng Power Basic Information, Manufacturing Base, Sales Area and Its Competitors

Table Tianneng Power Lead-Acid Batteries Sales, Revenue, Price and Gross Margin (2012-2017)

Figure Tianneng Power Lead-Acid Batteries Market Share (2012-2017)

Table Camel Basic Information, Manufacturing Base, Sales Area and Its Competitors Table Camel Lead-Acid Batteries Sales, Revenue, Price and Gross Margin (2012-2017) Figure Camel Lead-Acid Batteries Market Share (2012-2017)

Table North America Lead-Acid Batteries Sales by Countries (2012-2017)

Table North America Lead-Acid Batteries Sales and Market Share by Countries (2012-2017)

Figure North America Lead-Acid Batteries Sales Market Share by Countries (2012)

Figure North America Lead-Acid Batteries Sales Market Share by Countries (2016)

Table North America Lead-Acid Batteries Revenue by Countries (2012-2017)

Table North America Lead-Acid Batteries Revenue and Market Share by Countries (2012-2017)

Figure 2012 North America Lead-Acid Batteries Revenue Market Share by Countries

Figure 2016 North America Lead-Acid Batteries Revenue Market Share by Countries

Table North America Lead-Acid Batteries Price by Countries (2012-2017)

Table North America Market Lead-Acid Batteries Sales, Revenue, Price and Gross Margin (2012-2017)

Table North America Lead-Acid Batteries Import & Export (2012-2017)

Figure United States Lead-Acid Batteries Sales and Growth Rate (2012-2017)

Figure United States Lead-Acid Batteries Revenue and Growth Rate (2012-2017)

Table United States Lead-Acid Batteries Sales by Type (2012-2017)

Table United States Lead-Acid Batteries Sales and Market Share by Type (2012-2017)

Figure United States Lead-Acid Batteries Sales Market Share by Type (2012-2017)

Figure 2016 United States Lead-Acid Batteries Sales Market Share by Type

Table United States Lead-Acid Batteries Revenue by Type (2012-2017)

Table United States Lead-Acid Batteries Revenue and Market Share by Type (2012-2017)

Figure United States Lead-Acid Batteries Revenue Market Share by Type (2012-2017)

Figure 2016 United States Lead-Acid Batteries Revenue Market Share by Type



Table United States Lead-Acid Batteries Price by Type (2012-2017)

Table United States Lead-Acid Batteries Sales by Application (2012-2017)

Table United States Lead-Acid Batteries Sales and Market Share by Application (2012-2017)

Figure United States Lead-Acid Batteries Sales Market Share by Application (2012-2017)

Figure 2016 United States Lead-Acid Batteries Sales Market Share by Application

Figure Canada Lead-Acid Batteries Sales and Growth Rate (2012-2017)

Figure Canada Lead-Acid Batteries Revenue and Growth Rate (2012-2017)

Table Canada Lead-Acid Batteries Sales by Type (2012-2017)

Table Canada Lead-Acid Batteries Sales and Market Share by Type (2012-2017)

Figure Canada Lead-Acid Batteries Sales Market Share by Type (2012-2017)

Figure 2016 Canada Lead-Acid Batteries Sales Market Share by Type

Table Canada Lead-Acid Batteries Revenue by Type (2012-2017)

Table Canada Lead-Acid Batteries Revenue and Market Share by Type (2012-2017)

Figure Canada Lead-Acid Batteries Revenue Market Share by Type (2012-2017)

Figure 2016 Canada Lead-Acid Batteries Revenue Market Share by Type

Table Canada Lead-Acid Batteries Price by Type (2012-2017)

Table Canada Lead-Acid Batteries Sales by Application (2012-2017)

Table Canada Lead-Acid Batteries Sales and Market Share by Application (2012-2017)

Figure Canada Lead-Acid Batteries Sales Market Share by Application (2012-2017)

Figure 2016 Canada Lead-Acid Batteries Sales Market Share by Application

Table Latin America Lead-Acid Batteries Sales by Countries (2012-2017)

Table Latin America Lead-Acid Batteries Sales and Market Share by Countries (2012-2017)

Figure Latin America Lead-Acid Batteries Sales Market Share by Countries (2012)

Figure Latin America Lead-Acid Batteries Sales Market Share by Countries (2016)

Table Latin America Lead-Acid Batteries Revenue by Countries (2012-2017)

Table Latin America Lead-Acid Batteries Revenue and Market Share by Countries (2012-2017)

Figure 2012 Latin America Lead-Acid Batteries Revenue Market Share by Countries

Figure 2016 Latin America Lead-Acid Batteries Revenue Market Share by Countries

Table Latin America Lead-Acid Batteries Price by Countries (2012-2017)

Table Latin America Market Lead-Acid Batteries Sales, Revenue, Price and Gross Margin (2012-2017)

Table Latin America Lead-Acid Batteries Import & Export (2012-2017)

Figure Mexico Lead-Acid Batteries Sales and Growth Rate (2012-2017)

Figure Mexico Lead-Acid Batteries Revenue and Growth Rate (2012-2017)

Table Mexico Lead-Acid Batteries Sales by Type (2012-2017)



Table Mexico Lead-Acid Batteries Sales and Market Share by Type (2012-2017)

Figure Mexico Lead-Acid Batteries Sales Market Share by Type (2012-2017)

Figure 2016 Mexico Lead-Acid Batteries Sales Market Share by Type

Table Mexico Lead-Acid Batteries Revenue by Type (2012-2017)

Table Mexico Lead-Acid Batteries Revenue and Market Share by Type (2012-2017)

Figure Mexico Lead-Acid Batteries Revenue Market Share by Type (2012-2017)

Figure 2016 Mexico Lead-Acid Batteries Revenue Market Share by Type

Table Mexico Lead-Acid Batteries Price by Type (2012-2017)

Table Mexico Lead-Acid Batteries Sales by Application (2012-2017)

Table Mexico Lead-Acid Batteries Sales and Market Share by Application (2012-2017)

Figure Mexico Lead-Acid Batteries Sales Market Share by Application (2012-2017)

Figure 2016 Mexico Lead-Acid Batteries Sales Market Share by Application

Figure Brazil Lead-Acid Batteries Sales and Growth Rate (2012-2017)

Figure Brazil Lead-Acid Batteries Revenue and Growth Rate (2012-2017)

Table Brazil Lead-Acid Batteries Sales by Type (2012-2017)

Table Brazil Lead-Acid Batteries Sales and Market Share by Type (2012-2017)

Figure Brazil Lead-Acid Batteries Sales Market Share by Type (2012-2017)

Figure 2016 Brazil Lead-Acid Batteries Sales Market Share by Type

Table Brazil Lead-Acid Batteries Revenue by Type (2012-2017)

Table Brazil Lead-Acid Batteries Revenue and Market Share by Type (2012-2017)

Figure Brazil Lead-Acid Batteries Revenue Market Share by Type (2012-2017)

Figure 2016 Brazil Lead-Acid Batteries Revenue Market Share by Type

Table Brazil Lead-Acid Batteries Price by Type (2012-2017)

Table Brazil Lead-Acid Batteries Sales by Application (2012-2017)

Table Brazil Lead-Acid Batteries Sales and Market Share by Application (2012-2017)

Figure Brazil Lead-Acid Batteries Sales Market Share by Application (2012-2017)

Figure 2016 Brazil Lead-Acid Batteries Sales Market Share by Application

Table Europe Lead-Acid Batteries Sales by Countries (2012-2017)

Table Europe Lead-Acid Batteries Sales and Market Share by Countries (2012-2017)

Figure Europe Lead-Acid Batteries Sales Market Share by Countries (2012)

Figure Europe Lead-Acid Batteries Sales Market Share by Countries (2016)

Table Europe Lead-Acid Batteries Revenue by Countries (2012-2017)

Table Europe Lead-Acid Batteries Revenue and Market Share by Countries (2012-2017)

Figure 2012 Europe Lead-Acid Batteries Revenue Market Share by Countries

Figure 2016 Europe Lead-Acid Batteries Revenue Market Share by Countries

Table Europe Lead-Acid Batteries Price by Countries (2012-2017)

Table Europe Market Lead-Acid Batteries Sales, Revenue, Price and Gross Margin (2012-2017)



Table Europe Lead-Acid Batteries Import & Export (2012-2017)

Figure Germany Lead-Acid Batteries Sales and Growth Rate (2012-2017)

Figure Germany Lead-Acid Batteries Revenue and Growth Rate (2012-2017)

Table Germany Lead-Acid Batteries Sales by Type (2012-2017)

Table Germany Lead-Acid Batteries Sales and Market Share by Type (2012-2017)

Figure Germany Lead-Acid Batteries Sales Market Share by Type (2012-2017)

Figure 2016 Germany Lead-Acid Batteries Sales Market Share by Type

Table Germany Lead-Acid Batteries Revenue by Type (2012-2017)

Table Germany Lead-Acid Batteries Revenue and Market Share by Type (2012-2017)

Figure Germany Lead-Acid Batteries Revenue Market Share by Type (2012-2017)

Figure 2016 Germany Lead-Acid Batteries Revenue Market Share by Type

Table Germany Lead-Acid Batteries Price by Type (2012-2017)

Table Germany Lead-Acid Batteries Sales by Application (2012-2017)

Table Germany Lead-Acid Batteries Sales and Market Share by Application (2012-2017)

Figure Germany Lead-Acid Batteries Sales Market Share by Application (2012-2017)

Figure 2016 Germany Lead-Acid Batteries Sales Market Share by Application

Figure France Lead-Acid Batteries Sales and Growth Rate (2012-2017)

Figure France Lead-Acid Batteries Revenue and Growth Rate (2012-2017)

Table France Lead-Acid Batteries Sales by Type (2012-2017)

Table France Lead-Acid Batteries Sales and Market Share by Type (2012-2017)

Figure France Lead-Acid Batteries Sales Market Share by Type (2012-2017)

Figure 2016 France Lead-Acid Batteries Sales Market Share by Type

Table France Lead-Acid Batteries Revenue by Type (2012-2017)

Table France Lead-Acid Batteries Revenue and Market Share by Type (2012-2017)

Figure France Lead-Acid Batteries Revenue Market Share by Type (2012-2017)

Figure 2016 France Lead-Acid Batteries Revenue Market Share by Type

Table France Lead-Acid Batteries Price by Type (2012-2017)

Table France Lead-Acid Batteries Sales by Application (2012-2017)

Table France Lead-Acid Batteries Sales and Market Share by Application (2012-2017)

Figure France Lead-Acid Batteries Sales Market Share by Application (2012-2017)

Figure 2016 France Lead-Acid Batteries Sales Market Share by Application

Figure UK Lead-Acid Batteries Sales and Growth Rate (2012-2017)

Figure UK Lead-Acid Batteries Revenue and Growth Rate (2012-2017)

Table UK Lead-Acid Batteries Sales by Type (2012-2017)

Table UK Lead-Acid Batteries Sales and Market Share by Type (2012-2017)

Figure UK Lead-Acid Batteries Sales Market Share by Type (2012-2017)

Figure 2016 UK Lead-Acid Batteries Sales Market Share by Type

Table UK Lead-Acid Batteries Revenue by Type (2012-2017)



Table UK Lead-Acid Batteries Revenue and Market Share by Type (2012-2017)

Figure UK Lead-Acid Batteries Revenue Market Share by Type (2012-2017)

Figure 2016 UK Lead-Acid Batteries Revenue Market Share by Type

Table UK Lead-Acid Batteries Price by Type (2012-2017)

Table UK Lead-Acid Batteries Sales by Application (2012-2017)

Table UK Lead-Acid Batteries Sales and Market Share by Application (2012-2017)

Figure UK Lead-Acid Batteries Sales Market Share by Application (2012-2017)

Figure 2016 UK Lead-Acid Batteries Sales Market Share by Application

Figure Italy Lead-Acid Batteries Sales and Growth Rate (2012-2017)

Figure Italy Lead-Acid Batteries Revenue and Growth Rate (2012-2017)

Table Italy Lead-Acid Batteries Sales by Type (2012-2017)

Table Italy Lead-Acid Batteries Sales and Market Share by Type (2012-2017)

Figure Italy Lead-Acid Batteries Sales Market Share by Type (2012-2017)

Figure 2016 Italy Lead-Acid Batteries Sales Market Share by Type

Table Italy Lead-Acid Batteries Revenue by Type (2012-2017)

Table Italy Lead-Acid Batteries Revenue and Market Share by Type (2012-2017)

Figure Italy Lead-Acid Batteries Revenue Market Share by Type (2012-2017)

Figure 2016 Italy Lead-Acid Batteries Revenue Market Share by Type

Table Italy Lead-Acid Batteries Price by Type (2012-2017)

Table Italy Lead-Acid Batteries Sales by Application (2012-2017)

Table Italy Lead-Acid Batteries Sales and Market Share by Application (2012-2017)

Figure Italy Lead-Acid Batteries Sales Market Share by Application (2012-2017)

Figure 2016 Italy Lead-Acid Batteries Sales Market Share by Application

Figure Russia Lead-Acid Batteries Revenue and Growth Rate (2012-2017)

Table Russia Lead-Acid Batteries Sales by Type (2012-2017)

Table Russia Lead-Acid Batteries Sales and Market Share by Type (2012-2017)

Figure Russia Lead-Acid Batteries Sales Market Share by Type (2012-2017)

Figure Russia Lead-Acid Batteries Sales Market Share by Type (2012-2017)

Figure 2016 Russia Lead-Acid Batteries Sales Market Share by Type

Table Russia Lead-Acid Batteries Revenue by Type (2012-2017)

Table Russia Lead-Acid Batteries Revenue and Market Share by Type (2012-2017)

Figure Russia Lead-Acid Batteries Revenue Market Share by Type (2012-2017)

Figure 2016 Russia Lead-Acid Batteries Revenue Market Share by Type

Table Russia Lead-Acid Batteries Price by Type (2012-2017)

Table Russia Lead-Acid Batteries Sales by Application (2012-2017)

Table Russia Lead-Acid Batteries Sales and Market Share by Application (2012-2017)

Figure Russia Lead-Acid Batteries Sales Market Share by Application (2012-2017)

Figure 2016 Russia Lead-Acid Batteries Sales Market Share by Application

Table Asia-Pacific Lead-Acid Batteries Sales by Countries (2012-2017)



Table Asia-Pacific Lead-Acid Batteries Sales and Market Share by Countries (2012-2017)

Figure Asia-Pacific Lead-Acid Batteries Sales Market Share by Countries (2012)

Figure Asia-Pacific Lead-Acid Batteries Sales Market Share by Countries (2016)

Table Asia-Pacific Lead-Acid Batteries Revenue by Countries (2012-2017)

Table Asia-Pacific Lead-Acid Batteries Revenue and Market Share by Countries (2012-2017)

Figure 2012 Asia-Pacific Lead-Acid Batteries Revenue Market Share by Countries

Figure 2016 Asia-Pacific Lead-Acid Batteries Revenue Market Share by Countries

Table Asia-Pacific Lead-Acid Batteries Price by Countries (2012-2017)

Table Asia-Pacific Market Lead-Acid Batteries Sales, Revenue, Price and Gross Margin (2012-2017)

Table Asia-Pacific Lead-Acid Batteries Import & Export (2012-2017)

Figure China Lead-Acid Batteries Sales and Growth Rate (2012-2017)

Figure China Lead-Acid Batteries Revenue and Growth Rate (2012-2017)

Table China Lead-Acid Batteries Sales by Type (2012-2017)

Table China Lead-Acid Batteries Sales and Market Share by Type (2012-2017)

Figure China Lead-Acid Batteries Sales Market Share by Type (2012-2017)

Figure 2016 China Lead-Acid Batteries Sales Market Share by Type

Table China Lead-Acid Batteries Revenue by Type (2012-2017)

Table China Lead-Acid Batteries Revenue and Market Share by Type (2012-2017)

Figure China Lead-Acid Batteries Revenue Market Share by Type (2012-2017)

Figure 2016 China Lead-Acid Batteries Revenue Market Share by Type

Table China Lead-Acid Batteries Price by Type (2012-2017)

Table China Lead-Acid Batteries Sales by Application (2012-2017)

Table China Lead-Acid Batteries Sales and Market Share by Application (2012-2017)

Figure China Lead-Acid Batteries Sales Market Share by Application (2012-2017)

Figure 2016 China Lead-Acid Batteries Sales Market Share by Application

Figure Japan Lead-Acid Batteries Sales and Growth Rate (2012-2017)

Figure Japan Lead-Acid Batteries Revenue and Growth Rate (2012-2017)

Table Japan Lead-Acid Batteries Sales by Type (2012-2017)

Table Japan Lead-Acid Batteries Sales and Market Share by Type (2012-2017)

Figure Japan Lead-Acid Batteries Sales Market Share by Type (2012-2017)

Figure 2016 Japan Lead-Acid Batteries Sales Market Share by Type

Table Japan Lead-Acid Batteries Revenue by Type (2012-2017)

Table Japan Lead-Acid Batteries Revenue and Market Share by Type (2012-2017)

Figure Japan Lead-Acid Batteries Revenue Market Share by Type (2012-2017)

Figure 2016 Japan Lead-Acid Batteries Revenue Market Share by Type

Table Japan Lead-Acid Batteries Price by Type (2012-2017)



Table Japan Lead-Acid Batteries Sales by Application (2012-2017)

Table Japan Lead-Acid Batteries Sales and Market Share by Application (2012-2017)

Figure Japan Lead-Acid Batteries Sales Market Share by Application (2012-2017)

Figure 2016 Japan Lead-Acid Batteries Sales Market Share by Application

Figure Korea Lead-Acid Batteries Sales and Growth Rate (2012-2017)

Figure Korea Lead-Acid Batteries Revenue and Growth Rate (2012-2017)

Table Korea Lead-Acid Batteries Sales by Type (2012-2017)

Table Korea Lead-Acid Batteries Sales and Market Share by Type (2012-2017)

Figure Korea Lead-Acid Batteries Sales Market Share by Type (2012-2017)

Figure 2016 Korea Lead-Acid Batteries Sales Market Share by Type

Table Korea Lead-Acid Batteries Revenue by Type (2012-2017)

Table Korea Lead-Acid Batteries Revenue and Market Share by Type (2012-2017)

Figure Korea Lead-Acid Batteries Revenue Market Share by Type (2012-2017)

Figure 2016 Korea Lead-Acid Batteries Revenue Market Share by Type

Table Korea Lead-Acid Batteries Price by Type (2012-2017)

Table Korea Lead-Acid Batteries Sales by Application (2012-2017)

Table Korea Lead-Acid Batteries Sales and Market Share by Application (2012-2017)

Figure Korea Lead-Acid Batteries Sales Market Share by Application (2012-2017)

Figure 2016 Korea Lead-Acid Batteries Sales Market Share by Application

Figure India Lead-Acid Batteries Sales and Growth Rate (2012-2017)

Figure India Lead-Acid Batteries Revenue and Growth Rate (2012-2017)

Table India Lead-Acid Batteries Sales by Type (2012-2017)

Table India Lead-Acid Batteries Sales and Market Share by Type (2012-2017)

Figure India Lead-Acid Batteries Sales Market Share by Type (2012-2017)

Figure 2016 India Lead-Acid Batteries Sales Market Share by Type

Table India Lead-Acid Batteries Revenue by Type (2012-2017)

Table India Lead-Acid Batteries Revenue and Market Share by Type (2012-2017)

Figure India Lead-Acid Batteries Revenue Market Share by Type (2012-2017)

Figure 2016 India Lead-Acid Batteries Revenue Market Share by Type

Table India Lead-Acid Batteries Price by Type (2012-2017)

Table India Lead-Acid Batteries Sales by Application (2012-2017)

Table India Lead-Acid Batteries Sales and Market Share by Application (2012-2017)

Figure India Lead-Acid Batteries Sales Market Share by Application (2012-2017)

Figure 2016 India Lead-Acid Batteries Sales Market Share by Application

Figure Southeast Asia Lead-Acid Batteries Sales and Growth Rate (2012-2017)

Figure Southeast Asia Lead-Acid Batteries Revenue and Growth Rate (2012-2017)

Table Southeast Asia Lead-Acid Batteries Sales by Type (2012-2017)

Table Southeast Asia Lead-Acid Batteries Sales and Market Share by Type (2012-2017)



Figure Southeast Asia Lead-Acid Batteries Sales Market Share by Type (2012-2017) Figure 2016 Southeast Asia Lead-Acid Batteries Sales Market Share by Type Table Southeast Asia Lead-Acid Batteries Revenue by Type (2012-2017) Table Southeast Asia Lead-Acid Batteries Revenue and Market Share by Type (2012-2017)

Figure Southeast Asia Lead-Acid Batteries Revenue Market Share by Type (2012-2017)
Figure 2016 Southeast Asia Lead-Acid Batteries Revenue Market Share by Type
Table Southeast Asia Lead-Acid Batteries Price by Type (2012-2017)
Table Southeast Asia Lead-Acid Batteries Sales by Application (2012-2017)
Table Southeast Asia Lead-Acid Batteries Sales and Market Share by Application (2012-2017)

Figure Southeast Asia Lead-Acid Batteries Sales Market Share by Application (2012-2017)

Figure 2016 Southeast Asia Lead-Acid Batteries Sales Market Share by Application Table Middle East and Africa Lead-Acid Batteries Sales by Countries (2012-2017) Table Middle East and Africa Lead-Acid Batteries Sales and Market Share by Countries (2012-2017)

Figure Middle East and Africa Lead-Acid Batteries Sales Market Share by Countries (2012)

Figure Middle East and Africa Lead-Acid Batteries Sales Market Share by Countries (2016)

Table Middle East and Africa Lead-Acid Batteries Revenue by Countries (2012-2017) Table Middle East and Africa Lead-Acid Batteries Revenue and Market Share by Countries (2012-2017)

Figure 2012 Middle East and Africa Lead-Acid Batteries Revenue Market Share by Countries

Figure 2016 Middle East and Africa Lead-Acid Batteries Revenue Market Share by Countries

Table Middle East and Africa Lead-Acid Batteries Price by Countries (2012-2017)
Table Middle East and Africa Market Lead-Acid Batteries Sales, Revenue, Price and
Gross Margin (2012-2017)

Figure Middle East Lead-Acid Batteries Sales and Growth Rate (2012-2017)

Figure Middle East Lead-Acid Batteries Revenue and Growth Rate (2012-2017)

Table Middle East Lead-Acid Batteries Sales by Type (2012-2017)

Table Middle East Lead-Acid Batteries Sales and Market Share by Type (2012-2017)

Figure Middle East Lead-Acid Batteries Sales Market Share by Type (2012-2017)

Figure 2016 Middle East Lead-Acid Batteries Sales Market Share by Type

Table Middle East Lead-Acid Batteries Revenue by Type (2012-2017)

Table Middle East Lead-Acid Batteries Revenue and Market Share by Type



(2012-2017)

Figure Middle East Lead-Acid Batteries Revenue Market Share by Type (2012-2017)

Figure 2016 Middle East Lead-Acid Batteries Revenue Market Share by Type

Table Middle East Lead-Acid Batteries Price by Type (2012-2017)

Table Middle East Lead-Acid Batteries Sales by Application (2012-2017)

Table Middle East Lead-Acid Batteries Sales and Market Share by Application (2012-2017)

Figure Middle East Lead-Acid Batteries Sales Market Share by Application (2012-2017)

Figure 2016 Middle East Lead-Acid Batteries Sales Market Share by Application

Figure Africa Lead-Acid Batteries Sales and Growth Rate (2012-2017)

Figure Africa Lead-Acid Batteries Revenue and Growth Rate (2012-2017)

Table Africa Lead-Acid Batteries Sales by Type (2012-2017)

Table Africa Lead-Acid Batteries Sales and Market Share by Type (2012-2017)

Figure Africa Lead-Acid Batteries Sales Market Share by Type (2012-2017)

Figure 2016 Africa Lead-Acid Batteries Sales Market Share by Type

Table Africa Lead-Acid Batteries Revenue by Type (2012-2017)

Table Africa Lead-Acid Batteries Revenue and Market Share by Type (2012-2017)

Figure Africa Lead-Acid Batteries Revenue Market Share by Type (2012-2017)

Figure 2016 Africa Lead-Acid Batteries Revenue Market Share by Type

Table Africa Lead-Acid Batteries Price by Type (2012-2017)

Table Africa Lead-Acid Batteries Sales by Application (2012-2017)

Table Africa Lead-Acid Batteries Sales and Market Share by Application (2012-2017)

Figure Africa Lead-Acid Batteries Sales Market Share by Application (2012-2017)

Figure 2016 Africa Lead-Acid Batteries Sales Market Share by Application

Table Sales Base and Market Concentration Rate of Raw Material

Figure Price Trend of Key Raw Materials

Table Key Suppliers of Raw Materials

Figure Manufacturing Cost Structure of Lead-Acid Batteries

Figure Manufacturing Process Analysis of Lead-Acid Batteries

Figure Lead-Acid Batteries Industrial Chain Analysis

Table Raw Materials Sources of Lead-Acid Batteries Major Manufacturers in 2015

Table Major Buyers of Lead-Acid Batteries

Table Distributors/Traders List

Figure Global Lead-Acid Batteries Sales and Growth Rate Forecast (2017-2022)

Figure Global Lead-Acid Batteries Revenue and Growth Rate Forecast (2017-2022)

Table Global Lead-Acid Batteries Sales Forecast by Countries (2017-2022)

Table Global Lead-Acid Batteries Sales Market Share Forecast by Countries (2017-2022)

Table Global Lead-Acid Batteries Sales Forecast by Type (2017-2022)



Table Global Lead-Acid Batteries Sales Forecast by Application (2017-2022)



I would like to order

Product name: 2017-2022 Global Top Countries Lead-Acid Batteries Market Report

Product link: https://marketpublishers.com/r/243054D1F64EN.html

Price: US\$ 4,960.00 (Single User License / Electronic Delivery)

If you want to order Corporate License or Hard Copy, please, contact our Customer

Service:

info@marketpublishers.com

Payment

First name:

To pay by Credit Card (Visa, MasterCard, American Express, PayPal), please, click button on product page https://marketpublishers.com/r/243054D1F64EN.html

To pay by Wire Transfer, please, fill in your contact details in the form below:

Last name:	
Email:	
Company:	
Address:	
City:	
Zip code:	
Country:	
Tel:	
Fax:	
Your message:	
	**All fields are required
	Custumer signature

Please, note that by ordering from marketpublishers.com you are agreeing to our Terms & Conditions at https://marketpublishers.com/docs/terms.html

To place an order via fax simply print this form, fill in the information below and fax the completed form to +44 20 7900 3970