

2017-2022 Global Top Countries Electrical Insulating Varnish Market Report

https://marketpublishers.com/r/204594E2471EN.html

Date: April 2017

Pages: 122

Price: US\$ 4,960.00 (Single User License)

ID: 204594E2471EN

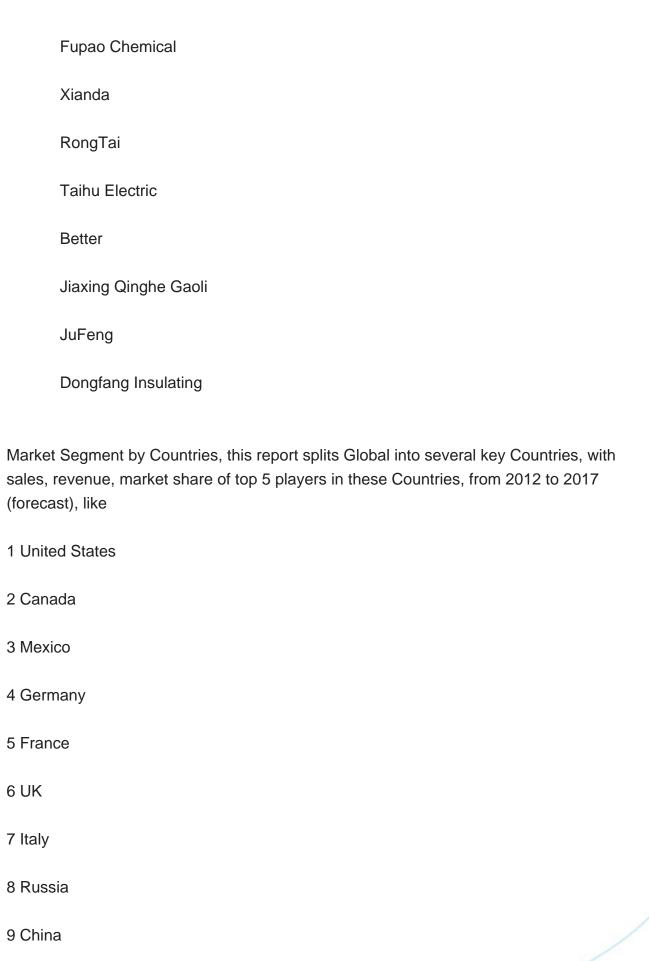
Abstracts

The report requires updating with new data and is sent in 48 hours after order is placed.

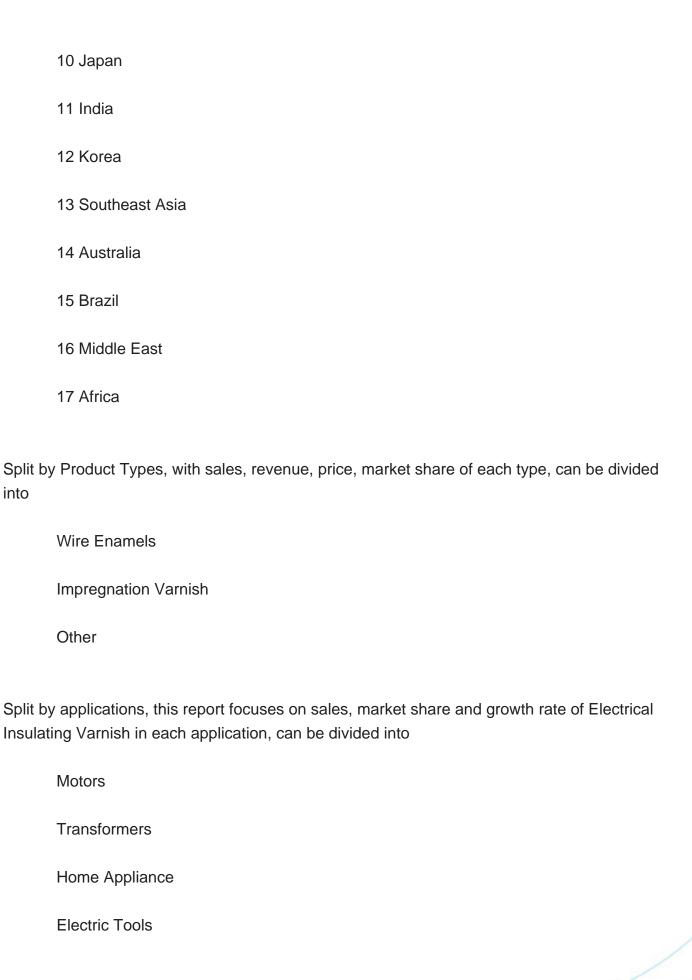
This report studies Electrical Insulating Varnish in Global market, especially in United States, Canada, Mexico, Germany, France, UK, Italy, Russia, China, Japan, India, Korea, Southeast Asia, Australia, Brazil, Middle East and Africa, focuses on the top Manufacturers in each country, covering

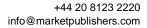
Elantas
Hitachi Chemical
Von Roll
Kyocera
Axalta
AEV
Nitto
Momentive
Spanjaard
Schramm Holding













Automobile

Other



Contents

1 ELECTRICAL INSULATING VARNISH MARKET OVERVIEW

- 1.1 Product Overview and Scope of Electrical Insulating Varnish
- 1.2 Electrical Insulating Varnish Segment by Types
 - 1.2.1 Global Sales Market Share of Electrical Insulating Varnish by Types in 2015
 - 1.2.2 Wire Enamels
 - 1.2.3 Impregnation Varnish
 - 1.2.4 Other
- 1.3 Electrical Insulating Varnish Segment by Applications
- 1.3.1 Electrical Insulating Varnish Consumption Market Share by Applications in 2015
- 1.3.2 Motors
- 1.3.3 Transformers
- 1.3.4 Home Appliance
- 1.3.5 Electric Tools
- 1.3.6 Automobile
- 1.3.7 Other
- 1.4 Electrical Insulating Varnish Market by Countries
 - 1.4.1 United States Status and Prospect (2012-2022)
 - 1.4.2 Canada Status and Prospect (2012-2022)
 - 1.4.3 Germany Status and Prospect (2012-2022)
 - 1.4.4 France Status and Prospect (2012-2022)
 - 1.4.5 UK Status and Prospect (2012-2022)
 - 1.4.6 Italy Status and Prospect (2012-2022)
 - 1.4.7 Russia Status and Prospect (2012-2022)
 - 1.4.8 China Status and Prospect (2012-2022)
 - 1.4.9 Japan Status and Prospect (2012-2022)
 - 1.4.10 India Status and Prospect (2012-2022)
 - 1.4.11 Korea Status and Prospect (2012-2022)
 - 1.4.12 Southeast Asia Status and Prospect (2012-2022)
 - 1.4.13 Australia Status and Prospect (2012-2022)
 - 1.4.14 Brazil Status and Prospect (2012-2022)
 - 1.4.15 Mexico Status and Prospect (2012-2022)
 - 1.4.16 Middle East Status and Prospect (2012-2022)
 - 1.4.17 Africa Status and Prospect (2012-2022)
- 1.5 Global Electrical Insulating Varnish Overview and Market Size (Value) (2012-2022)
 - 1.5.1 Global Market Electrical Insulating Varnish Overview
- 1.5.2 Global Market Electrical Insulating Varnish Revenue (Million USD) and Growth



Rate (2012-2022)

2 GLOBAL ELECTRICAL INSULATING VARNISH SALES, REVENUE (VALUE) AND MARKET SHARE BY MANUFACTURERS

- 2.1 Global Electrical Insulating Varnish Sales and Market Share in 2015 and 2016 by Manufacturers
- 2.2 Global Electrical Insulating Varnish Revenue and Market Share by Manufacturers in 2015 and 2016
- 2.3 Global Electrical Insulating Varnish Average Price by Manufacturers in 2015 and 2016
- 2.4 Global Electrical Insulating Varnish Manufacturing Base Distribution, Sales Area, Product Types by Manufacturers
- 2.5 Electrical Insulating Varnish Market Competitive Situation and Trends
 - 2.5.1 Electrical Insulating Varnish Market Concentration Rate
- 2.5.2 Electrical Insulating Varnish Market Share of Top 3 and Top 5 Manufacturers
- 2.5.3 Mergers & Acquisitions, Expansion

3 GLOBAL ELECTRICAL INSULATING VARNISH SALES, REVENUE (VALUE) BY COUNTRIES, TYPE AND APPLICATION (2012-2017)

- 3.1 Global Electrical Insulating Varnish Sales, Revenue and Market Share by Countries (2012-2017)
- 3.1.1 Global Electrical Insulating Varnish Sales and Market Share by Countries (2012-2017)
- 3.1.2 Global Electrical Insulating Varnish Revenue and Market Share by Countries (2012-2017)
 - 3.1.3 Global Electrical Insulating Varnish Price by Countries (2012-2017)
- 3.2 Global Electrical Insulating Varnish Sales, Revenue, Market Share and Price by Type (2012-2017)
- 3.2.1 Global Electrical Insulating Varnish Sales and Market Share by Type (2012-2017)
- 3.2.2 Global Electrical Insulating Varnish Revenue and Market Share by Type (2012-2017)
 - 3.2.3 Global Electrical Insulating Varnish Price by Type (2012-2017)
- 3.3 Global Electrical Insulating Varnish Sales and Market Share by Application (2012-2017)
- 3.4 Global Market Electrical Insulating Varnish Sales, Revenue, Price and Gross Margin (2012-2017)



4 GLOBAL ELECTRICAL INSULATING VARNISH MANUFACTURERS PROFILES/ANALYSIS

- 4.1 Elantas
- 4.1.1 Company Basic Information, Manufacturing Base, Sales Area and Its Competitors
- 4.1.2 Electrical Insulating Varnish Product Types, Application and Specification
 - 4.1.2.1 Type
 - 4.1.2.2 Type
- 4.1.3 Elantas Electrical Insulating Varnish Sales, Revenue, Price and Gross Margin (2012-2017)
- 4.1.4 Main Business/Business Overview
- 4.2 Hitachi Chemical
- 4.2.1 Company Basic Information, Manufacturing Base, Sales Area and Its Competitors
 - 4.2.2 Electrical Insulating Varnish Product Types, Application and Specification
 - 4.2.2.1 Type
 - 4.2.2.2 Type
- 4.2.3 Hitachi Chemical Electrical Insulating Varnish Sales, Revenue, Price and Gross Margin (2012-2017)
 - 4.2.4 Main Business/Business Overview
- 4.3 Von Roll
- 4.3.1 Company Basic Information, Manufacturing Base, Sales Area and Its Competitors
 - 4.3.2 Electrical Insulating Varnish Product Types, Application and Specification
 - 4.3.2.1 Type
 - 4.3.2.2 Type
- 4.3.3 Von Roll Electrical Insulating Varnish Sales, Revenue, Price and Gross Margin (2012-2017)
 - 4.3.4 Main Business/Business Overview
- 4.4 Kyocera
- 4.4.1 Company Basic Information, Manufacturing Base, Sales Area and Its Competitors
 - 4.4.2 Electrical Insulating Varnish Product Types, Application and Specification
 - 4.4.2.1 Type
 - 4.4.2.2 Type
- 4.4.3 Kyocera Electrical Insulating Varnish Sales, Revenue, Price and Gross Margin (2012-2017)



- 4.4.4 Main Business/Business Overview
- 4.5 Axalta
- 4.5.1 Company Basic Information, Manufacturing Base, Sales Area and Its Competitors
 - 4.5.2 Electrical Insulating Varnish Product Types, Application and Specification
 - 4.5.2.1 Type
 - 4.5.2.2 Type
- 4.5.3 Axalta Electrical Insulating Varnish Sales, Revenue, Price and Gross Margin (2012-2017)
- 4.5.4 Main Business/Business Overview
- 4.6 AEV
- 4.6.1 Company Basic Information, Manufacturing Base, Sales Area and Its Competitors
 - 4.6.2 Electrical Insulating Varnish Product Types, Application and Specification
 - 4.6.2.1 Type
 - 4.6.2.2 Type
- 4.6.3 AEV Electrical Insulating Varnish Sales, Revenue, Price and Gross Margin (2012-2017)
 - 4.6.4 Main Business/Business Overview
- 4.7 Nitto
- 4.7.1 Company Basic Information, Manufacturing Base, Sales Area and Its Competitors
 - 4.7.2 Electrical Insulating Varnish Product Types, Application and Specification
 - 4.7.2.1 Type
 - 4.7.2.2 Type
- 4.7.3 Nitto Electrical Insulating Varnish Sales, Revenue, Price and Gross Margin (2012-2017)
 - 4.7.4 Main Business/Business Overview
- 4.8 Momentive
- 4.8.1 Company Basic Information, Manufacturing Base, Sales Area and Its Competitors
 - 4.8.2 Electrical Insulating Varnish Product Types, Application and Specification
 - 4.8.2.1 Type
 - 4.8.2.2 Type
- 4.8.3 Momentive Electrical Insulating Varnish Sales, Revenue, Price and Gross Margin (2012-2017)
 - 4.8.4 Main Business/Business Overview
- 4.9 Spanjaard
 - 4.9.1 Company Basic Information, Manufacturing Base, Sales Area and Its



Competitors

- 4.9.2 Electrical Insulating Varnish Product Types, Application and Specification
 - 4.9.2.1 Type
 - 4.9.2.2 Type
- 4.9.3 Spanjaard Electrical Insulating Varnish Sales, Revenue, Price and Gross Margin (2012-2017)
 - 4.9.4 Main Business/Business Overview
- 4.10 Schramm Holding
- 4.10.1 Company Basic Information, Manufacturing Base, Sales Area and Its Competitors
 - 4.10.2 Electrical Insulating Varnish Product Types, Application and Specification
 - 4.10.2.1 Type
 - 4.10.2.2 Type
- 4.10.3 Schramm Holding Electrical Insulating Varnish Sales, Revenue, Price and Gross Margin (2012-2017)
 - 4.10.4 Main Business/Business Overview
- 4.11 Fupao Chemical
- 4.11.1 Company Basic Information, Manufacturing Base, Sales Area and Its Competitors
 - 4.11.2 Electrical Insulating Varnish Product Types, Application and Specification
 - 4.11.2.1 Type
 - 4.11.2.2 Type
- 4.11.3 Fupao Chemical Electrical Insulating Varnish Sales, Revenue, Price and Gross Margin (2012-2017)
 - 4.11.4 Main Business/Business Overview
- 4.12 Xianda
- 4.12.1 Company Basic Information, Manufacturing Base, Sales Area and Its Competitors
 - 4.12.2 Electrical Insulating Varnish Product Types, Application and Specification
 - 4.12.2.1 Type
 - 4.12.2.2 Type
- 4.12.3 Xianda Electrical Insulating Varnish Sales, Revenue, Price and Gross Margin (2012-2017)
 - 4.12.4 Main Business/Business Overview
- 4.13 RongTai
- 4.13.1 Company Basic Information, Manufacturing Base, Sales Area and Its Competitors
 - 4.13.2 Electrical Insulating Varnish Product Types, Application and Specification
 - 4.13.2.1 Type



- 4.13.2.2 Type
- 4.13.3 RongTai Electrical Insulating Varnish Sales, Revenue, Price and Gross Margin (2012-2017)
 - 4.13.4 Main Business/Business Overview
- 4.14 Taihu Electric
- 4.14.1 Company Basic Information, Manufacturing Base, Sales Area and Its Competitors
 - 4.14.2 Electrical Insulating Varnish Product Types, Application and Specification
 - 4.14.2.1 Type
 - 4.14.2.2 Type
- 4.14.3 Taihu Electric Electrical Insulating Varnish Sales, Revenue, Price and Gross Margin (2012-2017)
 - 4.14.4 Main Business/Business Overview
- 4.15 Better
- 4.15.1 Company Basic Information, Manufacturing Base, Sales Area and Its Competitors
 - 4.15.2 Electrical Insulating Varnish Product Types, Application and Specification
 - 4.15.2.1 Type
 - 4.15.2.2 Type
- 4.15.3 Better Electrical Insulating Varnish Sales, Revenue, Price and Gross Margin (2012-2017)
 - 4.15.4 Main Business/Business Overview
- 4.16 Jiaxing Qinghe Gaoli
- 4.16.1 Company Basic Information, Manufacturing Base, Sales Area and Its Competitors
 - 4.16.2 Electrical Insulating Varnish Product Types, Application and Specification
 - 4.16.2.1 Type
 - 4.16.2.2 Type
- 4.16.3 Jiaxing Qinghe Gaoli Electrical Insulating Varnish Sales, Revenue, Price and Gross Margin (2012-2017)
 - 4.16.4 Main Business/Business Overview
- 4.17 JuFeng
- 4.17.1 Company Basic Information, Manufacturing Base, Sales Area and Its Competitors
 - 4.17.2 Electrical Insulating Varnish Product Types, Application and Specification
 - 4.17.2.1 Type
 - 4.17.2.2 Type
- 4.17.3 JuFeng Electrical Insulating Varnish Sales, Revenue, Price and Gross Margin (2012-2017)



- 4.17.4 Main Business/Business Overview
- 4.18 Dongfang Insulating
- 4.18.1 Company Basic Information, Manufacturing Base, Sales Area and Its Competitors
 - 4.18.2 Electrical Insulating Varnish Product Types, Application and Specification
 - 4.18.2.1 Type
 - 4.18.2.2 Type
- 4.18.3 Dongfang Insulating Electrical Insulating Varnish Sales, Revenue, Price and Gross Margin (2012-2017)
 - 4.18.4 Main Business/Business Overview

5 NORTH AMERICA ELECTRICAL INSULATING VARNISH SALES, REVENUE (VALUE) BY COUNTRIES, TYPE AND APPLICATION (2012-2017)

- 5.1 North America Electrical Insulating Varnish Sales, Revenue and Market Share by Countries (2012-2017)
- 5.1.1 North America Electrical Insulating Varnish Sales and Market Share by Countries (2012-2017)
- 5.1.2 North America Electrical Insulating Varnish Revenue and Market Share by Countries (2012-2017)
 - 5.1.3 North America Electrical Insulating Varnish Price by Countries (2012-2017)
- 5.1.4 North America Market Electrical Insulating Varnish Sales, Revenue, Price and Gross Margin (2012-2017)
- 5.1.5 North America Electrical Insulating Varnish Import & Export (2012-2017)
- 5.2 United States Electrical Insulating Varnish Sales, Revenue and Growth, by Type and Application (2012-2017)
- 5.2.1 United States Electrical Insulating Varnish Sales, Revenue and Growth Rate (2012-2017)
- 5.2.2 United States Electrical Insulating Varnish Sales and Market Share by Type (2012-2017)
- 5.2.3 United States Electrical Insulating Varnish Revenue and Market Share by Type (2012-2017)
 - 5.2.4 United States Electrical Insulating Varnish Price by Type (2012-2017)
- 5.2.5 United States Electrical Insulating Varnish Sales and Market Share by Application (2012-2017)
- 5.3 Canada Electrical Insulating Varnish Sales, Revenue and Growth, by Type and Application (2012-2017)
- 5.3.1 Canada Electrical Insulating Varnish Sales, Revenue and Growth Rate (2012-2017)



- 5.3.2 Canada Electrical Insulating Varnish Sales and Market Share by Type (2012-2017)
- 5.3.3 Canada Electrical Insulating Varnish Revenue and Market Share by Type (2012-2017)
- 5.3.4 Canada Electrical Insulating Varnish Price by Type (2012-2017)
- 5.3.5 Canada Electrical Insulating Varnish Sales and Market Share by Application (2012-2017)

6 LATIN AMERICA ELECTRICAL INSULATING VARNISH SALES, REVENUE (VALUE) BY COUNTRIES, TYPE AND APPLICATION (2012-2017)

- 6.1 Latin America Electrical Insulating Varnish Sales, Revenue and Market Share by Countries (2012-2017)
- 6.1.1 Latin America Electrical Insulating Varnish Sales and Market Share by Countries (2012-2017)
- 6.1.2 Latin America Electrical Insulating Varnish Revenue and Market Share by Countries (2012-2017)
 - 6.1.3 Latin America Electrical Insulating Varnish Price by Countries (2012-2017)
- 6.1.4 Latin America Market Electrical Insulating Varnish Sales, Revenue, Price and Gross Margin (2012-2017)
- 6.1.5 Latin America Electrical Insulating Varnish Import & Export (2012-2017)
- 6.2 Mexico Electrical Insulating Varnish Sales, Revenue and Growth, by Type and Application (2012-2017)
- 6.2.1 Mexico Electrical Insulating Varnish Sales, Revenue and Growth Rate (2012-2017)
- 6.2.2 Mexico Electrical Insulating Varnish Sales and Market Share by Type (2012-2017)
- 6.2.3 Mexico Electrical Insulating Varnish Revenue and Market Share by Type (2012-2017)
 - 6.2.4 Mexico Electrical Insulating Varnish Price by Type (2012-2017)
- 6.2.5 Mexico Electrical Insulating Varnish Sales and Market Share by Application (2012-2017)
- 6.3 Brazil Electrical Insulating Varnish Sales, Revenue and Growth, by Type and Application (2012-2017)
- 6.3.1 Brazil Electrical Insulating Varnish Sales, Revenue and Growth Rate (2012-2017)
 - 6.3.2 Brazil Electrical Insulating Varnish Sales and Market Share by Type (2012-2017)
- 6.3.3 Brazil Electrical Insulating Varnish Revenue and Market Share by Type (2012-2017)



- 6.3.4 Brazil Electrical Insulating Varnish Price by Type (2012-2017)
- 6.3.5 Brazil Electrical Insulating Varnish Sales and Market Share by Application (2012-2017)

7 EUROPE ELECTRICAL INSULATING VARNISH SALES, REVENUE (VALUE) BY COUNTRIES, TYPE AND APPLICATION (2012-2017)

- 7.1 Europe Electrical Insulating Varnish Sales, Revenue and Market Share by Countries (2012-2017)
- 7.1.1 Europe Electrical Insulating Varnish Sales and Market Share by Countries (2012-2017)
- 7.1.2 Europe Electrical Insulating Varnish Revenue and Market Share by Countries (2012-2017)
- 7.1.3 Europe Electrical Insulating Varnish Price by Countries (2012-2017)
- 7.1.4 Europe Market Electrical Insulating Varnish Sales, Revenue, Price and Gross Margin (2012-2017)
- 7.1.5 Europe Electrical Insulating Varnish Import & Export (2012-2017)
- 7.2 Germany Electrical Insulating Varnish Sales, Revenue and Growth, by Type and Application (2012-2017)
- 7.2.1 Germany Electrical Insulating Varnish Sales, Revenue and Growth Rate (2012-2017)
- 7.2.2 Germany Electrical Insulating Varnish Sales and Market Share by Type (2012-2017)
- 7.2.3 Germany Electrical Insulating Varnish Revenue and Market Share by Type (2012-2017)
 - 7.2.4 Germany Electrical Insulating Varnish Price by Type (2012-2017)
- 7.2.5 Germany Electrical Insulating Varnish Sales and Market Share by Application (2012-2017)
- 7.3 France Electrical Insulating Varnish Sales, Revenue and Growth, by Type and Application (2012-2017)
- 7.3.1 France Electrical Insulating Varnish Sales, Revenue and Growth Rate (2012-2017)
- 7.3.2 France Electrical Insulating Varnish Sales and Market Share by Type (2012-2017)
- 7.3.3 France Electrical Insulating Varnish Revenue and Market Share by Type (2012-2017)
- 7.3.4 France Electrical Insulating Varnish Price by Type (2012-2017)
- 7.3.5 France Electrical Insulating Varnish Sales and Market Share by Application (2012-2017)



- 7.4 UK Electrical Insulating Varnish Sales, Revenue and Growth, by Type and Application (2012-2017)
 - 7.4.1 UK Electrical Insulating Varnish Sales, Revenue and Growth Rate (2012-2017)
 - 7.4.2 UK Electrical Insulating Varnish Sales and Market Share by Type (2012-2017)
- 7.4.3 UK Electrical Insulating Varnish Revenue and Market Share by Type (2012-2017)
 - 7.4.4 UK Electrical Insulating Varnish Price by Type (2012-2017)
- 7.4.5 UK Electrical Insulating Varnish Sales and Market Share by Application (2012-2017)
- 7.5 Italy Electrical Insulating Varnish Sales, Revenue and Growth, by Type and Application (2012-2017)
 - 7.5.1 Italy Electrical Insulating Varnish Sales, Revenue and Growth Rate (2012-2017)
- 7.5.2 Italy Electrical Insulating Varnish Sales and Market Share by Type (2012-2017)
- 7.5.3 Italy Electrical Insulating Varnish Revenue and Market Share by Type (2012-2017)
- 7.5.4 Italy Electrical Insulating Varnish Price by Type (2012-2017)
- 7.5.5 Italy Electrical Insulating Varnish Sales and Market Share by Application (2012-2017)
- 7.6 Russia Electrical Insulating Varnish Sales, Revenue and Growth, by Type and Application (2012-2017)
- 7.6.1 Russia Electrical Insulating Varnish Sales, Revenue and Growth Rate (2012-2017)
- 7.6.2 Russia Electrical Insulating Varnish Sales and Market Share by Type (2012-2017)
- 7.6.3 Russia Electrical Insulating Varnish Revenue and Market Share by Type (2012-2017)
- 7.6.4 Russia Electrical Insulating Varnish Price by Type (2012-2017)
- 7.6.5 Russia Electrical Insulating Varnish Sales and Market Share by Application (2012-2017)

8 ASIA-PACIFIC ELECTRICAL INSULATING VARNISH SALES, REVENUE (VALUE) BY COUNTRIES, TYPE AND APPLICATION (2012-2017)

- 8.1 Asia-Pacific Electrical Insulating Varnish Sales, Revenue and Market Share by Countries (2012-2017)
- 8.1.1 Asia-Pacific Electrical Insulating Varnish Sales and Market Share by Countries (2012-2017)
- 8.1.2 Asia-Pacific Electrical Insulating Varnish Revenue and Market Share by Countries (2012-2017)



- 8.1.3 Asia-Pacific Electrical Insulating Varnish Price by Countries (2012-2017)
- 8.1.4 Asia-Pacific Market Electrical Insulating Varnish Sales, Revenue, Price and Gross Margin (2012-2017)
- 8.1.5 Asia-Pacific Electrical Insulating Varnish Import & Export (2012-2017)
- 8.2 China Electrical Insulating Varnish Sales, Revenue and Growth, by Type and Application (2012-2017)
- 8.2.1 China Electrical Insulating Varnish Sales, Revenue and Growth Rate (2012-2017)
- 8.2.2 China Electrical Insulating Varnish Sales and Market Share by Type (2012-2017)
- 8.2.3 China Electrical Insulating Varnish Revenue and Market Share by Type (2012-2017)
- 8.2.4 China Electrical Insulating Varnish Price by Type (2012-2017)
- 8.2.5 China Electrical Insulating Varnish Sales and Market Share by Application (2012-2017)
- 8.3 Japan Electrical Insulating Varnish Sales, Revenue and Growth, by Type and Application (2012-2017)
- 8.3.1 Japan Electrical Insulating Varnish Sales, Revenue and Growth Rate (2012-2017)
 - 8.3.2 Japan Electrical Insulating Varnish Sales and Market Share by Type (2012-2017)
- 8.3.3 Japan Electrical Insulating Varnish Revenue and Market Share by Type (2012-2017)
 - 8.3.4 Japan Electrical Insulating Varnish Price by Type (2012-2017)
- 8.3.5 Japan Electrical Insulating Varnish Sales and Market Share by Application (2012-2017)
- 8.4 Korea Electrical Insulating Varnish Sales, Revenue and Growth, by Type and Application (2012-2017)
- 8.4.1 Korea Electrical Insulating Varnish Sales, Revenue and Growth Rate (2012-2017)
 - 8.4.2 Korea Electrical Insulating Varnish Sales and Market Share by Type (2012-2017)
- 8.4.3 Korea Electrical Insulating Varnish Revenue and Market Share by Type (2012-2017)
- 8.4.4 Korea Electrical Insulating Varnish Price by Type (2012-2017)
- 8.4.5 Korea Electrical Insulating Varnish Sales and Market Share by Application (2012-2017)
- 8.5 India Electrical Insulating Varnish Sales, Revenue and Growth, by Type and Application (2012-2017)
 - 8.5.1 India Electrical Insulating Varnish Sales, Revenue and Growth Rate (2012-2017)
- 8.5.2 India Electrical Insulating Varnish Sales and Market Share by Type (2012-2017)
- 8.5.3 India Electrical Insulating Varnish Revenue and Market Share by Type



(2012-2017)

- 8.5.4 India Electrical Insulating Varnish Price by Type (2012-2017)
- 8.5.5 India Electrical Insulating Varnish Sales and Market Share by Application (2012-2017)
- 8.6 Southeast Asia Electrical Insulating Varnish Sales, Revenue and Growth, by Type and Application (2012-2017)
- 8.6.1 Southeast Asia Electrical Insulating Varnish Sales, Revenue and Growth Rate (2012-2017)
- 8.6.2 Southeast Asia Electrical Insulating Varnish Sales and Market Share by Type (2012-2017)
- 8.6.3 Southeast Asia Electrical Insulating Varnish Revenue and Market Share by Type (2012-2017)
 - 8.6.4 Southeast Asia Electrical Insulating Varnish Price by Type (2012-2017)
- 8.6.5 Southeast Asia Electrical Insulating Varnish Sales and Market Share by Application (2012-2017)

9 MIDDLE EAST AND AFRICA ELECTRICAL INSULATING VARNISH SALES, REVENUE (VALUE) BY COUNTRIES, TYPE AND APPLICATION (2012-2017)

- 9.1 Middle East and Africa Electrical Insulating Varnish Sales, Revenue and Market Share by Countries (2012-2017)
- 9.1.1 Middle East and Africa Electrical Insulating Varnish Sales and Market Share by Countries (2012-2017)
- 9.1.2 Middle East and Africa Electrical Insulating Varnish Revenue and Market Share by Countries (2012-2017)
- 9.1.3 Middle East and Africa Electrical Insulating Varnish Price by Countries (2012-2017)
- 9.1.4 Middle East and Africa Market Electrical Insulating Varnish Sales, Revenue, Price and Gross Margin (2012-2017)
- 9.2 Middle East Electrical Insulating Varnish Sales, Revenue and Growth, by Type and Application (2012-2017)
- 9.2.1 Middle East Electrical Insulating Varnish Sales, Revenue and Growth Rate (2012-2017)
- 9.2.2 Middle East Electrical Insulating Varnish Sales and Market Share by Type (2012-2017)
- 9.2.3 Middle East Electrical Insulating Varnish Revenue and Market Share by Type (2012-2017)
- 9.2.4 Middle East Electrical Insulating Varnish Price by Type (2012-2017)
- 9.2.5 Middle East Electrical Insulating Varnish Sales and Market Share by Application



(2012-2017)

- 9.3 Africa Electrical Insulating Varnish Sales, Revenue and Growth, by Type and Application (2012-2017)
- 9.3.1 Africa Electrical Insulating Varnish Sales, Revenue and Growth Rate (2012-2017)
- 9.3.2 Africa Electrical Insulating Varnish Sales and Market Share by Type (2012-2017)
- 9.3.3 Africa Electrical Insulating Varnish Revenue and Market Share by Type (2012-2017)
- 9.3.4 Africa Electrical Insulating Varnish Price by Type (2012-2017)
- 9.3.5 Africa Electrical Insulating Varnish Sales and Market Share by Application (2012-2017)

10 ELECTRICAL INSULATING VARNISH MANUFACTURING COST ANALYSIS

- 10.1 Electrical Insulating Varnish Key Raw Materials Analysis
 - 10.1.1 Key Raw Materials
 - 10.1.2 Price Trend of Key Raw Materials
 - 10.1.3 Key Suppliers of Raw Materials
 - 10.1.4 Market Concentration Rate of Raw Materials
- 10.2 Proportion of Manufacturing Cost Structure
 - 10.2.1 Raw Materials
 - 10.2.2 Labor Cost
- 10.2.3 Manufacturing Expenses
- 10.3 Manufacturing Process Analysis of Electrical Insulating Varnish

11 INDUSTRIAL CHAIN, SOURCING STRATEGY AND DOWNSTREAM BUYERS

- 11.1 Electrical Insulating Varnish Industrial Chain Analysis
- 11.2 Upstream Raw Materials Sourcing
- 11.3 Raw Materials Sources of Electrical Insulating Varnish Major Manufacturers in 2015
- 11.4 Downstream Buyers

12 MARKETING STRATEGY ANALYSIS, DISTRIBUTORS/TRADERS

- 12.1 Marketing Channel
 - 12.1.1 Direct Marketing
 - 12.1.2 Indirect Marketing
 - 12.1.3 Marketing Channel Development Trend



- 12.2 Market Positioning
 - 12.2.1 Pricing Strategy
 - 12.2.2 Brand Strategy
 - 12.2.3 Target Client
- 12.3 Distributors/Traders List

13 MARKET EFFECT FACTORS ANALYSIS

- 13.1 Technology Progress/Risk
 - 13.1.1 Substitutes Threat
 - 13.1.2 Technology Progress in Related Industry
- 13.2 Consumer Needs/Customer Preference Change
- 13.3 Economic/Political Environmental Change

14 GLOBAL ELECTRICAL INSULATING VARNISH MARKET FORECAST (2017-2022)

- 14.1 Global Electrical Insulating Varnish Sales, Revenue Forecast (2017-2022)
- 14.2 Global Electrical Insulating Varnish Sales, Consumption Forecast by Countries (2017-2022)
- 14.3 Global Electrical Insulating Varnish Sales Forecast by Type (2017-2022)
- 14.4 Global Electrical Insulating Varnish Sales Forecast by Application (2017-2022)
- 14.5 Electrical Insulating Varnish Price Forecast (2017-2022)

15 RESEARCH FINDINGS AND CONCLUSION

16 APPENDIX

- 16.1 Methodology
- 16.2 Analyst Introduction
- 16.3 Data Source



List Of Tables

LIST OF TABLES AND FIGURES

Figure Picture of Electrical Insulating Varnish

Table Product Specifications of Electrical Insulating Varnish

Figure Global Sales Market Share of Electrical Insulating Varnish by Types in 2015

Table Types of Electrical Insulating Varnish

Figure Product Picture of Wire Enamels

Table Major Players of Wire Enamels

Figure Product Picture of Impregnation Varnish

Table Major Players of Impregnation Varnish

Figure Product Picture of Other

Table Major Players of Other

Table Electrical Insulating Varnish Consumption Market Share by Applications in 2015

Figure Motors Examples

Figure Transformers Examples

Figure Home Appliance Examples

Figure Electric Tools Examples

Figure Automobile Examples

Figure Other Examples

Figure United States Electrical Insulating Varnish Revenue (Million USD) and Growth Rate (2012-2022)

Figure Canada Electrical Insulating Varnish Revenue (Million USD) and Growth Rate (2012-2022)

Figure Germany Electrical Insulating Varnish Revenue (Million USD) and Growth Rate (2012-2022)

Figure France Electrical Insulating Varnish Revenue (Million USD) and Growth Rate (2012-2022)

Figure UK Electrical Insulating Varnish Revenue (Million USD) and Growth Rate (2012-2022)

Figure Italy Electrical Insulating Varnish Revenue (Million USD) and Growth Rate (2012-2022)

Figure Russia Electrical Insulating Varnish Revenue (Million USD) and Growth Rate (2012-2022)

Figure China Electrical Insulating Varnish Revenue (Million USD) and Growth Rate (2012-2022)

Figure Japan Electrical Insulating Varnish Revenue (Million USD) and Growth Rate (2012-2022)



Figure India Electrical Insulating Varnish Revenue (Million USD) and Growth Rate (2012-2022)

Figure Korea Electrical Insulating Varnish Revenue (Million USD) and Growth Rate (2012-2022)

Figure Southeast Asia Electrical Insulating Varnish Revenue (Million USD) and Growth Rate (2012-2022)

Figure Australia Electrical Insulating Varnish Revenue (Million USD) and Growth Rate (2012-2022)

Figure Brazil Electrical Insulating Varnish Revenue (Million USD) and Growth Rate (2012-2022)

Figure Mexico Electrical Insulating Varnish Revenue (Million USD) and Growth Rate (2012-2022)

Figure Middle East Electrical Insulating Varnish Revenue (Million USD) and Growth Rate (2012-2022)

Figure Africa Electrical Insulating Varnish Revenue (Million USD) and Growth Rate (2012-2022)

Figure Global Electrical Insulating Varnish Revenue (Million USD) and Growth Rate (2012-2022)

Table Global Electrical Insulating Varnish Sales by Manufacturers in 2015 and 2016
Table Global Electrical Insulating Varnish Sales Market Share (%) by Manufacturers in 2015 and 2016

Figure Global Electrical Insulating Varnish Sales Share by Manufacturers in 2015 Figure Global Electrical Insulating Varnish Sales Share by Manufacturers in 2016 Table Global Electrical Insulating Varnish Revenue by Manufacturers in 2015 and 2016 Table Global Electrical Insulating Varnish Revenue Market Share (%) by Manufacturers in 2015 and 2016

Figure Global Electrical Insulating Varnish Revenue Share by Manufacturers in 2015 Figure Global Electrical Insulating Varnish Revenue Share by Manufacturers in 2016 Table Global Electrical Insulating Varnish Average Price by Manufacturers in 2015 and 2016

Table Global Electrical Insulating Varnish Average Price by Manufacturers in 2016
Table Global Electrical Insulating Varnish Manufacturing Base Distribution and Sales
Area by Manufacturers

Table Manufacturers Electrical Insulating Varnish Product Types
Figure Electrical Insulating Varnish Market Share of Top 3 Manufacturers
Figure Electrical Insulating Varnish Market Share of Top 5 Manufacturers
Table Global Electrical Insulating Varnish Sales by Countries (2012-2017)
Table Global Electrical Insulating Varnish Sales and Market Share by Countries (2012-2017)



Figure Global Electrical Insulating Varnish Sales Market Share by Countries (2012) Figure Global Electrical Insulating Varnish Sales Market Share by Countries (2016) Table Global Electrical Insulating Varnish Revenue by Countries (2012-2017) Table Global Electrical Insulating Varnish Revenue and Market Share by Countries (2012-2017)

Figure 2012 Global Electrical Insulating Varnish Revenue Market Share by Countries Figure 2016 Global Electrical Insulating Varnish Revenue Market Share by Countries Table Global Electrical Insulating Varnish Price by Countries (2012-2017)

Table Global Electrical Insulating Varnish Sales by Type (2012-2017)

Table Global Electrical Insulating Varnish Sales and Market Share by Type (2012-2017)

Figure Global Electrical Insulating Varnish Sales Market Share by Type (2012-2017)

Figure 2016 Global Electrical Insulating Varnish Sales Market Share by Type

Table Global Electrical Insulating Varnish Revenue by Type (2012-2017)

Table Global Electrical Insulating Varnish Revenue and Market Share by Type (2012-2017)

Figure Global Electrical Insulating Varnish Revenue Market Share by Type (2012-2017)

Figure 2016 Global Electrical Insulating Varnish Revenue Market Share by Type

Table Global Electrical Insulating Varnish Price by Type (2012-2017)

Table Global Electrical Insulating Varnish Sales by Application (2012-2017)

Table Global Electrical Insulating Varnish Sales and Market Share by Application (2012-2017)

Figure Global Electrical Insulating Varnish Sales Market Share by Application (2012-2017)

Figure 2016 Global Electrical Insulating Varnish Sales Market Share by Application Table Global Market Electrical Insulating Varnish Sales, Revenue, Price and Gross Margin (2012-2017)

Table Elantas Basic Information, Manufacturing Base, Sales Area and Its Competitors Table Elantas Electrical Insulating Varnish Sales, Revenue, Price and Gross Margin (2012-2017)

Figure Elantas Electrical Insulating Varnish Market Share (2012-2017)

Table Hitachi Chemical Basic Information, Manufacturing Base, Sales Area and Its Competitors

Table Hitachi Chemical Electrical Insulating Varnish Sales, Revenue, Price and Gross Margin (2012-2017)

Figure Hitachi Chemical Electrical Insulating Varnish Market Share (2012-2017)
Table Von Roll Basic Information, Manufacturing Base, Sales Area and Its Competitors
Table Von Roll Electrical Insulating Varnish Sales, Revenue, Price and Gross Margin
(2012-2017)

Figure Von Roll Electrical Insulating Varnish Market Share (2012-2017)



Table Kyocera Basic Information, Manufacturing Base, Sales Area and Its Competitors Table Kyocera Electrical Insulating Varnish Sales, Revenue, Price and Gross Margin (2012-2017)

Figure Kyocera Electrical Insulating Varnish Market Share (2012-2017)

Table Axalta Basic Information, Manufacturing Base, Sales Area and Its Competitors Table Axalta Electrical Insulating Varnish Sales, Revenue, Price and Gross Margin (2012-2017)

Figure Axalta Electrical Insulating Varnish Market Share (2012-2017)

Table AEV Basic Information, Manufacturing Base, Sales Area and Its Competitors Table AEV Electrical Insulating Varnish Sales, Revenue, Price and Gross Margin (2012-2017)

Figure AEV Electrical Insulating Varnish Market Share (2012-2017)

Table Nitto Basic Information, Manufacturing Base, Sales Area and Its Competitors Table Nitto Electrical Insulating Varnish Sales, Revenue, Price and Gross Margin (2012-2017)

Figure Nitto Electrical Insulating Varnish Market Share (2012-2017)

Table Momentive Basic Information, Manufacturing Base, Sales Area and Its Competitors

Table Momentive Electrical Insulating Varnish Sales, Revenue, Price and Gross Margin (2012-2017)

Figure Momentive Electrical Insulating Varnish Market Share (2012-2017)

Table Spanjaard Basic Information, Manufacturing Base, Sales Area and Its Competitors

Table Spanjaard Electrical Insulating Varnish Sales, Revenue, Price and Gross Margin (2012-2017)

Figure Spanjaard Electrical Insulating Varnish Market Share (2012-2017)

Table Schramm Holding Basic Information, Manufacturing Base, Sales Area and Its Competitors

Table Schramm Holding Electrical Insulating Varnish Sales, Revenue, Price and Gross Margin (2012-2017)

Figure Schramm Holding Electrical Insulating Varnish Market Share (2012-2017)

Table Fupao Chemical Basic Information, Manufacturing Base, Sales Area and Its Competitors

Table Fupao Chemical Electrical Insulating Varnish Sales, Revenue, Price and Gross Margin (2012-2017)

Figure Fupao Chemical Electrical Insulating Varnish Market Share (2012-2017)

Table Xianda Basic Information, Manufacturing Base, Sales Area and Its Competitors Table Xianda Electrical Insulating Varnish Sales, Revenue, Price and Gross Margin (2012-2017)



Figure Xianda Electrical Insulating Varnish Market Share (2012-2017)

Table RongTai Basic Information, Manufacturing Base, Sales Area and Its Competitors Table RongTai Electrical Insulating Varnish Sales, Revenue, Price and Gross Margin (2012-2017)

Figure RongTai Electrical Insulating Varnish Market Share (2012-2017)

Table Taihu Electric Basic Information, Manufacturing Base, Sales Area and Its Competitors

Table Taihu Electric Electrical Insulating Varnish Sales, Revenue, Price and Gross Margin (2012-2017)

Figure Taihu Electric Electrical Insulating Varnish Market Share (2012-2017)

Table Better Basic Information, Manufacturing Base, Sales Area and Its Competitors Table Better Electrical Insulating Varnish Sales, Revenue, Price and Gross Margin (2012-2017)

Figure Better Electrical Insulating Varnish Market Share (2012-2017)

Table Jiaxing Qinghe Gaoli Basic Information, Manufacturing Base, Sales Area and Its Competitors

Table Jiaxing Qinghe Gaoli Electrical Insulating Varnish Sales, Revenue, Price and Gross Margin (2012-2017)

Figure JuFeng Electrical Insulating Varnish Market Share (2012-2017)

Table JuFeng Basic Information, Manufacturing Base, Sales Area and Its Competitors Table JuFeng Electrical Insulating Varnish Sales, Revenue, Price and Gross Margin (2012-2017)

Figure JuFeng Electrical Insulating Varnish Market Share (2012-2017)

Table Dongfang Insulating Basic Information, Manufacturing Base, Sales Area and Its Competitors

Table Dongfang Insulating Electrical Insulating Varnish Sales, Revenue, Price and Gross Margin (2012-2017)

Figure Dongfang Insulating Electrical Insulating Varnish Market Share (2012-2017)

Table North America Electrical Insulating Varnish Sales by Countries (2012-2017)

Table North America Electrical Insulating Varnish Sales and Market Share by Countries (2012-2017)

Figure North America Electrical Insulating Varnish Sales Market Share by Countries (2012)

Figure North America Electrical Insulating Varnish Sales Market Share by Countries (2016)

Table North America Electrical Insulating Varnish Revenue by Countries (2012-2017) Table North America Electrical Insulating Varnish Revenue and Market Share by Countries (2012-2017)

Figure 2012 North America Electrical Insulating Varnish Revenue Market Share by



Countries

(2012-2017)

Figure 2016 North America Electrical Insulating Varnish Revenue Market Share by Countries

Table North America Electrical Insulating Varnish Price by Countries (2012-2017)
Table North America Market Electrical Insulating Varnish Sales, Revenue, Price and Gross Margin (2012-2017)

Table North America Electrical Insulating Varnish Import & Export (2012-2017)
Figure United States Electrical Insulating Varnish Sales and Growth Rate (2012-2017)
Figure United States Electrical Insulating Varnish Revenue and Growth Rate (2012-2017)

Table United States Electrical Insulating Varnish Sales by Type (2012-2017)
Table United States Electrical Insulating Varnish Sales and Market Share by Type (2012-2017)

Figure United States Electrical Insulating Varnish Sales Market Share by Type (2012-2017)

Figure 2016 United States Electrical Insulating Varnish Sales Market Share by Type Table United States Electrical Insulating Varnish Revenue by Type (2012-2017) Table United States Electrical Insulating Varnish Revenue and Market Share by Type (2012-2017)

Figure United States Electrical Insulating Varnish Revenue Market Share by Type (2012-2017)

Figure 2016 United States Electrical Insulating Varnish Revenue Market Share by Type Table United States Electrical Insulating Varnish Price by Type (2012-2017)

Table United States Electrical Insulating Varnish Sales by Application (2012-2017)

Table United States Electrical Insulating Varnish Sales and Market Share by Application

Figure United States Electrical Insulating Varnish Sales Market Share by Application (2012-2017)

Figure 2016 United States Electrical Insulating Varnish Sales Market Share by Application

Figure Canada Electrical Insulating Varnish Sales and Growth Rate (2012-2017)

Figure Canada Electrical Insulating Varnish Revenue and Growth Rate (2012-2017)

Table Canada Electrical Insulating Varnish Sales by Type (2012-2017)

Table Canada Electrical Insulating Varnish Sales and Market Share by Type (2012-2017)

Figure Canada Electrical Insulating Varnish Sales Market Share by Type (2012-2017)

Figure 2016 Canada Electrical Insulating Varnish Sales Market Share by Type

Table Canada Electrical Insulating Varnish Revenue by Type (2012-2017)

Table Canada Electrical Insulating Varnish Revenue and Market Share by Type



(2012-2017)

Figure Canada Electrical Insulating Varnish Revenue Market Share by Type (2012-2017)

Figure 2016 Canada Electrical Insulating Varnish Revenue Market Share by Type Table Canada Electrical Insulating Varnish Price by Type (2012-2017)

Table Canada Electrical Insulating Varnish Sales by Application (2012-2017)

Table Canada Electrical Insulating Varnish Sales and Market Share by Application (2012-2017)

Figure Canada Electrical Insulating Varnish Sales Market Share by Application (2012-2017)

Figure 2016 Canada Electrical Insulating Varnish Sales Market Share by Application Table Latin America Electrical Insulating Varnish Sales by Countries (2012-2017) Table Latin America Electrical Insulating Varnish Sales and Market Share by Countries (2012-2017)

Figure Latin America Electrical Insulating Varnish Sales Market Share by Countries (2012)

Figure Latin America Electrical Insulating Varnish Sales Market Share by Countries (2016)

Table Latin America Electrical Insulating Varnish Revenue by Countries (2012-2017) Table Latin America Electrical Insulating Varnish Revenue and Market Share by Countries (2012-2017)

Figure 2012 Latin America Electrical Insulating Varnish Revenue Market Share by Countries

Figure 2016 Latin America Electrical Insulating Varnish Revenue Market Share by Countries

Table Latin America Electrical Insulating Varnish Price by Countries (2012-2017)
Table Latin America Market Electrical Insulating Varnish Sales, Revenue, Price and Gross Margin (2012-2017)

Table Latin America Electrical Insulating Varnish Import & Export (2012-2017)

Figure Mexico Electrical Insulating Varnish Sales and Growth Rate (2012-2017)
Figure Mexico Electrical Insulating Varnish Revenue and Growth Rate (2012-2017)

Figure Mexico Electrical Insulating Varnish Revenue and Growth Rate (2012-201

Table Mexico Electrical Insulating Varnish Sales by Type (2012-2017)

Table Mexico Electrical Insulating Varnish Sales and Market Share by Type (2012-2017)

Figure Mexico Electrical Insulating Varnish Sales Market Share by Type (2012-2017) Figure 2016 Mexico Electrical Insulating Varnish Sales Market Share by Type Table Mexico Electrical Insulating Varnish Revenue by Type (2012-2017) Table Mexico Electrical Insulating Varnish Revenue and Market Share by Type (2012-2017)



Figure Mexico Electrical Insulating Varnish Revenue Market Share by Type (2012-2017)

Figure 2016 Mexico Electrical Insulating Varnish Revenue Market Share by Type

Table Mexico Electrical Insulating Varnish Price by Type (2012-2017)

Table Mexico Electrical Insulating Varnish Sales by Application (2012-2017)

Table Mexico Electrical Insulating Varnish Sales and Market Share by Application (2012-2017)

Figure Mexico Electrical Insulating Varnish Sales Market Share by Application (2012-2017)

Figure 2016 Mexico Electrical Insulating Varnish Sales Market Share by Application

Figure Brazil Electrical Insulating Varnish Sales and Growth Rate (2012-2017)

Figure Brazil Electrical Insulating Varnish Revenue and Growth Rate (2012-2017)

Table Brazil Electrical Insulating Varnish Sales by Type (2012-2017)

Table Brazil Electrical Insulating Varnish Sales and Market Share by Type (2012-2017)

Figure Brazil Electrical Insulating Varnish Sales Market Share by Type (2012-2017)

Figure 2016 Brazil Electrical Insulating Varnish Sales Market Share by Type

Table Brazil Electrical Insulating Varnish Revenue by Type (2012-2017)

Table Brazil Electrical Insulating Varnish Revenue and Market Share by Type (2012-2017)

Figure Brazil Electrical Insulating Varnish Revenue Market Share by Type (2012-2017)

Figure 2016 Brazil Electrical Insulating Varnish Revenue Market Share by Type

Table Brazil Electrical Insulating Varnish Price by Type (2012-2017)

Table Brazil Electrical Insulating Varnish Sales by Application (2012-2017)

Table Brazil Electrical Insulating Varnish Sales and Market Share by Application (2012-2017)

Figure Brazil Electrical Insulating Varnish Sales Market Share by Application (2012-2017)

Figure 2016 Brazil Electrical Insulating Varnish Sales Market Share by Application

Table Europe Electrical Insulating Varnish Sales by Countries (2012-2017)

Table Europe Electrical Insulating Varnish Sales and Market Share by Countries (2012-2017)

Figure Europe Electrical Insulating Varnish Sales Market Share by Countries (2012)

Figure Europe Electrical Insulating Varnish Sales Market Share by Countries (2016)

Table Europe Electrical Insulating Varnish Revenue by Countries (2012-2017)

Table Europe Electrical Insulating Varnish Revenue and Market Share by Countries (2012-2017)

Figure 2012 Europe Electrical Insulating Varnish Revenue Market Share by Countries

Figure 2016 Europe Electrical Insulating Varnish Revenue Market Share by Countries

Table Europe Electrical Insulating Varnish Price by Countries (2012-2017)

Table Europe Market Electrical Insulating Varnish Sales, Revenue, Price and Gross



Margin (2012-2017)

Table Europe Electrical Insulating Varnish Import & Export (2012-2017)

Figure Germany Electrical Insulating Varnish Sales and Growth Rate (2012-2017)

Figure Germany Electrical Insulating Varnish Revenue and Growth Rate (2012-2017)

Table Germany Electrical Insulating Varnish Sales by Type (2012-2017)

Table Germany Electrical Insulating Varnish Sales and Market Share by Type (2012-2017)

Figure Germany Electrical Insulating Varnish Sales Market Share by Type (2012-2017)

Figure 2016 Germany Electrical Insulating Varnish Sales Market Share by Type

Table Germany Electrical Insulating Varnish Revenue by Type (2012-2017)

Table Germany Electrical Insulating Varnish Revenue and Market Share by Type (2012-2017)

Figure Germany Electrical Insulating Varnish Revenue Market Share by Type (2012-2017)

Figure 2016 Germany Electrical Insulating Varnish Revenue Market Share by Type

Table Germany Electrical Insulating Varnish Price by Type (2012-2017)

Table Germany Electrical Insulating Varnish Sales by Application (2012-2017)

Table Germany Electrical Insulating Varnish Sales and Market Share by Application (2012-2017)

Figure Germany Electrical Insulating Varnish Sales Market Share by Application (2012-2017)

Figure 2016 Germany Electrical Insulating Varnish Sales Market Share by Application

Figure France Electrical Insulating Varnish Sales and Growth Rate (2012-2017)

Figure France Electrical Insulating Varnish Revenue and Growth Rate (2012-2017)

Table France Electrical Insulating Varnish Sales by Type (2012-2017)

Table France Electrical Insulating Varnish Sales and Market Share by Type (2012-2017)

Figure France Electrical Insulating Varnish Sales Market Share by Type (2012-2017)

Figure 2016 France Electrical Insulating Varnish Sales Market Share by Type

Table France Electrical Insulating Varnish Revenue by Type (2012-2017)

Table France Electrical Insulating Varnish Revenue and Market Share by Type (2012-2017)

Figure France Electrical Insulating Varnish Revenue Market Share by Type (2012-2017)

Figure 2016 France Electrical Insulating Varnish Revenue Market Share by Type

Table France Electrical Insulating Varnish Price by Type (2012-2017)

Table France Electrical Insulating Varnish Sales by Application (2012-2017)

Table France Electrical Insulating Varnish Sales and Market Share by Application (2012-2017)

Figure France Electrical Insulating Varnish Sales Market Share by Application



(2012-2017)

Figure 2016 France Electrical Insulating Varnish Sales Market Share by Application

Figure UK Electrical Insulating Varnish Sales and Growth Rate (2012-2017)

Figure UK Electrical Insulating Varnish Revenue and Growth Rate (2012-2017)

Table UK Electrical Insulating Varnish Sales by Type (2012-2017)

Table UK Electrical Insulating Varnish Sales and Market Share by Type (2012-2017)

Figure UK Electrical Insulating Varnish Sales Market Share by Type (2012-2017)

Figure 2016 UK Electrical Insulating Varnish Sales Market Share by Type

Table UK Electrical Insulating Varnish Revenue by Type (2012-2017)

Table UK Electrical Insulating Varnish Revenue and Market Share by Type (2012-2017)

Figure UK Electrical Insulating Varnish Revenue Market Share by Type (2012-2017)

Figure 2016 UK Electrical Insulating Varnish Revenue Market Share by Type

Table UK Electrical Insulating Varnish Price by Type (2012-2017)

Table UK Electrical Insulating Varnish Sales by Application (2012-2017)

Table UK Electrical Insulating Varnish Sales and Market Share by Application (2012-2017)

Figure UK Electrical Insulating Varnish Sales Market Share by Application (2012-2017)

Figure 2016 UK Electrical Insulating Varnish Sales Market Share by Application

Figure Italy Electrical Insulating Varnish Sales and Growth Rate (2012-2017)

Figure Italy Electrical Insulating Varnish Revenue and Growth Rate (2012-2017)

Table Italy Electrical Insulating Varnish Sales by Type (2012-2017)

Table Italy Electrical Insulating Varnish Sales and Market Share by Type (2012-2017)

Figure Italy Electrical Insulating Varnish Sales Market Share by Type (2012-2017)

Figure 2016 Italy Electrical Insulating Varnish Sales Market Share by Type

Table Italy Electrical Insulating Varnish Revenue by Type (2012-2017)

Table Italy Electrical Insulating Varnish Revenue and Market Share by Type (2012-2017)

Figure Italy Electrical Insulating Varnish Revenue Market Share by Type (2012-2017)

Figure 2016 Italy Electrical Insulating Varnish Revenue Market Share by Type

Table Italy Electrical Insulating Varnish Price by Type (2012-2017)

Table Italy Electrical Insulating Varnish Sales by Application (2012-2017)

Table Italy Electrical Insulating Varnish Sales and Market Share by Application (2012-2017)

Figure Italy Electrical Insulating Varnish Sales Market Share by Application (2012-2017)

Figure 2016 Italy Electrical Insulating Varnish Sales Market Share by Application

Figure Russia Electrical Insulating Varnish Sales and Growth Rate (2012-2017)

Figure Russia Electrical Insulating Varnish Revenue and Growth Rate (2012-2017)

Table Russia Electrical Insulating Varnish Sales by Type (2012-2017)

Table Russia Electrical Insulating Varnish Sales and Market Share by Type (2012-2017)



Figure Russia Electrical Insulating Varnish Sales Market Share by Type (2012-2017) Figure 2016 Russia Electrical Insulating Varnish Sales Market Share by Type Table Russia Electrical Insulating Varnish Revenue by Type (2012-2017) Table Russia Electrical Insulating Varnish Revenue and Market Share by Type (2012-2017)

Figure Russia Electrical Insulating Varnish Revenue Market Share by Type (2012-2017)
Figure 2016 Russia Electrical Insulating Varnish Revenue Market Share by Type
Table Russia Electrical Insulating Varnish Price by Type (2012-2017)
Table Russia Electrical Insulating Varnish Sales by Application (2012-2017)
Table Russia Electrical Insulating Varnish Sales and Market Share by Application (2012-2017)

Figure Russia Electrical Insulating Varnish Sales Market Share by Application (2012-2017)

Figure 2016 Russia Electrical Insulating Varnish Sales Market Share by Application Table Asia-Pacific Electrical Insulating Varnish Sales by Countries (2012-2017) Table Asia-Pacific Electrical Insulating Varnish Sales and Market Share by Countries (2012-2017)

Figure Asia-Pacific Electrical Insulating Varnish Sales Market Share by Countries (2012)

Figure Asia-Pacific Electrical Insulating Varnish Sales Market Share by Countries (2016)

Table Asia-Pacific Electrical Insulating Varnish Revenue by Countries (2012-2017)

Table Asia-Pacific Electrical Insulating Varnish Revenue and Market Share by Countries (2012-2017)

Figure 2012 Asia-Pacific Electrical Insulating Varnish Revenue Market Share by Countries

Figure 2016 Asia-Pacific Electrical Insulating Varnish Revenue Market Share by Countries

Table Asia-Pacific Electrical Insulating Varnish Price by Countries (2012-2017)

Table Asia-Pacific Market Electrical Insulating Varnish Sales, Revenue, Price and Gross Margin (2012-2017)

Table Asia-Pacific Electrical Insulating Varnish Import & Export (2012-2017)

Figure China Electrical Insulating Varnish Sales and Growth Rate (2012-2017)

Figure China Electrical Insulating Varnish Revenue and Growth Rate (2012-2017)

Table China Electrical Insulating Varnish Sales by Type (2012-2017)

Table China Electrical Insulating Varnish Sales and Market Share by Type (2012-2017)

Figure China Electrical Insulating Varnish Sales Market Share by Type (2012-2017)

Figure 2016 China Electrical Insulating Varnish Sales Market Share by Type

Table China Electrical Insulating Varnish Revenue by Type (2012-2017)



Table China Electrical Insulating Varnish Revenue and Market Share by Type (2012-2017)

Figure China Electrical Insulating Varnish Revenue Market Share by Type (2012-2017)

Figure 2016 China Electrical Insulating Varnish Revenue Market Share by Type

Table China Electrical Insulating Varnish Price by Type (2012-2017)

Table China Electrical Insulating Varnish Sales by Application (2012-2017)

Table China Electrical Insulating Varnish Sales and Market Share by Application (2012-2017)

Figure China Electrical Insulating Varnish Sales Market Share by Application (2012-2017)

Figure 2016 China Electrical Insulating Varnish Sales Market Share by Application

Figure Japan Electrical Insulating Varnish Sales and Growth Rate (2012-2017)

Figure Japan Electrical Insulating Varnish Revenue and Growth Rate (2012-2017)

Table Japan Electrical Insulating Varnish Sales by Type (2012-2017)

Table Japan Electrical Insulating Varnish Sales and Market Share by Type (2012-2017)

Figure Japan Electrical Insulating Varnish Sales Market Share by Type (2012-2017)

Figure 2016 Japan Electrical Insulating Varnish Sales Market Share by Type

Table Japan Electrical Insulating Varnish Revenue by Type (2012-2017)

Table Japan Electrical Insulating Varnish Revenue and Market Share by Type (2012-2017)

Figure 2016 Japan Electrical Insulating Varnish Revenue Market Share by Type

Table Japan Electrical Insulating Varnish Price by Type (2012-2017)

Table Japan Electrical Insulating Varnish Sales by Application (2012-2017)

Table Japan Electrical Insulating Varnish Sales and Market Share by Application (2012-2017)

Table Japan Electrical Insulating Varnish Sales and Market Share by Application (2012-2017)

Figure Japan Electrical Insulating Varnish Sales Market Share by Application (2012-2017)

Figure 2016 Japan Electrical Insulating Varnish Sales Market Share by Application

Figure Korea Electrical Insulating Varnish Sales and Growth Rate (2012-2017)

Figure Korea Electrical Insulating Varnish Revenue and Growth Rate (2012-2017)

Table Korea Electrical Insulating Varnish Sales by Type (2012-2017)

Table Korea Electrical Insulating Varnish Sales and Market Share by Type (2012-2017)

Figure Korea Electrical Insulating Varnish Sales Market Share by Type (2012-2017)

Figure 2016 Korea Electrical Insulating Varnish Sales Market Share by Type

Table Korea Electrical Insulating Varnish Revenue by Type (2012-2017)

Table Korea Electrical Insulating Varnish Revenue and Market Share by Type (2012-2017)



Figure Korea Electrical Insulating Varnish Revenue Market Share by Type (2012-2017)

Figure 2016 Korea Electrical Insulating Varnish Revenue Market Share by Type

Table Korea Electrical Insulating Varnish Price by Type (2012-2017)

Table Korea Electrical Insulating Varnish Sales by Application (2012-2017)

Table Korea Electrical Insulating Varnish Sales and Market Share by Application (2012-2017)

Figure Korea Electrical Insulating Varnish Sales Market Share by Application (2012-2017)

Figure 2016 Korea Electrical Insulating Varnish Sales Market Share by Application

Figure India Electrical Insulating Varnish Sales and Growth Rate (2012-2017)

Figure India Electrical Insulating Varnish Revenue and Growth Rate (2012-2017)

Table India Electrical Insulating Varnish Sales by Type (2012-2017)

Table India Electrical Insulating Varnish Sales and Market Share by Type (2012-2017)

Figure India Electrical Insulating Varnish Sales Market Share by Type (2012-2017)

Figure 2016 India Electrical Insulating Varnish Sales Market Share by Type

Table India Electrical Insulating Varnish Revenue by Type (2012-2017)

Table India Electrical Insulating Varnish Revenue and Market Share by Type (2012-2017)

Figure India Electrical Insulating Varnish Revenue Market Share by Type (2012-2017)

Figure 2016 India Electrical Insulating Varnish Revenue Market Share by Type

Table India Electrical Insulating Varnish Price by Type (2012-2017)

Table India Electrical Insulating Varnish Sales by Application (2012-2017)

Table India Electrical Insulating Varnish Sales and Market Share by Application (2012-2017)

Figure India Electrical Insulating Varnish Sales Market Share by Application (2012-2017)

Figure 2016 India Electrical Insulating Varnish Sales Market Share by Application

Figure Southeast Asia Electrical Insulating Varnish Sales and Growth Rate (2012-2017)

Figure Southeast Asia Electrical Insulating Varnish Revenue and Growth Rate (2012-2017)

Table Southeast Asia Electrical Insulating Varnish Sales by Type (2012-2017)

Table Southeast Asia Electrical Insulating Varnish Sales and Market Share by Type (2012-2017)

Figure Southeast Asia Electrical Insulating Varnish Sales Market Share by Type (2012-2017)

Figure 2016 Southeast Asia Electrical Insulating Varnish Sales Market Share by Type Table Southeast Asia Electrical Insulating Varnish Revenue by Type (2012-2017) Table Southeast Asia Electrical Insulating Varnish Revenue and Market Share by Type (2012-2017)



Figure Southeast Asia Electrical Insulating Varnish Revenue Market Share by Type (2012-2017)

Figure 2016 Southeast Asia Electrical Insulating Varnish Revenue Market Share by Type

Table Southeast Asia Electrical Insulating Varnish Price by Type (2012-2017)

Table Southeast Asia Electrical Insulating Varnish Sales by Application (2012-2017)

Table Southeast Asia Electrical Insulating Varnish Sales and Market Share by Application (2012-2017)

Figure Southeast Asia Electrical Insulating Varnish Sales Market Share by Application (2012-2017)

Figure 2016 Southeast Asia Electrical Insulating Varnish Sales Market Share by Application

Table Middle East and Africa Electrical Insulating Varnish Sales by Countries (2012-2017)

Table Middle East and Africa Electrical Insulating Varnish Sales and Market Share by Countries (2012-2017)

Figure Middle East and Africa Electrical Insulating Varnish Sales Market Share by Countries (2012)

Figure Middle East and Africa Electrical Insulating Varnish Sales Market Share by Countries (2016)

Table Middle East and Africa Electrical Insulating Varnish Revenue by Countries (2012-2017)

Table Middle East and Africa Electrical Insulating Varnish Revenue and Market Share by Countries (2012-2017)

Figure 2012 Middle East and Africa Electrical Insulating Varnish Revenue Market Share by Countries

Figure 2016 Middle East and Africa Electrical Insulating Varnish Revenue Market Share by Countries

Table Middle East and Africa Electrical Insulating Varnish Price by Countries (2012-2017)

Table Middle East and Africa Market Electrical Insulating Varnish Sales, Revenue, Price and Gross Margin (2012-2017)

Figure Middle East Electrical Insulating Varnish Sales and Growth Rate (2012-2017)

Figure Middle East Electrical Insulating Varnish Revenue and Growth Rate (2012-2017)

Table Middle East Electrical Insulating Varnish Sales by Type (2012-2017)

Table Middle East Electrical Insulating Varnish Sales and Market Share by Type (2012-2017)

Fig



I would like to order

Product name: 2017-2022 Global Top Countries Electrical Insulating Varnish Market Report

Product link: https://marketpublishers.com/r/204594E2471EN.html

Price: US\$ 4,960.00 (Single User License / Electronic Delivery)

If you want to order Corporate License or Hard Copy, please, contact our Customer

Service:

info@marketpublishers.com

Payment

To pay by Credit Card (Visa, MasterCard, American Express, PayPal), please, click button on product page https://marketpublishers.com/r/204594E2471EN.html

To pay by Wire Transfer, please, fill in your contact details in the form below:

First name:	
Last name:	
Email:	
Company:	
Address:	
City:	
Zip code:	
Country:	
Tel:	
Fax:	
Your message:	
	**All fields are required
	Custumer signature

Please, note that by ordering from marketpublishers.com you are agreeing to our Terms & Conditions at https://marketpublishers.com/docs/terms.html

To place an order via fax simply print this form, fill in the information below and fax the completed form to +44 20 7900 3970