

2017-2022 Global and Japan Ice Hockey Shoulder Pads Market Analysis Report

https://marketpublishers.com/r/2207B730D64EN.html

Date: September 2017

Pages: 117

Price: US\$ 3,085.00 (Single User License)

ID: 2207B730D64EN

Abstracts

The global Ice Hockey Shoulder Pads market is valued at XX million USD in 2016 and is expected to reach XX million USD by the end of 2017, growing at a CAGR of XX% between 2016 and 2022.

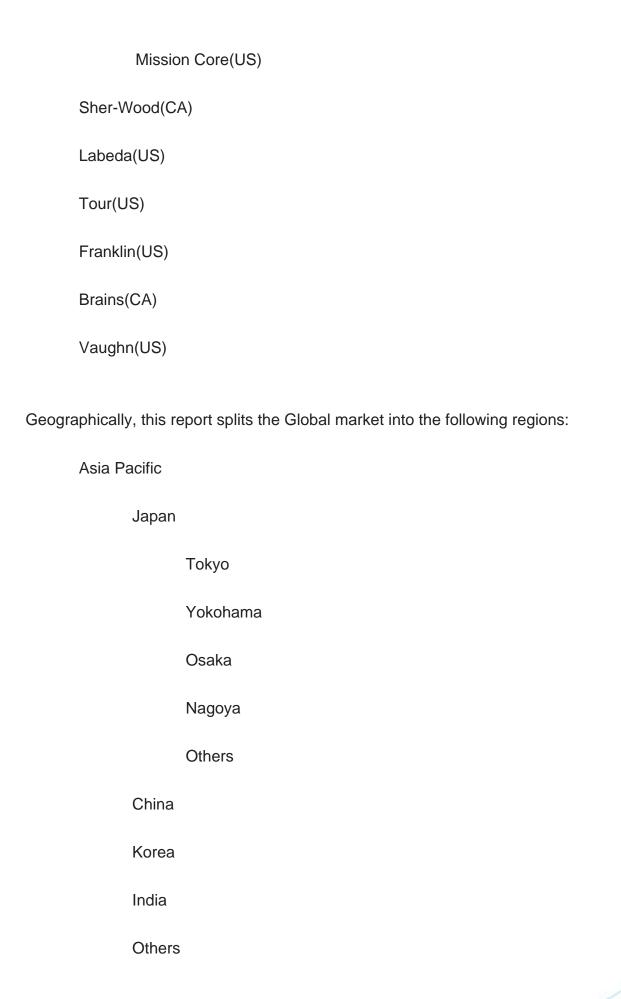
Japan plays an important role in global market, with market size of xx million USD in 2016 and will be xx million USD in 2017, with a CAGR of xx%.

This report, with focus on top players in the global and Japan, studies the Ice Hockey Shoulder Pads market's development status and future trend in the global and Japan. It splits Ice Hockey Shoulder Pads market by type and by applications to fully and deeply research and reveal market profile and prospect.

The major players include

Warrior(US)
CCM(US)
Bauer(US)
STX(US)
Easton(US)
Tackla(FI)

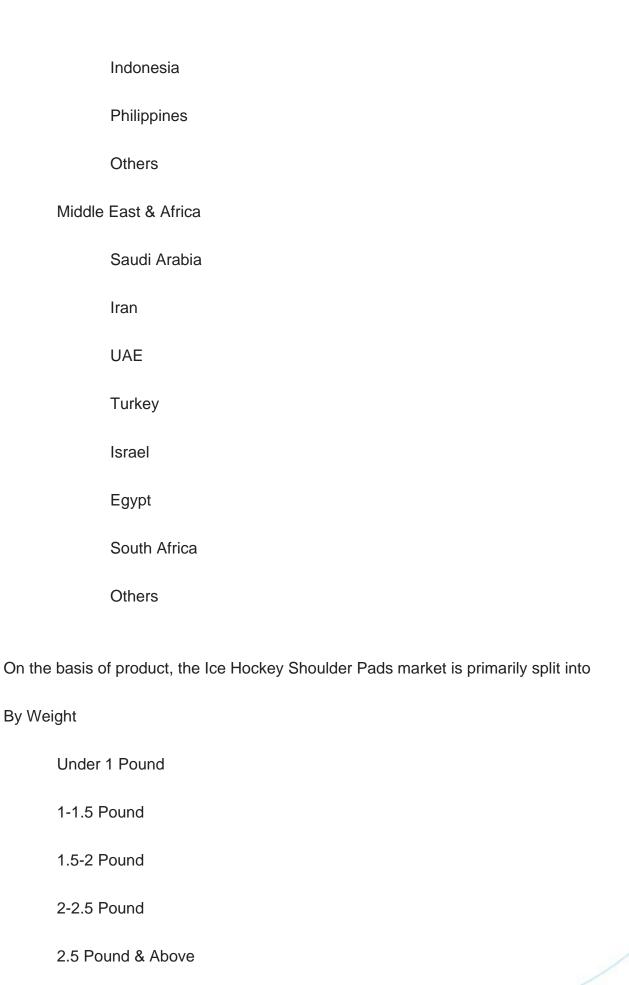






Europe France Germany United Kingdom Italy Russia Others North America **United States** Canada Latin America Brazil Mexico Others Southeast Asia Singapore Malaysia Vietnam Myanmar Thailand

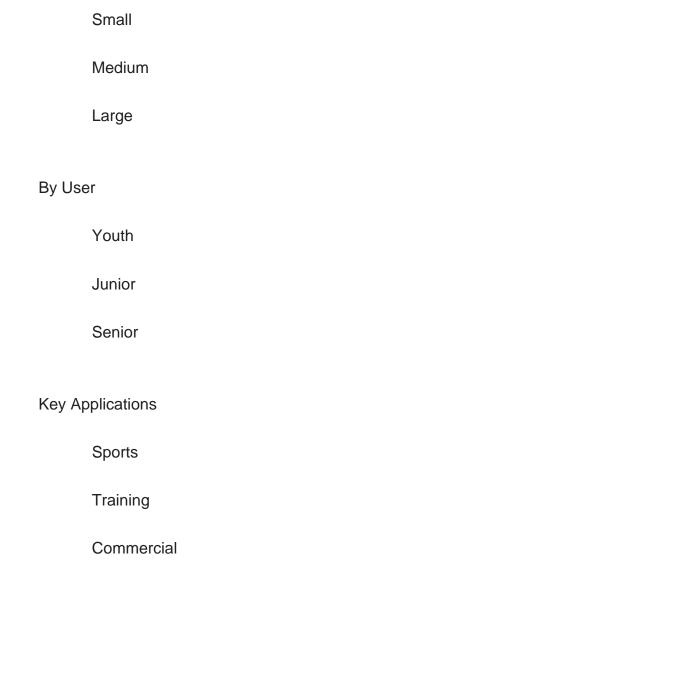






X-Small

By Size





Contents

1 ICE HOCKEY SHOULDER PADS OVERVIEW

- 1.1 Product Overview and Scope of Ice Hockey Shoulder Pads
- 1.2 Global and Japan Ice Hockey Shoulder Pads Market by Applications/End Users
- 1.2.1 Japan Ice Hockey Shoulder Pads Sales (K Pcs) and Market Share Comparison by Applications (2012-2017)
- 1.2.1.1 Japan Ice Hockey Shoulder Pads Sales (K Pcs) and Market Share by Applications (2012-2017)
- 1.2.1.2 Japan Ice Hockey Shoulder Pads Sales Growth Rate (%) by Applications (2012-2017)
 - 1.2.1.3 Market Drivers and Opportunities
- 1.2.2 Japan Ice Hockey Shoulder Pads Sales (K Pcs) and Market Share Comparison by Applications (2012-2017)
 - 1.2.3 Global Ice Hockey Shoulder Pads Sales by Application (2012-2017)
- 1.2.3.1 Global Ice Hockey Shoulder Pads Sales (K Pcs) and Market Share by Applications (2012-2017)
- 1.2.3.2 Global Ice Hockey Shoulder Pads Sales Growth Rate (%) by Applications (2012-2017)
 - 1.2.3.3 Market Drivers and Opportunities
- 1.2.4 Global Ice Hockey Shoulder Pads Sales (K Pcs) and Market Share Comparison by Applications (2012-2017)
 - 1.2.5 Sports
 - 1.2.6 Training
 - 1.2.7 Commercial
- 1.3 Global and Japan Market Size (Sales and Revenue) of Ice Hockey Shoulder Pads (2012-2017)
- 1.3.1 Japan Market Size (Sales and Revenue) of Ice Hockey Shoulder Pads (2012-2017)
- 1.3.1.1 Japan Ice Hockey Shoulder Pads Sales (K Pcs) and Growth Rate (%) (2012-2017)
- 1.3.1.2 Japan Ice Hockey Shoulder Pads Revenue (Million USD) and Growth Rate (2012-2017)
- 1.3.2 Global Market Size (Sales and Revenue) of Ice Hockey Shoulder Pads (2012-2017)
- 1.3.2.1 Global Ice Hockey Shoulder Pads Sales (K Pcs) and Growth Rate (%) (2012-2017)
 - 1.3.2.2 Global Ice Hockey Shoulder Pads Revenue (Million USD) and Growth Rate



(2012-2017)

- 1.4 Global and Japan Classification of Ice Hockey Shoulder Pads by Weight
- 1.4.1 Japan Ice Hockey Shoulder Pads Sales (K Pcs) and Market Share by Weight (2012-2017)
- 1.4.2 Global Ice Hockey Shoulder Pads Sales (K Pcs) and Market Share by Weight (2012-2017)
- 1.4.3 Japan Ice Hockey Shoulder Pads Revenue (Million USD) and Market Share by Weight (2012-2017)
- 1.4.4 Global Ice Hockey Shoulder Pads Revenue (Million USD) and Market Share by Weight (2012-2017)
 - 1.4.5 Japan Ice Hockey Shoulder Pads Price (USD/Pcs) by Weight (2012-2017)
 - 1.4.6 Global Ice Hockey Shoulder Pads Price (USD/Pcs) by Weight (2012-2017)
 - 1.4.7 Japan Ice Hockey Shoulder Pads Sales Growth Rate (%) by Weight (2012-2017)
 - 1.4.8 Global Ice Hockey Shoulder Pads Sales Growth Rate (%) by Weight (2012-2017)
 - 1.4.9 Under 1 Pound
 - 1.4.10 1-1.5 Pound
 - 1.4.11 1.5-2 Pound
 - 1.4.12 2-2.5 Pound
 - 1.4.13 2.5 Pound & Above
- 1.5 Global and Japan Classification of Ice Hockey Shoulder Pads by Size
- 1.5.1 Japan Ice Hockey Shoulder Pads Sales (K Pcs) and Market Share by Size (2012-2017)
- 1.5.2 Global Ice Hockey Shoulder Pads Sales (K Pcs) and Market Share by Size (2012-2017)
- 1.5.3 Japan Ice Hockey Shoulder Pads Revenue (Million USD) and Market Share by Size (2012-2017)
- 1.5.4 Global Ice Hockey Shoulder Pads Revenue (Million USD) and Market Share by Size (2012-2017)
 - 1.5.5 Japan Ice Hockey Shoulder Pads Price (USD/Pcs) by Size (2012-2017)
 - 1.5.6 Global Ice Hockey Shoulder Pads Price (USD/Pcs) by Size (2012-2017)
- 1.5.7 Japan Ice Hockey Shoulder Pads Sales Growth Rate (%) by Size (2012-2017)
- 1.5.8 Global Ice Hockey Shoulder Pads Sales Growth Rate (%) by Size (2012-2017)
- 1.5.9 X-Small
- 1.5.10 Small
- 1.5.11 Medium
- 1.5.12 Large
- 1.6 Global and Japan Classification of Ice Hockey Shoulder Pads by User
- 1.6.1 Japan Ice Hockey Shoulder Pads Sales (K Pcs) and Market Share by User (2012-2017)



- 1.6.2 Global Ice Hockey Shoulder Pads Sales (K Pcs) and Market Share by User (2012-2017)
- 1.6.3 Japan Ice Hockey Shoulder Pads Revenue (Million USD) and Market Share by User (2012-2017)
- 1.6.4 Global Ice Hockey Shoulder Pads Revenue (Million USD) and Market Share by User (2012-2017)
 - 1.6.5 Japan Ice Hockey Shoulder Pads Price (USD/Pcs) by User (2012-2017)
 - 1.6.6 Global Ice Hockey Shoulder Pads Price (USD/Pcs) by User (2012-2017)
 - 1.6.7 Japan Ice Hockey Shoulder Pads Sales Growth Rate (%) by User (2012-2017)
 - 1.6.8 Global Ice Hockey Shoulder Pads Sales Growth Rate (%) by User (2012-2017)
 - 1.6.9 Youth
 - 1.6.10 Junior
 - 1.6.11 Senior

2 GLOBAL AND JAPAN ICE HOCKEY SHOULDER PADS MARKET COMPETITION BY PLAYERS/MANUFACTURERS

- 2.1 Japan Ice Hockey Shoulder Pads Market Competition by Players/Manufacturers
- 2.1.1 Japan Ice Hockey Shoulder Pads Sales and Market Share of Key Players/Manufacturers (2012-2017)
- 2.1.2 Japan Ice Hockey Shoulder Pads Revenue and Share by Players/Manufacturers (2012-2017)
- 2.1.3 Japan Ice Hockey Shoulder Pads Average Price (USD/Pcs) by Players/Manufacturers (2012-2017)
 - 2.1.4 Japan Ice Hockey Shoulder Pads Market Competitive Situation and Trends
 - 2.1.4.1 Japan Ice Hockey Shoulder Pads Market Concentration Rate
- 2.1.4.2 Japan Ice Hockey Shoulder Pads Market Share of Top 3 and Top 5 Players/Manufacturers
 - 2.1.4.3 Mergers & Acquisitions, Expansion in Japan Market
- 2.1.5 Japan Players/Manufacturers Ice Hockey Shoulder Pads Manufacturing Base Distribution, Sales Area, Product Types
- 2.2 Global Ice Hockey Shoulder Pads Market Competition by Players/Manufacturers
- 2.2.1 Global Ice Hockey Shoulder Pads Sales and Market Share of Key Players/Manufacturers (2012-2017)
- 2.2.2 Global Ice Hockey Shoulder Pads Revenue and Share by Players/Manufacturers (2012-2017)
- 2.2.3 Global Ice Hockey Shoulder Pads Average Price (USD/Pcs) by Players/Manufacturers (2012-2017)
- 2.2.4 Global Ice Hockey Shoulder Pads Market Competitive Situation and Trends



- 2.2.4.1 Global Ice Hockey Shoulder Pads Market Concentration Rate
- 2.2.4.2 Global Ice Hockey Shoulder Pads Market Share of Top 3 and Top 5 Players/Manufacturers
 - 2.2.4.3 Mergers & Acquisitions, Expansion in Global Market
- 2.2.5 Global Players/Manufacturers Ice Hockey Shoulder Pads Manufacturing Base Distribution, Sales Area, Product Types

3 GLOBAL AND JAPAN ICE HOCKEY SHOULDER PADS SALES AND REVENUE BY REGIONS (2012-2017)

- 3.1 Asia Pacific Ice Hockey Shoulder Pads Sales and Revenue by Regions (2012-2017)
 - 3.1.1 Japan Ice Hockey Shoulder Pads Sales and Revenue (2012-2017)
- 3.1.1.1 Japan Ice Hockey Shoulder Pads Sales (K Pcs) and Market Share (2012-2017)
- 3.1.1.2 Japan Ice Hockey Shoulder Pads Revenue (Million USD) and Market Share (2012-2017)
 - 3.1.1.3 Japan Ice Hockey Shoulder Pads Price (USD/Pcs)(2012-2017)
 - 3.1.2 China Ice Hockey Shoulder Pads Sales and Revenue (2012-2017)
- 3.1.2.1 China Ice Hockey Shoulder Pads Sales (K Pcs) and Market Share (2012-2017)
- 3.1.2.2 China Ice Hockey Shoulder Pads Revenue (Million USD) and Market Share (2012-2017)
 - 3.1.2.3 China Ice Hockey Shoulder Pads Price (USD/Pcs)(2012-2017)
- 3.1.3 Korea Ice Hockey Shoulder Pads Sales and Revenue (2012-2017)
- 3.1.3.1 Korea Ice Hockey Shoulder Pads Sales (K Pcs) and Market Share (2012-2017)
- 3.1.3.2 Korea Ice Hockey Shoulder Pads Revenue (Million USD) and Market Share (2012-2017)
 - 3.1.3.3 Korea Ice Hockey Shoulder Pads Price (USD/Pcs)(2012-2017)
 - 3.1.4 India Ice Hockey Shoulder Pads Sales and Revenue (2012-2017)
 - 3.1.4.1 India Ice Hockey Shoulder Pads Sales (K Pcs) and Market Share (2012-2017)
- 3.1.4.2 India Ice Hockey Shoulder Pads Revenue (Million USD) and Market Share (2012-2017)
 - 3.1.4.3 India Ice Hockey Shoulder Pads Price (USD/Pcs)(2012-2017)
 - 3.1.5 Others Ice Hockey Shoulder Pads Sales and Revenue (2012-2017)
- 3.1.5.1 Others Ice Hockey Shoulder Pads Sales (K Pcs) and Market Share (2012-2017)
- 3.1.5.2 Others Ice Hockey Shoulder Pads Revenue (Million USD) and Market Share (2012-2017)



- 3.1.5.3 Others Ice Hockey Shoulder Pads Price (USD/Pcs)(2012-2017)
- 3.2 Europe Ice Hockey Shoulder Pads Sales and Revenue by Regions (2012-2017)
 - 3.2.1 France Ice Hockey Shoulder Pads Sales and Revenue (2012-2017)
- 3.2.1.1 France Ice Hockey Shoulder Pads Sales (K Pcs) and Market Share (2012-2017)
- 3.2.1.2 France Ice Hockey Shoulder Pads Revenue (Million USD) and Market Share (2012-2017)
 - 3.2.1.3 France Ice Hockey Shoulder Pads Price (USD/Pcs)(2012-2017)
- 3.2.2 Germany Ice Hockey Shoulder Pads Sales and Revenue (2012-2017)
- 3.2.2.1 Germany Ice Hockey Shoulder Pads Sales (K Pcs) and Market Share (2012-2017)
- 3.2.2.2 Germany Ice Hockey Shoulder Pads Revenue (Million USD) and Market Share (2012-2017)
 - 3.2.2.3 Germany Ice Hockey Shoulder Pads Price (USD/Pcs)(2012-2017)
- 3.2.3 United Kingdom Ice Hockey Shoulder Pads Sales and Revenue (2012-2017)
- 3.2.3.1 United Kingdom Ice Hockey Shoulder Pads Sales (K Pcs) and Market Share (2012-2017)
- 3.2.3.2 United Kingdom Ice Hockey Shoulder Pads Revenue (Million USD) and Market Share (2012-2017)
 - 3.2.3.3 United Kingdom Ice Hockey Shoulder Pads Price (USD/Pcs)(2012-2017)
 - 3.2.4 Italy Ice Hockey Shoulder Pads Sales and Revenue (2012-2017)
 - 3.2.4.1 Italy Ice Hockey Shoulder Pads Sales (K Pcs) and Market Share (2012-2017)
- 3.2.4.2 Italy Ice Hockey Shoulder Pads Revenue (Million USD) and Market Share (2012-2017)
 - 3.2.4.3 Italy Ice Hockey Shoulder Pads Price (USD/Pcs)(2012-2017)
 - 3.2.5 Russia Ice Hockey Shoulder Pads Sales and Revenue (2012-2017)
- 3.2.5.1 Russia Ice Hockey Shoulder Pads Sales (K Pcs) and Market Share (2012-2017)
- 3.2.5.2 Russia Ice Hockey Shoulder Pads Revenue (Million USD) and Market Share (2012-2017)
 - 3.2.5.3 Russia Ice Hockey Shoulder Pads Price (USD/Pcs)(2012-2017)
- 3.2.6 Others Ice Hockey Shoulder Pads Sales and Revenue (2012-2017)
- 3.2.6.1 Others Ice Hockey Shoulder Pads Sales (K Pcs) and Market Share (2012-2017)
- 3.2.6.2 Others Ice Hockey Shoulder Pads Revenue (Million USD) and Market Share (2012-2017)
 - 3.2.6.3 Others Ice Hockey Shoulder Pads Price (USD/Pcs)(2012-2017)
- 3.3 North America Ice Hockey Shoulder Pads Sales and Revenue by Regions (2012-2017)



- 3.3.1 United States Ice Hockey Shoulder Pads Sales and Revenue (2012-2017)
- 3.3.1.1 United States Ice Hockey Shoulder Pads Sales (K Pcs) and Market Share (2012-2017)
- 3.3.1.2 United States Ice Hockey Shoulder Pads Revenue (Million USD) and Market Share (2012-2017)
 - 3.3.1.3 United States Ice Hockey Shoulder Pads Price (USD/Pcs)(2012-2017)
 - 3.3.2 Canada Ice Hockey Shoulder Pads Sales and Revenue (2012-2017)
- 3.3.2.1 Canada Ice Hockey Shoulder Pads Sales (K Pcs) and Market Share (2012-2017)
- 3.3.2.2 Canada Ice Hockey Shoulder Pads Revenue (Million USD) and Market Share (2012-2017)
 - 3.3.2.3 Canada Ice Hockey Shoulder Pads Price (USD/Pcs)(2012-2017)
- 3.4 Latin America Ice Hockey Shoulder Pads Sales and Revenue by Regions (2012-2017)
 - 3.4.1 Brazil Ice Hockey Shoulder Pads Sales and Revenue (2012-2017)
- 3.4.1.1 Brazil Ice Hockey Shoulder Pads Sales (K Pcs) and Market Share (2012-2017)
- 3.4.1.2 Brazil Ice Hockey Shoulder Pads Revenue (Million USD) and Market Share (2012-2017)
 - 3.4.1.3 Brazil Ice Hockey Shoulder Pads Price (USD/Pcs)(2012-2017)
 - 3.4.2 Mexico Ice Hockey Shoulder Pads Sales and Revenue (2012-2017)
- 3.4.2.1 Mexico Ice Hockey Shoulder Pads Sales (K Pcs) and Market Share (2012-2017)
- 3.4.2.2 Mexico Ice Hockey Shoulder Pads Revenue (Million USD) and Market Share (2012-2017)
 - 3.4.2.3 Mexico Ice Hockey Shoulder Pads Price (USD/Pcs)(2012-2017)
- 3.4.3 Others Ice Hockey Shoulder Pads Sales and Revenue (2012-2017)
- 3.4.3.1 Others Ice Hockey Shoulder Pads Sales (K Pcs) and Market Share (2012-2017)
- 3.4.3.2 Others Ice Hockey Shoulder Pads Revenue (Million USD) and Market Share (2012-2017)
 - 3.4.3.3 Others Ice Hockey Shoulder Pads Price (USD/Pcs)(2012-2017)
- 3.5 Southeast Asia Ice Hockey Shoulder Pads Sales and Revenue by Regions (2012-2017)
 - 3.5.1 Singapore Ice Hockey Shoulder Pads Sales and Revenue (2012-2017)
- 3.5.1.1 Singapore Ice Hockey Shoulder Pads Sales (K Pcs) and Market Share (2012-2017)
- 3.5.1.2 Singapore Ice Hockey Shoulder Pads Revenue (Million USD) and Market Share (2012-2017)



- 3.5.1.3 Singapore Ice Hockey Shoulder Pads Price (USD/Pcs)(2012-2017)
- 3.5.2 Malaysia Ice Hockey Shoulder Pads Sales and Revenue (2012-2017)
- 3.5.2.1 Malaysia Ice Hockey Shoulder Pads Sales (K Pcs) and Market Share (2012-2017)
- 3.5.2.2 Malaysia Ice Hockey Shoulder Pads Revenue (Million USD) and Market Share (2012-2017)
 - 3.5.2.3 Malaysia Ice Hockey Shoulder Pads Price (USD/Pcs)(2012-2017)
 - 3.5.3 Vietnam Ice Hockey Shoulder Pads Sales and Revenue (2012-2017)
- 3.5.3.1 Vietnam Ice Hockey Shoulder Pads Sales (K Pcs) and Market Share (2012-2017)
- 3.5.3.2 Vietnam Ice Hockey Shoulder Pads Revenue (Million USD) and Market Share (2012-2017)
 - 3.5.3.3 Vietnam Ice Hockey Shoulder Pads Price (USD/Pcs)(2012-2017)
- 3.5.4 Myanmar Ice Hockey Shoulder Pads Sales and Revenue (2012-2017)
- 3.5.4.1 Myanmar Ice Hockey Shoulder Pads Sales (K Pcs) and Market Share (2012-2017)
- 3.5.4.2 Myanmar Ice Hockey Shoulder Pads Revenue (Million USD) and Market Share (2012-2017)
 - 3.5.4.3 Myanmar Ice Hockey Shoulder Pads Price (USD/Pcs)(2012-2017)
 - 3.5.5 Thailand Ice Hockey Shoulder Pads Sales and Revenue (2012-2017)
- 3.5.5.1 Thailand Ice Hockey Shoulder Pads Sales (K Pcs) and Market Share (2012-2017)
- 3.5.5.2 Thailand Ice Hockey Shoulder Pads Revenue (Million USD) and Market Share (2012-2017)
 - 3.5.5.3 Thailand Ice Hockey Shoulder Pads Price (USD/Pcs)(2012-2017)
 - 3.5.6 Indonesia Ice Hockey Shoulder Pads Sales and Revenue (2012-2017)
- 3.5.6.1 Indonesia Ice Hockey Shoulder Pads Sales (K Pcs) and Market Share (2012-2017)
- 3.5.6.2 Indonesia Ice Hockey Shoulder Pads Revenue (Million USD) and Market Share (2012-2017)
 - 3.5.6.3 Indonesia Ice Hockey Shoulder Pads Price (USD/Pcs)(2012-2017)
 - 3.5.7 Philippines Ice Hockey Shoulder Pads Sales and Revenue (2012-2017)
- 3.5.7.1 Philippines Ice Hockey Shoulder Pads Sales (K Pcs) and Market Share (2012-2017)
- 3.5.7.2 Philippines Ice Hockey Shoulder Pads Revenue (Million USD) and Market Share (2012-2017)
 - 3.5.7.3 Philippines Ice Hockey Shoulder Pads Price (USD/Pcs)(2012-2017)
- 3.5.8 Others Ice Hockey Shoulder Pads Sales and Revenue (2012-2017)
- 3.5.8.1 Others Ice Hockey Shoulder Pads Sales (K Pcs) and Market Share



- (2012-2017)
- 3.5.8.2 Others Ice Hockey Shoulder Pads Revenue (Million USD) and Market Share (2012-2017)
 - 3.5.8.3 Others Ice Hockey Shoulder Pads Price (USD/Pcs)(2012-2017)
- 3.6 Middle East & Africa Ice Hockey Shoulder Pads Sales and Revenue by Regions (2012-2017)
 - 3.6.1 Saudi Arabia Ice Hockey Shoulder Pads Sales and Revenue (2012-2017)
- 3.6.1.1 Saudi Arabia Ice Hockey Shoulder Pads Sales (K Pcs) and Market Share (2012-2017)
- 3.6.1.2 Saudi Arabia Ice Hockey Shoulder Pads Revenue (Million USD) and Market Share (2012-2017)
 - 3.6.1.3 Saudi Arabia Ice Hockey Shoulder Pads Price (USD/Pcs)(2012-2017)
 - 3.6.2 Iran Ice Hockey Shoulder Pads Sales and Revenue (2012-2017)
 - 3.6.2.1 Iran Ice Hockey Shoulder Pads Sales (K Pcs) and Market Share (2012-2017)
- 3.6.2.2 Iran Ice Hockey Shoulder Pads Revenue (Million USD) and Market Share (2012-2017)
 - 3.6.2.3 Iran Ice Hockey Shoulder Pads Price (USD/Pcs)(2012-2017)
 - 3.6.3 UAE Ice Hockey Shoulder Pads Sales and Revenue (2012-2017)
 - 3.6.3.1 UAE Ice Hockey Shoulder Pads Sales (K Pcs) and Market Share (2012-2017)
- 3.6.3.2 UAE Ice Hockey Shoulder Pads Revenue (Million USD) and Market Share (2012-2017)
 - 3.6.3.3 UAE Ice Hockey Shoulder Pads Price (USD/Pcs)(2012-2017)
 - 3.6.4 Turkey Ice Hockey Shoulder Pads Sales and Revenue (2012-2017)
- 3.6.4.1 Turkey Ice Hockey Shoulder Pads Sales (K Pcs) and Market Share (2012-2017)
- 3.6.4.2 Turkey Ice Hockey Shoulder Pads Revenue (Million USD) and Market Share (2012-2017)
 - 3.6.4.3 Turkey Ice Hockey Shoulder Pads Price (USD/Pcs)(2012-2017)
- 3.6.5 Israel Ice Hockey Shoulder Pads Sales and Revenue (2012-2017)
- 3.6.5.1 Israel Ice Hockey Shoulder Pads Sales (K Pcs) and Market Share (2012-2017)
- 3.6.5.2 Israel Ice Hockey Shoulder Pads Revenue (Million USD) and Market Share (2012-2017)
 - 3.6.5.3 Israel Ice Hockey Shoulder Pads Price (USD/Pcs)(2012-2017)
 - 3.6.6 Egypt Ice Hockey Shoulder Pads Sales and Revenue (2012-2017)
- 3.6.6.1 Egypt Ice Hockey Shoulder Pads Sales (K Pcs) and Market Share (2012-2017)
- 3.6.6.2 Egypt Ice Hockey Shoulder Pads Revenue (Million USD) and Market Share (2012-2017)



- 3.6.6.3 Egypt Ice Hockey Shoulder Pads Price (USD/Pcs)(2012-2017)
- 3.6.7 South Africa Ice Hockey Shoulder Pads Sales and Revenue (2012-2017)
- 3.6.7.1 South Africa Ice Hockey Shoulder Pads Sales (K Pcs) and Market Share (2012-2017)
- 3.6.7.2 South Africa Ice Hockey Shoulder Pads Revenue (Million USD) and Market Share (2012-2017)
 - 3.6.7.3 South Africa Ice Hockey Shoulder Pads Price (USD/Pcs)(2012-2017)
 - 3.6.8 Others Ice Hockey Shoulder Pads Sales and Revenue (2012-2017)
- 3.6.8.1 Others Ice Hockey Shoulder Pads Sales (K Pcs) and Market Share (2012-2017)
- 3.6.8.2 Others Ice Hockey Shoulder Pads Revenue (Million USD) and Market Share (2012-2017)
 - 3.6.8.3 Others Ice Hockey Shoulder Pads Price (USD/Pcs)(2012-2017)

4 GLOBAL AND JAPAN ICE HOCKEY SHOULDER PADS PLAYERS/MANUFACTURERS PROFILES AND SALES DATA

- 4.1 Warrior(US)
 - 4.1.1 Company Basic Information, Manufacturing Base and Competitors
 - 4.1.2 Ice Hockey Shoulder Pads Product Category, Application and Specification
 - 4.1.2.1 Product A
 - 4.1.2.2 Product B
- 4.1.3 Warrior(US) Ice Hockey Shoulder Pads Sales (K Pcs), Revenue (Million USD), Price (USD/Pcs) and Gross Margin (%)(2012-2017)
 - 4.1.4 Main Business/Business Overview
- 4.2 CCM(US)
 - 4.2.1 Company Basic Information, Manufacturing Base and Competitors
 - 4.2.2 Ice Hockey Shoulder Pads Product Category, Application and Specification
 - 4.2.2.1 Product A
 - 4.2.2.2 Product B
- 4.2.3 CCM(US) Ice Hockey Shoulder Pads Sales (K Pcs), Revenue (Million USD), Price (USD/Pcs) and Gross Margin (%)(2012-2017)
 - 4.2.4 Main Business/Business Overview
- 4.3 Bauer(US)
- 4.3.1 Company Basic Information, Manufacturing Base and Competitors
- 4.3.2 Ice Hockey Shoulder Pads Product Category, Application and Specification
 - 4.3.2.1 Product A
 - 4.3.2.2 Product B
- 4.3.3 Bauer(US) Ice Hockey Shoulder Pads Sales (K Pcs), Revenue (Million USD),



Price (USD/Pcs) and Gross Margin (%)(2012-2017)

4.3.4 Main Business/Business Overview

4.4 STX(US)

- 4.4.1 Company Basic Information, Manufacturing Base and Competitors
- 4.4.2 Ice Hockey Shoulder Pads Product Category, Application and Specification
 - 4.4.2.1 Product A
 - 4.4.2.2 Product B
- 4.4.3 STX(US) Ice Hockey Shoulder Pads Sales (K Pcs), Revenue (Million USD), Price (USD/Pcs) and Gross Margin (%)(2012-2017)
- 4.4.4 Main Business/Business Overview
- 4.5 Easton(US)
 - 4.5.1 Company Basic Information, Manufacturing Base and Competitors
 - 4.5.2 Ice Hockey Shoulder Pads Product Category, Application and Specification
 - 4.5.2.1 Product A
 - 4.5.2.2 Product B
- 4.5.3 Easton(US) Ice Hockey Shoulder Pads Sales (K Pcs), Revenue (Million USD), Price (USD/Pcs) and Gross Margin (%)(2012-2017)
 - 4.5.4 Main Business/Business Overview
- 4.6 Tackla(FI)
 - 4.6.1 Company Basic Information, Manufacturing Base and Competitors
 - 4.6.2 Ice Hockey Shoulder Pads Product Category, Application and Specification
 - 4.6.2.1 Product A
 - 4.6.2.2 Product B
- 4.6.3 Tackla(FI) Ice Hockey Shoulder Pads Sales (K Pcs), Revenue (Million USD), Price (USD/Pcs) and Gross Margin (%)(2012-2017)
- 4.6.4 Main Business/Business Overview
- 4.7 Mission Core(US)
 - 4.7.1 Company Basic Information, Manufacturing Base and Competitors
 - 4.7.2 Ice Hockey Shoulder Pads Product Category, Application and Specification
 - 4.7.2.1 Product A
 - 4.7.2.2 Product B
- 4.7.3 Mission Core(US) Ice Hockey Shoulder Pads Sales (K Pcs), Revenue (Million USD), Price (USD/Pcs) and Gross Margin (%)(2012-2017)
 - 4.7.4 Main Business/Business Overview
- 4.8 Sher-Wood(CA)
 - 4.8.1 Company Basic Information, Manufacturing Base and Competitors
 - 4.8.2 Ice Hockey Shoulder Pads Product Category, Application and Specification
 - 4.8.2.1 Product A
 - 4.8.2.2 Product B



- 4.8.3 Sher-Wood(CA) Ice Hockey Shoulder Pads Sales (K Pcs), Revenue (Million
- USD), Price (USD/Pcs) and Gross Margin (%)(2012-2017)
 - 4.8.4 Main Business/Business Overview
- 4.9 Labeda(US)
 - 4.9.1 Company Basic Information, Manufacturing Base and Competitors
 - 4.9.2 Ice Hockey Shoulder Pads Product Category, Application and Specification
 - 4.9.2.1 Product A
 - 4.9.2.2 Product B
- 4.9.3 Labeda(US) Ice Hockey Shoulder Pads Sales (K Pcs), Revenue (Million USD), Price (USD/Pcs) and Gross Margin (%)(2012-2017)
- 4.9.4 Main Business/Business Overview
- 4.10 Tour(US)
 - 4.10.1 Company Basic Information, Manufacturing Base and Competitors
 - 4.10.2 Ice Hockey Shoulder Pads Product Category, Application and Specification
 - 4.10.2.1 Product A
 - 4.10.2.2 Product B
- 4.10.3 Tour(US) Ice Hockey Shoulder Pads Sales (K Pcs), Revenue (Million USD), Price (USD/Pcs) and Gross Margin (%)(2012-2017)
 - 4.10.4 Main Business/Business Overview
- 4.11 Franklin(US)
- 4.12 Brains(CA)
- 4.13 Vaughn(US)

5 ICE HOCKEY SHOULDER PADS MANUFACTURING COST ANALYSIS

- 5.1 Ice Hockey Shoulder Pads Key Raw Materials Analysis
 - 5.1.1 Key Raw Materials
 - 5.1.2 Price Trend of Key Raw Materials
 - 5.1.3 Key Suppliers of Raw Materials
 - 5.1.4 Market Concentration Rate of Raw Materials
- 5.2 Proportion of Manufacturing Cost Structure
 - 5.2.1 Raw Materials
 - 5.2.2 Labor Cost
 - 5.2.3 Manufacturing Expenses
- 5.3 Manufacturing Process Analysis of Ice Hockey Shoulder Pads

6 INDUSTRIAL CHAIN, SOURCING STRATEGY AND DOWNSTREAM BUYERS

6.1 Ice Hockey Shoulder Pads Industrial Chain Analysis



- 6.2 Upstream Raw Materials Sourcing
- 6.3 Raw Materials Sources of Ice Hockey Shoulder Pads Major Players/Manufacturers in 2016
- 6.4 Downstream Buyers

7 MARKETING STRATEGY ANALYSIS, DISTRIBUTORS/TRADERS

- 7.1 Marketing Channel
 - 7.1.1 Direct Marketing
 - 7.1.2 Indirect Marketing
 - 7.1.3 Marketing Channel Development Trend
- 7.2 Market Positioning
 - 7.2.1 Pricing Strategy
 - 7.2.2 Brand Strategy
 - 7.2.3 Target Client
- 7.3 Distributors/Traders List

8 MARKET EFFECT FACTORS ANALYSIS

- 8.1 Technology Progress/Risk
 - 8.1.1 Substitutes Threat
 - 8.1.2 Technology Progress in Related Industry
- 8.2 Consumer Needs/Customer Preference Change
- 8.3 Economic/Political Environmental Change

9 GLOBAL AND JAPAN ICE HOCKEY SHOULDER PADS MARKET SIZE (SALES AND REVENUE) FORECAST (2017-2022)

- 9.1 Global and Japan Ice Hockey Shoulder Pads Sales (K Pcs), Revenue (Million USD) Forecast (2017-2022)
- 9.2 Global and Japan Ice Hockey Shoulder Pads Sales (K Pcs) Forecast by Type (2017-2022)
 - 9.2.1 by Weight
 - 9.2.2 by Size
 - 9.2.3 by User
- 9.3 Global and Japan Ice Hockey Shoulder Pads Sales (K Pcs) Forecast by Application (2017-2022)
- 9.4 Global and Japan Ice Hockey Shoulder Pads Sales (K Pcs) Forecast by Regions (2017-2022)



10 RESEARCH FINDINGS AND CONCLUSION

11 METHODOLOGY AND DATA SOURCE

- 11.1 Methodology/Research Approach
 - 11.1.1 Research Programs/Design
 - 11.1.2 Market Size Estimation
 - 11.1.3 Market Breakdown and Data Triangulation
- 11.2 Data Source
 - 11.2.1 Secondary Sources
 - 11.2.2 Primary Sources
- 11.3 Disclaimer
- 11.4 Author List



List Of Tables

LIST OF TABLES AND FIGURES

Figure Product Picture of Ice Hockey Shoulder Pads

Table Japan Ice Hockey Shoulder Pads Sales (Million Units) Comparison by Applications (2012-2017)

Figure Japan Sales Market Share (%) of Ice Hockey Shoulder Pads by Applications in 2016

Table Global Ice Hockey Shoulder Pads Sales (Million Units) Comparison by Applications (2012-2017)

Figure Global Sales Market Share (%) of Ice Hockey Shoulder Pads by Applications in 2016

Figure Sports Examples

Table Key Downstream Customer in Sports

Figure Training Examples

Table Key Downstream Customer in Training

Figure Commercial Examples

Table Key Downstream Customer in Commercial

Figure Under 1 Pound Product Picture

Figure 1-1.5 Pound Product Picture

Figure 1.5-2 Pound Product Picture

Figure 2-2.5 Pound Product Picture

Figure 2.5 Pound & Above Product Picture

Figure X-Small Product Picture

Figure Small Product Picture

Figure Medium Product Picture

Figure Large Product Picture

Figure Youth Product Picture

Figure Junior Product Picture

Figure Senior Product Picture

Table Warrior(US) Basic Information List

Table Warrior(US) Ice Hockey Shoulder Pads Sales (K Pcs), Revenue (Million USD),

Price (USD/Pcs) and Gross Margin (%)(2012-2017)

Table Warrior(US) Ice Hockey Shoulder Pads Sales Growth Rate (%)(2012-2017)

Table Warrior(US) Ice Hockey Shoulder Pads Sales Market Share (%) in Japan (2012-2017)

Figure Warrior(US) Ice Hockey Shoulder Pads Revenue Market Share (%) in Japan (2012-2017)



Table CCM(US) Basic Information List

Table CCM(US) Ice Hockey Shoulder Pads Sales (K Pcs), Revenue (Million USD),

Price (USD/Pcs) and Gross Margin (%)(2012-2017)

Table CCM(US) Ice Hockey Shoulder Pads Sales Growth Rate (%)(2012-2017)

Table CCM(US) Ice Hockey Shoulder Pads Sales Market Share (%) in Japan (2012-2017)

Figure CCM(US) Ice Hockey Shoulder Pads Revenue Market Share (%) in Japan (2012-2017)

Table Bauer(US) Basic Information List

Table Bauer(US) Ice Hockey Shoulder Pads Sales (K Pcs), Revenue (Million USD),

Price (USD/Pcs) and Gross Margin (%)(2012-2017)

Table Bauer(US) Ice Hockey Shoulder Pads Sales Growth Rate (%)(2012-2017)

Table Bauer(US) Ice Hockey Shoulder Pads Sales Market Share (%) in Japan (2012-2017)

Figure Bauer(US) Ice Hockey Shoulder Pads Revenue Market Share (%) in Japan (2012-2017)

Table STX(US) Basic Information List

Table STX(US) Ice Hockey Shoulder Pads Sales (K Pcs), Revenue (Million USD), Price (USD/Pcs) and Gross Margin (%)(2012-2017)

Table STX(US) Ice Hockey Shoulder Pads Sales Growth Rate (%)(2012-2017)

Table STX(US) Ice Hockey Shoulder Pads Sales Market Share (%) in Japan (2012-2017)

Figure STX(US) Ice Hockey Shoulder Pads Revenue Market Share (%) in Japan (2012-2017)

Table Easton(US) Basic Information List

Table Easton(US) Ice Hockey Shoulder Pads Sales (K Pcs), Revenue (Million USD), Price (USD/Pcs) and Gross Margin (%)(2012-2017)

Table Easton(US) Ice Hockey Shoulder Pads Sales Growth Rate (%)(2012-2017)

Table Easton(US) Ice Hockey Shoulder Pads Sales Market Share (%) in Japan (2012-2017)

Figure Easton(US) Ice Hockey Shoulder Pads Revenue Market Share (%) in Japan (2012-2017)

Table Tackla(FI) Basic Information List

Table Tackla(FI) Ice Hockey Shoulder Pads Sales (K Pcs), Revenue (Million USD),

Price (USD/Pcs) and Gross Margin (%)(2012-2017)

Table Tackla(FI) Ice Hockey Shoulder Pads Sales Growth Rate (%)(2012-2017)

Table Tackla(FI) Ice Hockey Shoulder Pads Sales Market Share (%) in Japan (2012-2017)

Figure Tackla(FI) Ice Hockey Shoulder Pads Revenue Market Share (%) in Japan



(2012-2017)

Table Mission Core(US) Basic Information List

Table Mission Core(US) Ice Hockey Shoulder Pads Sales (K Pcs), Revenue (Million USD), Price (USD/Pcs) and Gross Margin (%)(2012-2017)

Table Mission Core(US) Ice Hockey Shoulder Pads Sales Growth Rate (%)(2012-2017) Table Mission Core(US) Ice Hockey Shoulder Pads Sales Market Share (%) in Japan

(2012-2017)

Figure Mission Core(US) Ice Hockey Shoulder Pads Revenue Market Share (%) in Japan (2012-2017)

Table Sher-Wood(CA) Basic Information List

Table Sher-Wood(CA) Ice Hockey Shoulder Pads Sales (K Pcs), Revenue (Million USD), Price (USD/Pcs) and Gross Margin (%)(2012-2017)

Table Sher-Wood(CA) Ice Hockey Shoulder Pads Sales Growth Rate (%)(2012-2017)

Table Sher-Wood(CA) Ice Hockey Shoulder Pads Sales Market Share (%) in Japan (2012-2017)

Figure Sher-Wood(CA) Ice Hockey Shoulder Pads Revenue Market Share (%) in Japan (2012-2017)

Table Labeda(US) Basic Information List

Table Labeda(US) Ice Hockey Shoulder Pads Sales (K Pcs), Revenue (Million USD), Price (USD/Pcs) and Gross Margin (%)(2012-2017)

Table Labeda(US) Ice Hockey Shoulder Pads Sales Growth Rate (%)(2012-2017)

Table Labeda(US) Ice Hockey Shoulder Pads Sales Market Share (%) in Japan (2012-2017)

Figure Labeda(US) Ice Hockey Shoulder Pads Revenue Market Share (%) in Japan (2012-2017)

Table Tour(US) Basic Information List

Table Tour(US) Ice Hockey Shoulder Pads Sales (K Pcs), Revenue (Million USD), Price (USD/Pcs) and Gross Margin (%)(2012-2017)

Table Tour(US) Ice Hockey Shoulder Pads Sales Growth Rate (%)(2012-2017)

Table Tour(US) Ice Hockey Shoulder Pads Sales Market Share (%) in Japan (2012-2017)

Figure Tour(US) Ice Hockey Shoulder Pads Revenue Market Share (%) in Japan (2012-2017)

Table Franklin(US) Basic Information List

Table Brains(CA) Basic Information List

Table Vaughn(US) Basic Information List

Table Production Base and Market Concentration Rate of Raw Material

Figure Price Trend of Key Raw Materials

Table Key Suppliers of Raw Materials



Figure Manufacturing Cost Structure of Ice Hockey Shoulder Pads

Figure Manufacturing Process Analysis of Ice Hockey Shoulder Pads

Figure Ice Hockey Shoulder Pads Industrial Chain Analysis

Table Raw Materials Sources of Ice Hockey Shoulder Pads Major

Players/Manufacturers in 2016

Table Major Buyers of Ice Hockey Shoulder Pads

Table Distributors/Traders List

Figure Japan Ice Hockey Shoulder Pads Sales (K Pcs) and Growth Rate (%) Forecast (2017-2022)

Figure Japan Ice Hockey Shoulder Pads Revenue (Million USD) and Growth Rate Forecast (2017-2022)

Figure Japan Ice Hockey Shoulder Pads Price (USD/Pcs) Trend Forecast (2017-2022)

Figure Global Ice Hockey Shoulder Pads Sales (K Pcs) and Growth Rate (%) Forecast (2017-2022)

Figure Global Ice Hockey Shoulder Pads Revenue (Million USD) and Growth Rate Forecast (2017-2022)

Figure Global Ice Hockey Shoulder Pads Price (USD/Pcs) Trend Forecast (2017-2022)

Table Japan Ice Hockey Shoulder Pads Sales (K Pcs) Forecast by Type (2017-2022)

Table Global Ice Hockey Shoulder Pads Sales (K Pcs) Forecast by Type (2017-2022)

Figure Japan Ice Hockey Shoulder Pads Sales (K Pcs) Forecast by Type (2017-2022)

Figure Global Ice Hockey Shoulder Pads Sales (K Pcs) Forecast by Type (2017-2022)

Figure Japan Ice Hockey Shoulder Pads Sales Volume Market Share Forecast by Type in 2017

Figure Global Ice Hockey Shoulder Pads Sales Volume Market Share Forecast by Type in 2017

Table Japan Ice Hockey Shoulder Pads Sales (K Pcs) Forecast by Application (2017-2022)

Figure Japan Ice Hockey Shoulder Pads Sales Volume Market Share Forecast by Application (2017-2022)

Figure Japan Ice Hockey Shoulder Pads Sales Volume Market Share Forecast by Application in 2017

Table Global Ice Hockey Shoulder Pads Sales (K Pcs) Forecast by Application (2017-2022)

Figure Global Ice Hockey Shoulder Pads Sales Volume Market Share Forecast by Application (2017-2022)

Figure Global Ice Hockey Shoulder Pads Sales Volume Market Share Forecast by Application in 2017

Table Japan Ice Hockey Shoulder Pads Sales (K Pcs) Forecast by Regions (2017-2022)



Table Japan Ice Hockey Shoulder Pads Sales Volume Share Forecast by Regions (2017-2022)

Figure Japan Ice Hockey Shoulder Pads Sales Volume Share Forecast by Regions (2017-2022)

Table Global Ice Hockey Shoulder Pads Sales (K Pcs) Forecast by Regions (2017-2022)

Table Global Ice Hockey Shoulder Pads Sales Volume Share Forecast by Regions (2017-2022)

Figure Global Ice Hockey Shoulder Pads Sales Volume Share Forecast by Regions (2017-2022)

Table Research Programs/Design for This Report

Figure Bottom-up and Top-down Approaches for This Report

Figure Data Triangulation

Table Key Data Information from Secondary Sources

Table Key Data Information from Primary Sources



I would like to order

Product name: 2017-2022 Global and Japan Ice Hockey Shoulder Pads Market Analysis Report

Product link: https://marketpublishers.com/r/2207B730D64EN.html

Price: US\$ 3,085.00 (Single User License / Electronic Delivery)

If you want to order Corporate License or Hard Copy, please, contact our Customer

Service:

info@marketpublishers.com

Payment

To pay by Credit Card (Visa, MasterCard, American Express, PayPal), please, click button on product page https://marketpublishers.com/r/2207B730D64EN.html

To pay by Wire Transfer, please, fill in your contact details in the form below:

First name:	
Last name:	
Email:	
Company:	
Address:	
City:	
Zip code:	
Country:	
Tel:	
Fax:	
Your message:	
	**All fields are required
	Custumer signature

Please, note that by ordering from marketpublishers.com you are agreeing to our Terms & Conditions at https://marketpublishers.com/docs/terms.html

To place an order via fax simply print this form, fill in the information below and fax the completed form to +44 20 7900 3970