

North America Clinical Trials Market 2022-2031 by Product Category (Drugs, Devices, Procedures), Phase (I, II, III, IV), Design (Interventional, Observational, Expanded Access), Service Type (Site Identification, Lab Services, Supply & Logistic, Decentralized Services), Indication (Oncology, Infectious Diseases, Cardiology, Obesity, Diabetes, Neurology), End User, and Country: Trend Forecast and Growth Opportunity

https://marketpublishers.com/r/NBE7C615DDD8EN.html

Date: April 2023

Pages: 178

Price: US\$ 2,720.00 (Single User License)

ID: NBE7C615DDD8EN

Abstracts

North America clinical trials market is projected to grow by 7.1% annually in the forecast period and reach \$39,268.7 million by 2031, driven by the increasing number of clinical trials and increase in demand for novel therapies, rising prevalence on chronic diseases such as cancer and diabetes, the outbreak of tropical and infectious diseases such as COVID-19, and the increase in government initiatives and R&D investments.

Highlighted with 89 tables and 75 figures, this 178-page report "North America Clinical Trials Market 2022-2031 by Product Category (Drugs, Devices, Procedures), Phase (I, II, III, IV), Design (Interventional, Observational, Expanded Access), Service Type (Site Identification, Lab Services, Supply & Logistic, Decentralized Services), Indication (Oncology, Infectious Diseases, Cardiology, Obesity, Diabetes, Neurology), End User, and Country: Trend Forecast and Growth Opportunity" is based on a comprehensive research of the entire North America clinical trials market and all its sub-segments through extensively detailed classifications. Profound analysis and assessment are generated from premium primary and secondary information sources with inputs derived from industry professionals across the value chain. The report is based on studies on



2021-2022 and provides forecast from 2023 till 2031 with 2022 as the base year. (Please note: The report will be updated before delivery so that the latest historical year is the base year and the forecast covers at least 5 years over the base year.)

In-depth qualitative analyses include identification and investigation of the following aspects:

Market Structure

Growth Drivers

Restraints and Challenges

Emerging Product Trends & Market Opportunities

Porter's Fiver Forces

The trend and outlook of North America market is forecast in optimistic, balanced, and conservative view by taking into account of COVID-19 and Russia-Ukraine conflict. The balanced (most likely) projection is used to quantify North America clinical trials market in every aspect of the classification from perspectives of Product Category, Phase, Design, Service Type, Indication, End User, and Country.

Based on Product Category, the North America market is segmented into the following sub-markets with annual revenue (\$ mn) for 2022-2031 included in each section.

Trials of Drugs

Small Molecule Drugs

Vaccines

Cell & Gene Therapy

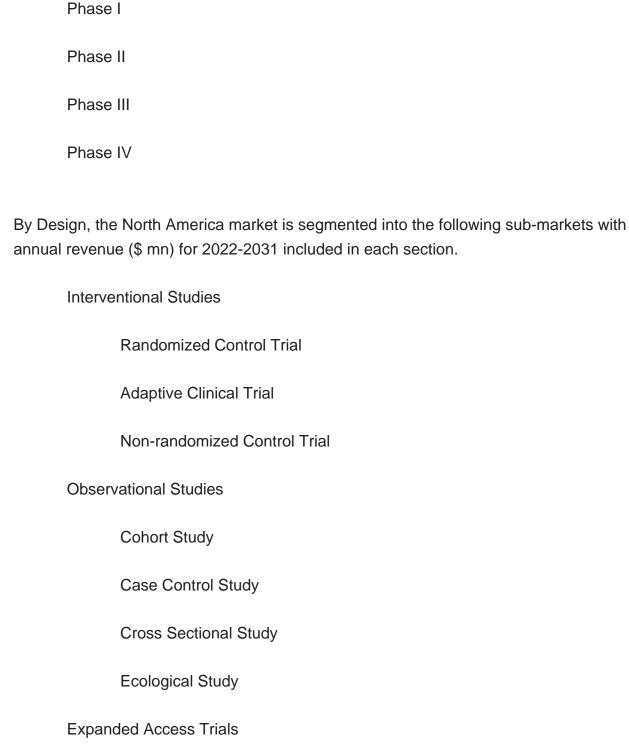
Other Drugs

Trials of Devices



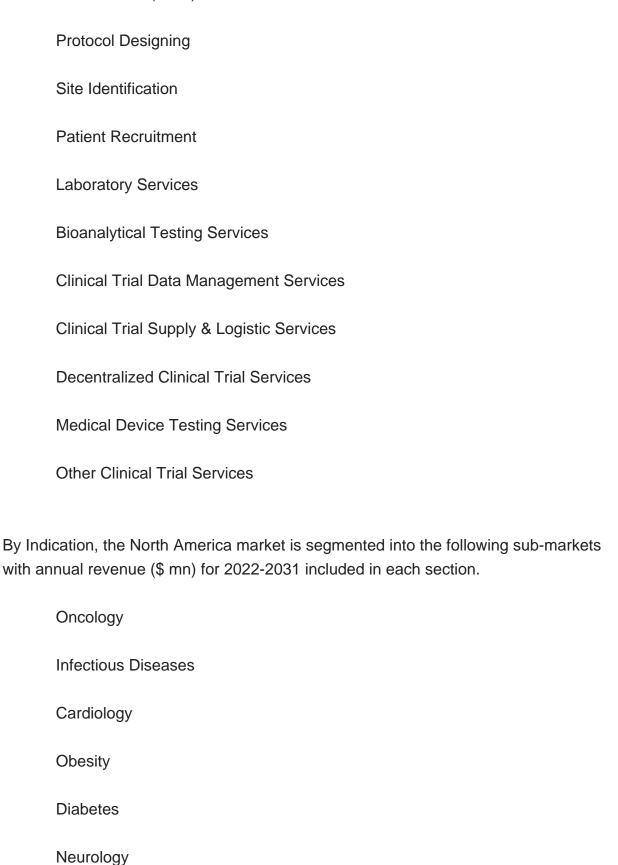
Trials of Procedures

Based on Phase, the North America market is segmented into the following submarkets with annual revenue (\$ mn) for 2022-2031 included in each section.

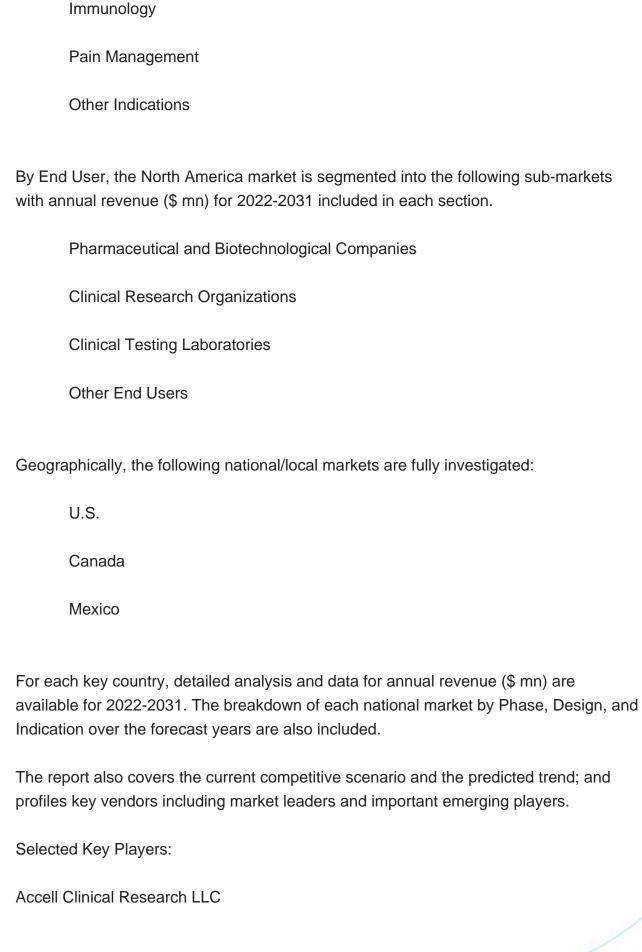




By Service Type, the North America market is segmented into the following sub-markets with annual revenue (\$ mn) for 2022-2031 included in each section.









Charles River Laboratories	
ClinDatrix Inc	
Clinipace	
Eli Lilly and Company	
F. Hoffmann-La Roche Ltd.	
ICON PLC	
IQVIA Holdings, Inc.	
Laboratory Corporation of America (Covance Inc.)	
Novo Nordisk AS	
PAREXEL International Corporation	
Pfizer Inc.	
Pharmaceutical Product Development LLC	
PhlexNorth America	
PRA Health Sciences	
Sanofi SA	
SGS SA (SGS Life Sciences)	
Syneos Health Inc.	
Wuxi AppTec Inc.	
(Please note: The report will be updated before delivery so that the latest historical year is the base year and the forecast covers at least 5 years over the base year.)	



Contents

1 INTRODUCTION

- 1.1 Industry Definition and Research Scope
 - 1.1.1 Industry Definition
 - 1.1.2 Research Scope
- 1.2 Research Methodology
 - 1.2.1 Overview of Market Research Methodology
 - 1.2.2 Market Assumption
 - 1.2.3 Secondary Data
 - 1.2.4 Primary Data
 - 1.2.5 Data Filtration and Model Design
 - 1.2.6 Market Size/Share Estimation
 - 1.2.7 Research Limitations
- 1.3 Executive Summary

2 MARKET OVERVIEW AND DYNAMICS

- 2.1 Market Size and Forecast
 - 2.1.1 Impact of COVID-19 on World Economy
 - 2.1.2 Impact of COVID-19 on the Market
 - 2.1.3 Impact of Russia-Ukraine Conflict: War Slows Economic Recovery
- 2.2 Major Growth Drivers
- 2.3 Market Restraints and Challenges
- 2.4 Emerging Opportunities and Market Trends
- 2.5 Porter's Fiver Forces Analysis

3 SEGMENTATION OF NORTH AMERICA MARKET BY PRODUCT CATEGORY

- 3.1 Market Overview by Product Category
- 3.2 Trials of Drugs
 - 3.2.1 Small Molecule Drugs
 - 3.2.2 Vaccines
- 3.2.3 Cell & Gene Therapy
- 3.2.4 Other Drugs
- 3.3 Trials of Devices
- 3.4 Trials of Procedures



4 SEGMENTATION OF NORTH AMERICA MARKET BY PHASE

- 4.1 Market Overview by Phase
- 4.2 Phase I
- 4.3 Phase II
- 4.4 Phase III
- 4.5 Phase IV

5 SEGMENTATION OF NORTH AMERICA MARKET BY DESIGN

- 5.1 Market Overview by Design
- 5.2 Interventional Studies
 - 5.2.1 Randomized Control Trial
 - 5.2.2 Adaptive Clinical Trial
 - 5.2.3 Non-randomized Control Trial
- 5.3 Observational Studies
 - 5.3.1 Cohort Study
 - 5.3.2 Case Control Study
 - 5.3.3 Cross Sectional Study
 - 5.3.4 Ecological Study
- 5.4 Expanded Access Trials

6 SEGMENTATION OF NORTH AMERICA MARKET BY SERVICE TYPE

- 6.1 Market Overview by Service Type
- 6.2 Protocol Designing
- 6.3 Site Identification
- 6.4 Patient Recruitment
- 6.5 Laboratory Services
- 6.6 Bioanalytical Testing Services
- 6.7 Clinical Trial Data Management Services
- 6.8 Clinical Trial Supply & Logistic Services
- 6.9 Decentralized Clinical Trial Services
- 6.10 Medical Device Testing Services
- 6.11 Other Clinical Trial Services

7 SEGMENTATION OF NORTH AMERICA MARKET BY INDICATION

7.1 Market Overview by Indication



- 7.2 Oncology
- 7.3 Infectious Diseases
- 7.4 Cardiology
- 7.5 Obesity
- 7.6 Diabetes
- 7.7 Neurology
- 7.8 Immunology
- 7.9 Pain Management
- 7.10 Other Indications

8 SEGMENTATION OF NORTH AMERICA MARKET BY END USER

- 8.1 Market Overview by End User
- 8.2 Pharmaceutical and Biotechnological Companies
- 8.3 Clinical Research Organizations
- 8.4 Clinical Testing Laboratories
- 8.5 Other End Users

9 NORTH AMERICA MARKET 2021-2031 BY COUNTRY

- 9.1 Overview of North America Market
- 9.2 U.S.
- 9.3 Canada
- 9.4 Mexico

10 COMPETITIVE LANDSCAPE

- 10.1 Overview of Key Vendors
- 10.2 New Product Launch, Partnership, Investment, and M&A
- 10.3 Company Profiles

Accell Clinical Research LLC

Charles River Laboratories

ClinDatrix Inc

Clinipace

Eli Lilly and Company

F. Hoffmann-La Roche Ltd.

ICON PLC

IQVIA Holdings, Inc.

Laboratory Corporation of America (Covance Inc.)



Novo Nordisk AS

PAREXEL International Corporation

Pfizer Inc.

Pharmaceutical Product Development LLC

Phlexglobal

PRA Health Sciences

Sanofi SA

SGS SA (SGS Life Sciences)

Syneos Health Inc.

Wuxi AppTec Inc.

RELATED REPORTS



List Of Tables

LIST OF TABLES:

- Table 1. Snapshot of North America Clinical Trials Market in Balanced Perspective, 2022-2031
- Table 2. Total Number of Registered Clinical Studies Worldwide, 2010-2021
- Table 3. World Economic Outlook, 2021-2031
- Table 4. World Economic Outlook, 2021-2023
- Table 5. Scenarios for Economic Impact of Ukraine Crisis
- Table 6. World Health Spending by Region, \$ bn, 2013-2020
- Table 7. Main Product Trends and Market Opportunities in North America Clinical Trials Market
- Table 8. North America Clinical Trials Market by Product Category, 2021-2031, \$ mn
- Table 9. North America Clinical Trials Market: Trials of Drugs by Drug Type, 2021-2031, \$ mn
- Table 10. North America Clinical Trials Market by Phase, 2021-2031, \$ mn
- Table 11. North America Clinical Trials Market by Design, 2021-2031, \$ mn
- Table 12. North America Clinical Trials Market: Interventional Studies by Segment, 2021-2031, \$ mn
- Table 13. North America Clinical Trials Market: Observational Studies by Segment, 2021-2031, \$ mn
- Table 14. North America Clinical Trials Market by Service Type, 2021-2031, \$ mn
- Table 15. North America Clinical Trials Market by Indication, 2021-2031, \$ mn
- Table 16. North America Clinical Trials Market by End User, 2021-2031, \$ mn
- Table 17. North America Clinical Trials Market by Country, 2021-2031, \$ mn
- Table 18. U.S. Clinical Trials Market by Phase, 2021-2031, \$ mn
- Table 19. U.S. Clinical Trials Market by Design, 2021-2031, \$ mn
- Table 20. U.S. Clinical Trials Market by Indication, 2021-2031, \$ mn
- Table 21. Canada Clinical Trials Market by Phase, 2021-2031, \$ mn
- Table 22. Canada Clinical Trials Market by Design, 2021-2031, \$ mn
- Table 23. Canada Clinical Trials Market by Indication, 2021-2031, \$ mn
- Table 24. Mexico Clinical Trials Market by Phase, 2021-2031, \$ mn
- Table 25. Mexico Clinical Trials Market by Design, 2021-2031, \$ mn
- Table 26. Mexico Clinical Trials Market by Indication, 2021-2031, \$ mn
- Table 27. Percentage of Registered Studies by Location (as of February 24, 2022)
- Table 28. Percentage of Recruiting Studies by Location (as of February 24, 2022)
- Table 29. Accell Clinical Research LLC: Company Snapshot
- Table 30. Accell Clinical Research LLC: Business Segmentation



- Table 31. Accell Clinical Research LLC: Product Portfolio
- Table 32. Charles River Laboratories: Company Snapshot
- Table 33. Charles River Laboratories: Product Portfolio
- Table 34. Charles River Laboratories: Breakdown of Revenue by Division
- Table 35. Charles River Laboratories: Breakdown of Revenue by Region
- Table 36. ClinDatrix Inc: Company Snapshot
- Table 37. Clinipace: Company Snapshot
- Table 38. Clinipace: Product Portfolio
- Table 39. Eli Lilly and Company: Company Snapshot
- Table 40. Eli Lilly and Company: Pharmaceutical Brands
- Table 41. Eli Lilly and Company: Clinical Trial Service
- Table 42. Eli Lilly and Company: Breakdown of Revenue by Therapeutic Area
- Table 43. Eli Lilly and Company: Breakdown of Revenue by Region
- Table 44. F. Hoffmann-La Roche: Company Snapshot
- Table 45. F. Hoffmann-La Roche: Clinical Trial Service
- Table 46. F. Hoffmann-La Roche: Business Segmentation
- Table 47. F. Hoffmann-La Roche: Revenue by Region
- Table 48. ICON Plc: Company Snapshot
- Table 49. ICON Plc: Business Segmentation
- Table 50. ICON Plc: Product Portfolio
- Table 51. ICON Plc: Revenue by Region, 2020, %
- Table 52. IQVIA Holdings Inc.: Company Snapshot
- Table 53. IQVIA Holdings Inc.: Business Segmentation
- Table 54. IQVIA Holdings Inc.: Revenue by Region, 2020, %
- Table 55. IQVIA Holdings Inc.: Product Portfolio
- Table 56. Covance Inc.: Company Snapshot
- Table 57. Covance Inc.: Product Portfolio
- Table 58. Covance Inc.: Revenue by Region, 2020, %
- Table 59. Novo Nordisk: Company Snapshot
- Table 60. Novo Nordisk: Product Portfolio
- Table 61. Novo Nordisk: Breakdown of Revenue by Business Segment
- Table 62. Novo Nordisk: Breakdown of Revenue by Region
- Table 63. PAREXEL International Corporation: Company Snapshot
- Table 64. PAREXEL International Corporation: Business Segmentation
- Table 65. PAREXEL International Corporation: Revenue by Region, 2018, %
- Table 66. PAREXEL International Corporation: Product Portfolio
- Table 67. Pfizer Inc.: Company Snapshot
- Table 68. Pfizer Inc.: Business Segmentation
- Table 69. Pfizer Inc.: Breakdown of Revenue by Product Category



Table 70. Pfizer Inc.: Breakdown of Revenue by Region

Table 71. Pfizer Inc.: Product Portfolio

Table 72. Pfizer Inc.: Revenue, 2018-2020, \$ bn

Table 73. Pharmaceutical Product Development LLC (PPD): Company Snapshot

Table 74. Pharmaceutical Product Development LLC (PPD): Breakdown of Revenue by

Division

Table 75. Pharmaceutical Product Development LLC (PPD): Breakdown of Revenue by

Region

Table 76. Phlexglobal: Company Snapshot

Table 77. PRA Health Sciences Inc.: Company Snapshot

Table 78. PRA Health Sciences Inc.: Business Segmentation

Table 79. PRA Health Sciences Inc.: Revenue by Region, 2018, %

Table 80. Sanofi: Company Snapshot

Table 81. Sanofi: Business Segmentation

Table 82. Sanofi: Breakdown of Revenue by Region

Table 83. SGS SA (SGS Life Sciences): Company Snapshot

Table 84. SGS SA (SGS Life Sciences): Business Segmentation

Table 85. SGS SA (SGS Life Sciences): Revenue by Region, 2018, %

Table 86. Syneos Health Inc.: Company Snapshot

Table 87. Syneos Health Inc.: Business Segmentation

Table 88. Syneos Health Inc.: Revenue by Region, 2020, %

Table 89. WuXi AppTec Inc.: Company Snapshot



List Of Figures

LIST OF FIGURES:

- Figure 1. Research Method Flow Chart
- Figure 2. Bottom-up Approach and Top-down Approach for Market Estimation
- Figure 3. North America Market Forecast in Optimistic, Conservative and Balanced Perspectives, 2022-2031
- Figure 4. North America Clinical Trials Market, 2021-2031, \$ mn
- Figure 5. Impact of COVID-19 on Business
- Figure 6. Primary Drivers and Impact Factors of North America Clinical Trials Market
- Figure 7. Percentage of Trial Participants by Country, 2015-2019
- Figure 8. Leading Causes of Death in the World, 2000 and 2019, million
- Figure 9. Worldwide Geriatric Population (60 years and above) by Regions, 2015 & 2030, million
- Figure 10. World Population 65 and Over, % of Total Population, 1950-2060
- Figure 11. Primary Restraints and Impact Factors of North America Clinical Trials Market
- Figure 12. Investment Opportunity Analysis
- Figure 13. Porter's Fiver Forces Analysis of North America Clinical Trials Market
- Figure 14. Breakdown of North America Clinical Trials Market by Product Category,
- 2021-2031, % of Revenue
- Figure 15. North America Addressable Market Cap in 2023-2031 by Product Category, Value (\$ mn) and Share (%)
- Figure 16. North America Clinical Trials Market by Product Category: Trials of Drugs, 2021-2031, \$ mn
- Figure 17. North America Clinical Trials Market by Trials of Drugs: Small Molecule Drugs, 2021-2031, \$ mn
- Figure 18. North America Clinical Trials Market by Trials of Drugs: Vaccines, 2021-2031, \$ mn
- Figure 19. North America Clinical Trials Market by Trials of Drugs: Cell & Gene Therapy, 2021-2031, \$ mn
- Figure 20. North America Clinical Trials Market by Trials of Drugs: Other Drugs, 2021-2031, \$ mn
- Figure 21. North America Clinical Trials Market by Product Category: Trials of Devices, 2021-2031, \$ mn
- Figure 22. North America Clinical Trials Market by Product Category: Trials of Procedures, 2021-2031, \$ mn
- Figure 23. Breakdown of North America Clinical Trials Market by Phase, 2021-2031, %



of Sales Revenue

Figure 24. North America Addressable Market Cap in 2023-2031 by Phase, Value (\$ mn) and Share (%)

Figure 25. North America Clinical Trials Market by Phase: Phase I, 2021-2031, \$ mn

Figure 26. North America Clinical Trials Market by Phase: Phase II, 2021-2031, \$ mn

Figure 27. North America Clinical Trials Market by Phase: Phase III, 2021-2031, \$ mn

Figure 28. North America Clinical Trials Market by Phase: Phase IV, 2021-2031, \$ mn

Figure 29. Breakdown of North America Clinical Trials Market by Design, 2021-2031, % of Sales Revenue

Figure 30. North America Addressable Market Cap in 2023-2031 by Design, Value (\$mn) and Share (%)

Figure 31. North America Clinical Trials Market by Design: Interventional Studies, 2021-2031, \$ mn

Figure 32. North America Clinical Trials Market by Interventional Studies: Randomized Control Trial, 2021-2031, \$ mn

Figure 33. North America Clinical Trials Market by Interventional Studies: Adaptive Clinical Trial, 2021-2031, \$ mn

Figure 34. North America Clinical Trials Market by Interventional Studies: Non-randomized Control Trial, 2021-2031, \$ mn

Figure 35. North America Clinical Trials Market by Design: Observational Studies, 2021-2031, \$ mn

Figure 36. North America Clinical Trials Market by Observational Studies: Cohort Study, 2021-2031, \$ mn

Figure 37. North America Clinical Trials Market by Observational Studies: Case Control Study, 2021-2031, \$ mn

Figure 38. North America Clinical Trials Market by Observational Studies: Cross Sectional Study, 2021-2031, \$ mn

Figure 39. North America Clinical Trials Market by Observational Studies: Ecological Study, 2021-2031, \$ mn

Figure 40. North America Clinical Trials Market by Design: Expanded Access Trials, 2021-2031, \$ mn

Figure 41. Breakdown of North America Clinical Trials Market by Service Type, 2021-2031, % of Revenue

Figure 42. North America Addressable Market Cap in 2023-2031 by Service Type, Value (\$ mn) and Share (%)

Figure 43. North America Clinical Trials Market by Service Type: Protocol Designing, 2021-2031, \$ mn

Figure 44. North America Clinical Trials Market by Service Type: Site Identification, 2021-2031, \$ mn



Figure 45. North America Clinical Trials Market by Service Type: Patient Recruitment, 2021-2031, \$ mn

Figure 46. North America Clinical Trials Market by Service Type: Laboratory Services, 2021-2031, \$ mn

Figure 47. North America Clinical Trials Market by Service Type: Bioanalytical Testing Services, 2021-2031, \$ mn

Figure 48. North America Clinical Trials Market by Service Type: Clinical Trial Data Management Services, 2021-2031, \$ mn

Figure 49. North America Clinical Trials Market by Service Type: Clinical Trial Supply & Logistic Services, 2021-2031, \$ mn

Figure 50. North America Clinical Trials Market by Service Type: Decentralized Clinical Trial Services, 2021-2031, \$ mn

Figure 51. North America Clinical Trials Market by Service Type: Medical Device Testing Services, 2021-2031, \$ mn

Figure 52. North America Clinical Trials Market by Service Type: Other Clinical Trial Services, 2021-2031, \$ mn

Figure 53. Breakdown of North America Clinical Trials Market by Indication, 2021-2031, % of Revenue

Figure 54. North America Addressable Market Cap in 2023-2031 by Indication, Value (\$ mn) and Share (%)

Figure 55. North America Clinical Trials Market by Indication: Oncology, 2021-2031, \$ mn

Figure 56. North America Clinical Trials Market by Indication: Infectious Diseases, 2021-2031, \$ mn

Figure 57. North America Clinical Trials Market by Indication: Cardiology, 2021-2031, \$ mn

Figure 58. North America Clinical Trials Market by Indication: Obesity, 2021-2031, \$ mn Figure 59. North America Clinical Trials Market by Indication: Diabetes, 2021-2031, \$ mn

Figure 60. North America Clinical Trials Market by Indication: Neurology, 2021-2031, \$ mn

Figure 61. North America Clinical Trials Market by Indication: Immunology, 2021-2031, \$ mn

Figure 62. North America Clinical Trials Market by Indication: Pain Management, 2021-2031, \$ mn

Figure 63. North America Clinical Trials Market by Indication: Other Indications, 2021-2031, \$ mn

Figure 64. Breakdown of North America Clinical Trials Market by End User, 2021-2031, % of Revenue



Figure 65. North America Addressable Market Cap in 2023-2031 by End User, Value (\$mn) and Share (%)

Figure 66. North America Clinical Trials Market by End User: Pharmaceutical and Biotechnological Companies, 2021-2031, \$ mn

Figure 67. North America Clinical Trials Market by End User: Clinical Research Organizations, 2021-2031, \$ mn

Figure 68. North America Clinical Trials Market by End User: Clinical Testing Laboratories, 2021-2031, \$ mn

Figure 69. North America Clinical Trials Market by End User: Other End Users, 2021-2031, \$ mn

Figure 70. Breakdown of North America Clinical Trials Market by Country, 2022 and 2031, % of Revenue

Figure 71. Contribution to North America 2023-2031 Cumulative Market by Country, Value (\$ mn) and Share (%)

Figure 72. U.S. Clinical Trials Market, 2021-2031, \$ mn

Figure 73. Canada Clinical Trials Market, 2021-2031, \$ mn

Figure 74. Clinical Trials Market in Mexico, 2021-2031, \$ mn

Figure 75. Growth Stage of North America Clinical Trials Industry over the Forecast Period



I would like to order

Product name: North America Clinical Trials Market 2022-2031 by Product Category (Drugs, Devices,

Procedures), Phase (I, II, III, IV), Design (Interventional, Observational, Expanded

Access), Service Type (Site Identification, Lab Services, Supply & Logistic, Decentralized Services), Indication (Oncology, Infectious Diseases, Cardiology, Obesity, Diabetes,

Neurology), End User, and Country: Trend Forecast and Growth Opportunity

Product link: https://marketpublishers.com/r/NBE7C615DDD8EN.html

Price: US\$ 2,720.00 (Single User License / Electronic Delivery)

If you want to order Corporate License or Hard Copy, please, contact our Customer

Service:

info@marketpublishers.com

Payment

First name:

To pay by Credit Card (Visa, MasterCard, American Express, PayPal), please, click button on product page https://marketpublishers.com/r/NBE7C615DDD8EN.html

To pay by Wire Transfer, please, fill in your contact details in the form below:

Last name:	
Email:	
Company:	
Address:	
City:	
Zip code:	
Country:	
Tel:	
Fax:	
Your message:	
	**All fields are required
	Custumer signature

Please, note that by ordering from marketpublishers.com you are agreeing to our Terms & Conditions at https://marketpublishers.com/docs/terms.html



To place an order via fax simply print this form, fill in the information below and fax the completed form to $+44\ 20\ 7900\ 3970$