

Global Industrial Robotics Market 2022-2032 by Subsystem (Robot Machines, Software, Peripherals & System Engineering), Robot Type, Application, Component, Configuration (Mounted, Mobile, Cobots), Payload, Industry Vertical, and Region: Trend Forecast and Growth Opportunity

https://marketpublishers.com/r/G5A9DB51F507EN.html

Date: May 2023

Pages: 291

Price: US\$ 2,788.00 (Single User License)

ID: G5A9DB51F507EN

Abstracts

Global industrial robotics market will reach \$186.66 billion by 2032 in terms of robotic system (including Robot Machines, Software, Peripherals & System Engineering), growing by 11.5% annually over 2022-2032, driven by the emerging Industry 4.0, a large scope for AI innovation, an increasing adoption of advanced industrial robotics to improve the productivity and safety in manufacturing sectors. By unit shipment, the global industrial robotics market is expected to grow by 14.4% annually.

Highlighted with 97 tables and 155 figures, this 291-page report "Global Industrial Robotics Market 2022-2032 by Subsystem (Robot Machines, Software, Peripherals & System Engineering), Robot Type, Application, Component, Configuration (Mounted, Mobile, Cobots), Payload, Industry Vertical, and Region: Trend Forecast and Growth Opportunity" is based on a comprehensive research of the entire global industrial robotics market and all its sub-segments through extensively detailed classifications. Profound analysis and assessment are generated from premium primary and secondary information sources with inputs derived from industry professionals across the value chain. The report is based on studies on 2020-2022 and provides forecast from 2023 till 2032 with 2022 as the base year. (Please note: The report will be updated before delivery so that the latest historical year is the base year and the forecast covers at least 5 years over the base year.)



In-depth qualitative analyses include identification and investigation of the following aspects:

Market Structure

Growth Drivers

Restraints and Challenges

Emerging Product Trends & Market Opportunities

Porter's Fiver Forces

The trend and outlook of global market is forecast in optimistic, balanced, and conservative view by taking into account of COVID-19 and Russia-Ukraine conflict. The balanced (most likely) projection is used to quantify global industrial robotics market in every aspect of the classification from perspectives of Subsystem, Robot Type, Application, Component, Configuration, Payload, Industry Vertical, and Region.

Based on Subsystem, the global market is segmented into the following sub-markets with annual revenue (\$ mn) for 2022-2032 included in each section.

Robot Machines

Software

Peripherals & System Engineering

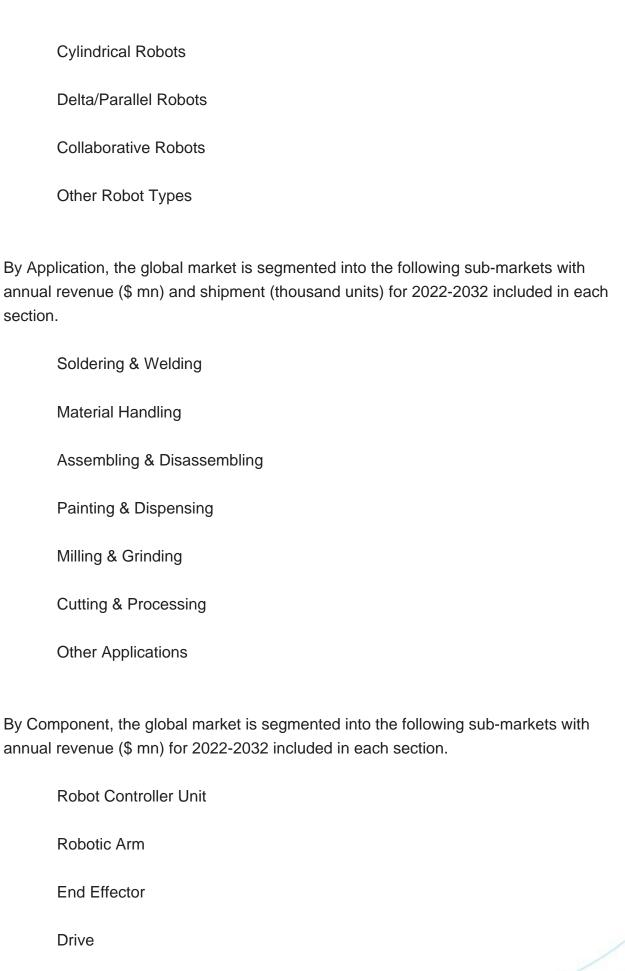
Based on Robot Type, the global market is segmented into the following sub-markets with annual revenue (\$ mn) and shipment (thousand units) for 2022-2032 included in each section.

Articulated Robots

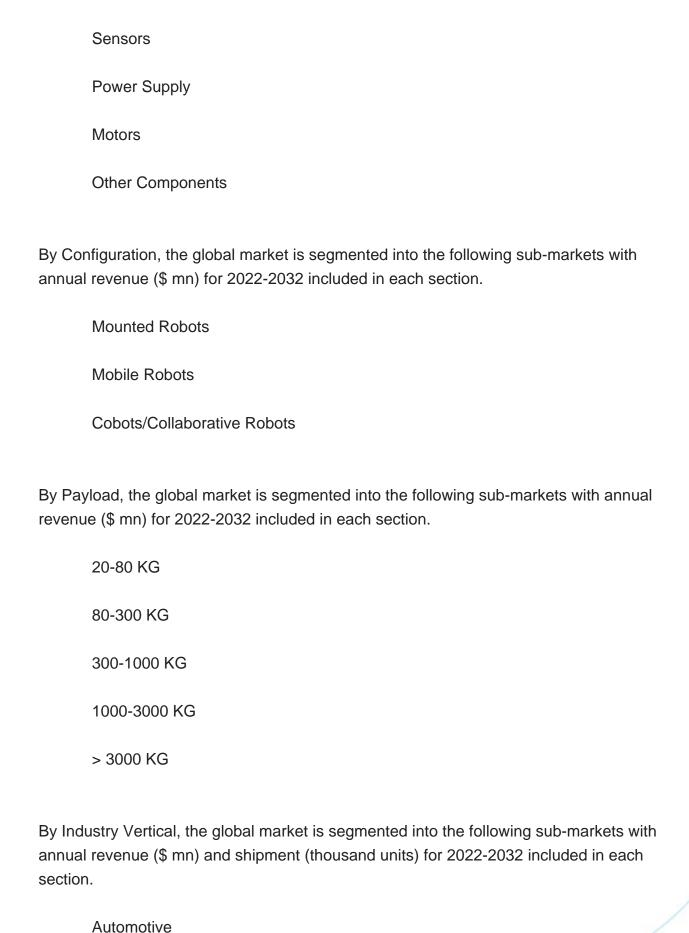
Cartesian/Linear/Gantry Robots

SCARA Robots











Electrical & Electronics

Metal & Machinery

Chemicals, Rubber & Plastics

Medical & Pharmaceutical

Food & Agriculture

Other Industry Verticals

Geographically, the following regions together with the listed national/local markets are fully investigated:

North America (U.S., Canada, and Mexico)

Europe (Germany, UK, France, Spain, Italy, Russia, Rest of Europe; Rest of Europe is further segmented into Netherlands, Switzerland, Poland, Sweden, Belgium, Austria, Ireland, Norway, Denmark, and Finland)

APAC (Japan, China, South Korea, Taiwan, India, and Rest of APAC; Rest of APAC is further segmented into Malaysia, Singapore, Indonesia, Thailand, New Zealand, Vietnam, Australia, and Philippines)

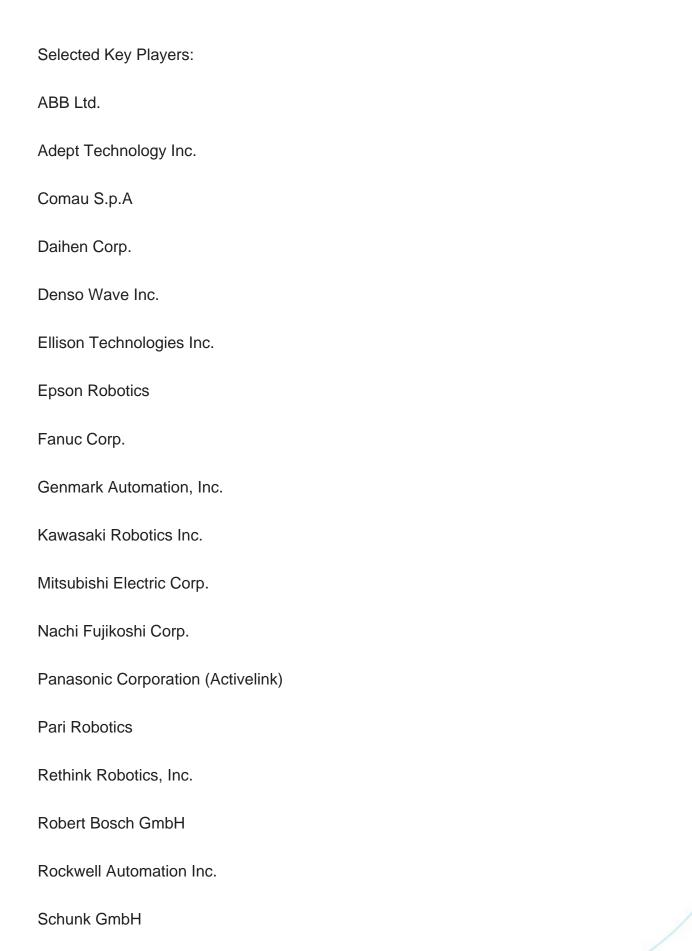
South America (Brazil, Chile, Argentina, Rest of South America)

MEA (UAE?Saudi Arabia?Qatar, and Rest of MEA)

For each aforementioned region and country, detailed analysis and data for annual revenue (\$ mn) and shipment (thousand units) are available for 2022-2032. The breakdown of all regional markets by country and the split of each national market by Robot Type, Application and Industry Vertical over the forecast years are also included.

The report also covers the current competitive scenario and the predicted trend; and profiles key vendors including market leaders and important emerging players.







Staubli International AG		
Toshiba Machine Co., Ltd.		

Universal Robots

Yamaha Robotics

Yaskawa Electric Corp.

(Please note: The report will be updated before delivery so that the latest historical year is the base year and the forecast covers at least 5 years over the base year.)



Contents

1 INTRODUCTION

- 1.1 Industry Definition and Research Scope
 - 1.1.1 Industry Definition
 - 1.1.2 Research Scope
- 1.2 Research Methodology
 - 1.2.1 Overview of Market Research Methodology
 - 1.2.2 Market Assumption
 - 1.2.3 Secondary Data
 - 1.2.4 Primary Data
 - 1.2.5 Data Filtration and Model Design
 - 1.2.6 Market Size/Share Estimation
 - 1.2.7 Research Limitations
- 1.3 Executive Summary

2 MARKET OVERVIEW AND DYNAMICS

- 2.1 Market Size and Forecast
 - 2.1.1 Impact of COVID-19 on World Economy
 - 2.1.2 Impact of COVID-19 on the Market
 - 2.1.3 Impact of Russia-Ukraine Conflict: War Slows Economic Recovery
- 2.2 Major Growth Drivers
- 2.3 Market Restraints and Challenges
- 2.4 Emerging Opportunities and Market Trends
- 2.5 Porter's Fiver Forces Analysis

3 SEGMENTATION OF GLOBAL MARKET BY SUBSYSTEM

- 3.1 Market Overview by Subsystem
- 3.2 Robot Machines
- 3.3 Software
- 3.4 Peripherals & System Engineering

4 SEGMENTATION OF GLOBAL MARKET BY ROBOT TYPE

- 4.1 Market Overview by Robot Type
- 4.2 Articulated Robots



- 4.3 Cartesian/Linear/Gantry Robots
- 4.4 SCARA Robots
- 4.5 Cylindrical Robots
- 4.6 Delta/Parallel Robots
- 4.7 Collaborative Robots
- 4.8 Other Robot Types

5 SEGMENTATION OF GLOBAL MARKET BY APPLICATION

- 5.1 Market Overview by Application
- 5.2 Soldering & Welding
- 5.3 Material Handling
- 5.4 Assembling & Disassembling
- 5.5 Painting & Dispensing
- 5.6 Milling & Grinding
- 5.7 Cutting & Processing
- 5.8 Other Applications

6 SEGMENTATION OF GLOBAL MARKET BY COMPONENT

- 6.1 Market Overview by Component
- 6.2 Robot Controller Unit
- 6.3 Robotic Arm
- 6.4 End Effector
- 6.5 Drive
- 6.6 Sensors
- 6.7 Power Supply
- 6.8 Motors
- 6.9 Other Components

7 SEGMENTATION OF GLOBAL MARKET BY CONFIGURATION

- 7.1 Market Overview by Configuration
- 7.2 Mounted Robots
- 7.3 Mobile Robots
- 7.4 Cobots/Collaborative Robots

8 SEGMENTATION OF GLOBAL MARKET BY PAYLOAD



- 8.1 Market Overview by Payload
- 8.2 8.3 20-80 KG
- 8.4 80-300 KG
- 8.5 300-1000 KG
- 8.6 1000-3000 KG
- 8.7 > 3000 KG

9 SEGMENTATION OF GLOBAL MARKET BY INDUSTRY VERTICAL

- 9.1 Market Overview by Industry Vertical
- 9.2 Automotive
- 9.3 Electrical & Electronics
- 9.4 Metal & Machinery
- 9.5 Chemicals, Rubber & Plastics
- 9.6 Medical & Pharmaceutical
- 9.7 Food & Agriculture
- 9.8 Other Industry Verticals

10 SEGMENTATION OF GLOBAL MARKET BY REGION

- 10.1 Geographic Market Overview 2022-2032
- 10.2 North America Market 2022-2032 by Country
 - 10.2.1 Overview of North America Market
 - 10.2.2 U.S.
 - 10.2.3 Canada
 - 10.2.4 Mexico
- 10.3 European Market 2022-2032 by Country
 - 10.3.1 Overview of European Market
 - 10.3.2 Germany
 - 10.3.3 U.K.
 - 10.3.4 France
 - 10.3.5 Spain
 - 10.3.6 Italy
 - 10.3.7 Russia
 - 10.3.8 Rest of European Market
- 10.4 Asia-Pacific Market 2022-2032 by Country/Region
 - 10.4.1 Overview of Asia-Pacific Market
 - 10.4.2 Japan
 - 10.4.3 China



10.4.4 Taiwan

10.4.5 India

10.4.6 South Korea

10.4.7 Rest of APAC Region

10.5 South America Market 2022-2032 by Country

10.5.1 Argentina

10.5.2 Brazil

10.5.3 Chile

10.5.4 Rest of South America Market

10.6 MEA Market 2022-2032 by Country

10.6.1 UAE

10.6.2 Saudi Arabia

10.6.3 Qatar

10.6.4 Other National Markets

11 COMPETITIVE LANDSCAPE

11.1 Overview of Key Vendors

11.2 New Product Launch, Partnership, Investment, and M&A

11.3 Company Profiles

ABB Ltd.

Adept Technology Inc.

Comau S.p.A

Daihen Corp.

Denso Wave Inc.

Ellison Technologies Inc.

Epson Robotics

Fanuc Corp.

Genmark Automation, Inc.

Kawasaki Robotics Inc.

Mitsubishi Electric Corp.

Nachi Fujikoshi Corp.

Panasonic Corporation (Activelink)

Pari Robotics

Rethink Robotics, Inc.

Robert Bosch GmbH

Rockwell Automation Inc.

Schunk GmbH

Staubli International AG



Toshiba Machine Co., Ltd.
Universal Robots
Yamaha Robotics
Yaskawa Electric Corp.
RELATED REPORTS



List Of Tables

LIST OF TABLES:

- Table 1. Snapshot of Global Industrial Robotics Market in Balanced Perspective, 2022-2032
- Table 2. World Economic Outlook, 2021-2031
- Table 3. World Economic Outlook, 2021-2023
- Table 4. Scenarios for Economic Impact of Ukraine Crisis
- Table 5. Main Product Trends and Market Opportunities in Global Industrial Robotics Market
- Table 6. Global Industrial Robotics Market by Subsystem, 2022-2032, \$ mn
- Table 7. Global Industrial Robotics Market by Robot Type, 2022-2032, \$ mn
- Table 8. Global Industrial Robotics Market by Robot Type, 2022-2032, thousand units
- Table 9. Global Industrial Robotics Market by Application, 2022-2032, \$ mn
- Table 10. Global Industrial Robotics Market by Application, 2022-2032, thousand units
- Table 11. Global Industrial Robotics Market by Component, 2022-2032, \$ mn
- Table 12. Global Industrial Robotics Market by Configuration, 2022-2032, \$ mn
- Table 13. Global Industrial Robotics Market by Payload, 2022-2032, \$ mn
- Table 14. Global Industrial Robotics Market by Industry Vertical, 2022-2032, \$ mn
- Table 15. Global Industrial Robotics Market by Industry Vertical, 2022-2032, thousand units
- Table 16. Global Industrial Robotics Market by Region, 2022-2032, \$ mn
- Table 17. Global Industrial Robotics Market by Region, 2022-2032, thousand units
- Table 18. Leading National Industrial Robotics Market, 2022 and 2032, \$ mn
- Table 19. North America Industrial Robotics Market by Country, 2022-2032, \$ mn
- Table 20. North America Industrial Robotics Market by Country, 2022-2032, thousand units
- Table 21. U.S. Industrial Robotics Market by Robot Type, 2022-2032, \$ mn
- Table 22. U.S. Industrial Robotics Market by Application, 2022-2032, \$ mn
- Table 23. U.S. Industrial Robotics Market by Industry Vertical, 2022-2032, \$ mn
- Table 24. Canada Industrial Robotics Market by Robot Type, 2022-2032, \$ mn
- Table 25. Canada Industrial Robotics Market by Application, 2022-2032, \$ mn
- Table 26. Canada Industrial Robotics Market by Industry Vertical, 2022-2032, \$ mn
- Table 27. Mexico Industrial Robotics Market by Robot Type, 2022-2032, \$ mn
- Table 28. Mexico Industrial Robotics Market by Application, 2022-2032, \$ mn
- Table 29. Mexico Industrial Robotics Market by Industry Vertical, 2022-2032, \$ mn
- Table 30. Europe Industrial Robotics Market by Country, 2022-2032, \$ mn
- Table 31. Europe Industrial Robotics Market by Country, 2022-2032, thousand units



- Table 32. Germany Industrial Robotics Market by Robot Type, 2022-2032, \$ mn
- Table 33. Germany Industrial Robotics Market by Application, 2022-2032, \$ mn
- Table 34. Germany Industrial Robotics Market by Industry Vertical, 2022-2032, \$ mn
- Table 35. U.K. Industrial Robotics Market by Robot Type, 2022-2032, \$ mn
- Table 36. U.K. Industrial Robotics Market by Application, 2022-2032, \$ mn
- Table 37. U.K. Industrial Robotics Market by Industry Vertical, 2022-2032, \$ mn
- Table 38. France Industrial Robotics Market by Robot Type, 2022-2032, \$ mn
- Table 39. France Industrial Robotics Market by Application, 2022-2032, \$ mn
- Table 40. France Industrial Robotics Market by Industry Vertical, 2022-2032, \$ mn
- Table 41. Spain Industrial Robotics Market by Robot Type, 2022-2032, \$ mn
- Table 42. Spain Industrial Robotics Market by Application, 2022-2032, \$ mn
- Table 43. Spain Industrial Robotics Market by Industry Vertical, 2022-2032, \$ mn
- Table 44. Italy Industrial Robotics Market by Robot Type, 2022-2032, \$ mn
- Table 45. Italy Industrial Robotics Market by Application, 2022-2032, \$ mn
- Table 46. Italy Industrial Robotics Market by Industry Vertical, 2022-2032, \$ mn
- Table 47. Russia Industrial Robotics Market by Robot Type, 2022-2032, \$ mn
- Table 48. Russia Industrial Robotics Market by Application, 2022-2032, \$ mn
- Table 49. Russia Industrial Robotics Market by Industry Vertical, 2022-2032, \$ mn
- Table 50. Industrial Robotics Market in Rest of Europe by Country, 2022-2032, \$ mn
- Table 51. APAC Industrial Robotics Market by Country/Region, 2022-2032, \$ mn
- Table 52. APAC Industrial Robotics Market by Country/Region, 2022-2032, thousand units
- Table 53. Japan Industrial Robotics Market by Robot Type, 2022-2032, \$ mn
- Table 54. Japan Industrial Robotics Market by Application, 2022-2032, \$ mn
- Table 55. Japan Industrial Robotics Market by Industry Vertical, 2022-2032, \$ mn
- Table 56. China Industrial Robotics Market by Robot Type, 2022-2032, \$ mn
- Table 57. China Industrial Robotics Market by Application, 2022-2032, \$ mn
- Table 58. China Industrial Robotics Market by Industry Vertical, 2022-2032, \$ mn
- Table 59. Taiwan Industrial Robotics Market by Robot Type, 2022-2032, \$ mn
- Table 60. Taiwan Industrial Robotics Market by Application, 2022-2032, \$ mn
- Table 61. Taiwan Industrial Robotics Market by Industry Vertical, 2022-2032, \$ mn
- Table 62. India Industrial Robotics Market by Robot Type, 2022-2032, \$ mn
- Table 63. India Industrial Robotics Market by Application, 2022-2032, \$ mn
- Table 64. India Industrial Robotics Market by Industry Vertical, 2022-2032, \$ mn
- Table 65. South Korea Industrial Robotics Market by Robot Type, 2022-2032, \$ mn
- Table 66. South Korea Industrial Robotics Market by Application, 2022-2032, \$ mn
- Table 67. South Korea Industrial Robotics Market by Industry Vertical, 2022-2032, \$ mn
- Table 68. Industrial Robotics Market in Rest of APAC by Country/Region, 2022-2032, \$ mn



- Table 69. South America Industrial Robotics Market by Country, 2022-2032, \$ mn
- Table 70. South America Industrial Robotics Market by Country, 2022-2032, thousand units
- Table 71. Argentina Industrial Robotics Market by Robot Type, 2022-2032, \$ mn
- Table 72. Argentina Industrial Robotics Market by Application, 2022-2032, \$ mn
- Table 73. Argentina Industrial Robotics Market by Industry Vertical, 2022-2032, \$ mn
- Table 74. Brazil Industrial Robotics Market by Robot Type, 2022-2032, \$ mn
- Table 75. Brazil Industrial Robotics Market by Application, 2022-2032, \$ mn
- Table 76. Brazil Industrial Robotics Market by Industry Vertical, 2022-2032, \$ mn
- Table 77. Chile Industrial Robotics Market by Robot Type, 2022-2032, \$ mn
- Table 78. Chile Industrial Robotics Market by Application, 2022-2032, \$ mn
- Table 79. Chile Industrial Robotics Market by Industry Vertical, 2022-2032, \$ mn
- Table 80. MEA Industrial Robotics Market by Country, 2022-2032, \$ mn
- Table 81. MEA Industrial Robotics Market by Country, 2022-2032, thousand units
- Table 82. UAE Industrial Robotics Market by Robot Type, 2022-2032, \$ mn
- Table 83. UAE Industrial Robotics Market by Application, 2022-2032, \$ mn
- Table 84. UAE Industrial Robotics Market by Industry Vertical, 2022-2032, \$ mn
- Table 85. Saudi Arabia Industrial Robotics Market by Robot Type, 2022-2032, \$ mn
- Table 86. Saudi Arabia Industrial Robotics Market by Application, 2022-2032, \$ mn
- Table 87. Saudi Arabia Industrial Robotics Market by Industry Vertical, 2022-2032, \$ mn
- Table 88. Qatar Industrial Robotics Market by Robot Type, 2022-2032, \$ mn
- Table 89. Qatar Industrial Robotics Market by Application, 2022-2032, \$ mn
- Table 90. Qatar Industrial Robotics Market by Industry Vertical, 2022-2032, \$ mn
- Table 91. Breakdown of World Market by Key Vendor, 2022, %
- Table 92. Partnerships & Agreements
- Table 93. Business Expansion & Acquisitions
- Table 94. Product Launches & Developments
- Table 95. ABB Ltd.: Company Snapshot
- Table 96. ABB Ltd.: Business Segmentation
- Table 97. ABB Ltd.: Product Portfolio



List Of Figures

LIST OF FIGURES:

- Figure 1. Research Method Flow Chart
- Figure 2. Bottom-up Approach and Top-down Approach for Market Estimation
- Figure 3. Global Market Forecast in Optimistic, Conservative and Balanced Perspectives, 2022-2032
- Figure 4. Global Industrial Robotics Market by Revenue, 2022-2032, \$ mn
- Figure 5. Global Industrial Robotics Market by Shipment, 2022-2032, thousand units
- Figure 6. Global Industrial Robotics Market by Installation Base, 2022-2032, million units
- Figure 7. Impact of COVID-19 on Business
- Figure 8. Primary Drivers and Impact Factors of Global Industrial Robotics Market
- Figure 9. World Vehicle Production by Car Type, 2019-2030, million units
- Figure 10. World Electrical & Electronics Industry, 2019-2030, \$ trillion
- Figure 11. World Smart Factory Market, 2019-2026, \$ mn
- Figure 12. Primary Restraints and Impact Factors of Global Industrial Robotics Market
- Figure 13. Investment Opportunity Analysis
- Figure 14. Porter's Fiver Forces Analysis of Global Industrial Robotics Market
- Figure 15. Breakdown of Global Industrial Robotics Market by Subsystem, 2022-2032, % of Revenue
- Figure 16. Global Addressable Market Cap in 2023-2032 by Subsystem, Value (\$ mn) and Share (%)
- Figure 17. Global Industrial Robotics Market by Subsystem: Robot Machines, 2022-2032, \$ mn
- Figure 18. Global Industrial Robotics Market by Subsystem: Software, 2022-2032, \$ mn
- Figure 19. Global Industrial Robotics Market by Subsystem: Peripherals & System Engineering, 2022-2032, \$ mn
- Figure 20. Breakdown of Global Industrial Robotics Market by Robot Type, 2022-2032, % of Sales Revenue
- Figure 21. Global Addressable Market Cap in 2023-2032 by Robot Type, Value (\$ mn) and Share (%)
- Figure 22. Breakdown of Global Industrial Robotics Market by Robot Type, 2022-2032, % of Shipment
- Figure 23. Global Addressable Market Cap in 2023-2032 by Robot Type, Shipment (thousand units) and Share (%)
- Figure 24. Global Industrial Robotics Market by Robot Type: Articulated Robots, 2022-2032, \$ mn



Figure 25. Global Industrial Robotics Market by Robot Type: Articulated Robots, 2022-2032, thousand units

Figure 26. Global Industrial Robotics Market by Robot Type: Cartesian/Linear/Gantry Robots, 2022-2032, \$ mn

Figure 27. Global Industrial Robotics Market by Robot Type: Cartesian/Linear/Gantry Robots, 2022-2032, thousand units

Figure 28. Global Industrial Robotics Market by Robot Type: SCARA Robots, 2022-2032, \$ mn

Figure 29. Global Industrial Robotics Market by Robot Type: SCARA Robots, 2022-2032, thousand units

Figure 30. Global Industrial Robotics Market by Robot Type: Cylindrical Robots, 2022-2032, \$ mn

Figure 31. Global Industrial Robotics Market by Robot Type: Cylindrical Robots, 2022-2032, thousand units

Figure 32. Global Industrial Robotics Market by Robot Type: Delta/Parallel Robots, 2022-2032, \$ mn

Figure 33. Global Industrial Robotics Market by Robot Type: Delta/Parallel Robots, 2022-2032, thousand units

Figure 34. Global Industrial Robotics Market by Robot Type: Collaborative Robots, 2022-2032, \$ mn

Figure 35. Global Industrial Robotics Market by Robot Type: Collaborative Robots, 2022-2032, thousand units

Figure 36. Global Industrial Robotics Market by Robot Type: Other Robot Types, 2022-2032, \$ mn

Figure 37. Global Industrial Robotics Market by Robot Type: Other Robot Types, 2022-2032, thousand units

Figure 38. Breakdown of Global Industrial Robotics Market by Application, 2022-2032, % of Sales Revenue

Figure 39. Global Addressable Market Cap in 2023-2032 by Application, Value (\$ mn) and Share (%)

Figure 40. Breakdown of Global Industrial Robotics Market by Application, 2022-2032, % of Shipment

Figure 41. Global Addressable Market Cap in 2023-2032 by Application, Shipment (thousand units) and Share (%)

Figure 42. Global Industrial Robotics Market by Application: Soldering & Welding, 2022-2032, \$ mn

Figure 43. Global Industrial Robotics Market by Application: Soldering & Welding, 2022-2032, thousand units

Figure 44. Global Industrial Robotics Market by Application: Material Handling,



2022-2032, \$ mn

Figure 45. Global Industrial Robotics Market by Application: Material Handling, 2022-2032, thousand units

Figure 46. Global Industrial Robotics Market by Application: Assembling & Disassembling, 2022-2032, \$ mn

Figure 47. Global Industrial Robotics Market by Application: Assembling &

Disassembling, 2022-2032, thousand units

Figure 48. Global Industrial Robotics Market by Application: Painting & Dispensing, 2022-2032, \$ mn

Figure 49. Global Industrial Robotics Market by Application: Painting & Dispensing, 2022-2032, thousand units

Figure 50. Global Industrial Robotics Market by Application: Milling & Grinding, 2022-2032, \$ mn

Figure 51. Global Industrial Robotics Market by Application: Milling & Grinding, 2022-2032, thousand units

Figure 52. Global Industrial Robotics Market by Application: Cutting & Processing, 2022-2032, \$ mn

Figure 53. Global Industrial Robotics Market by Application: Cutting & Processing, 2022-2032, thousand units

Figure 54. Global Industrial Robotics Market by Application: Other Applications, 2022-2032, \$ mn

Figure 55. Global Industrial Robotics Market by Application: Other Applications, 2022-2032, thousand units

Figure 56. Breakdown of Global Industrial Robotics Market by Component, 2022-2032, % of Revenue

Figure 57. Global Addressable Market Cap in 2023-2032 by Component, Value (\$ mn) and Share (%)

Figure 58. Global Industrial Robotics Market by Component: Robot Controller Unit, 2022-2032, \$ mn

Figure 59. Global Industrial Robotics Market by Component: Robotic Arm, 2022-2032, \$ mn

Figure 60. Global Industrial Robotics Market by Component: End Effector, 2022-2032, \$ mn

Figure 61. Global Industrial Robotics Market by Component: Drive, 2022-2032, \$ mn

Figure 62. Global Industrial Robotics Market by Component: Sensors, 2022-2032, \$ mn

Figure 63. Global Industrial Robotics Market by Component: Power Supply, 2022-2032, \$ mn

Figure 64. Global Industrial Robotics Market by Component: Motors, 2022-2032, \$ mn

Figure 65. Global Industrial Robotics Market by Component: Other Components,



2022-2032, \$ mn

Figure 66. Breakdown of Global Industrial Robotics Market by Configuration, 2022-2032, % of Revenue

Figure 67. Global Addressable Market Cap in 2023-2032 by Configuration, Value (\$ mn) and Share (%)

Figure 68. Global Industrial Robotics Market by Configuration: Mounted Robots, 2022-2032, \$ mn

Figure 69. Global Industrial Robotics Market by Configuration: Mobile Robots, 2022-2032, \$ mn

Figure 70. Global Industrial Robotics Market by Configuration: Cobots/Collaborative Robots, 2022-2032, \$ mn

Figure 71. Breakdown of Global Industrial Robotics Market by Payload, 2022-2032, % of Revenue

Figure 72. Global Addressable Market Cap in 2023-2032 by Payload, Value (\$ mn) and Share (%)

Figure 73. Global Industrial Robotics Market by Payload: Figure 74. Global Industrial Robotics Market by Payload: 20-80 KG, 2022-2032, \$ mn

Figure 75. Global Industrial Robotics Market by Payload: 80-300 KG, 2022-2032, \$ mn Figure 76. Global Industrial Robotics Market by Payload: 300-1000 KG, 2022-2032, \$ mn

Figure 77. Global Industrial Robotics Market by Payload: 1000-3000 KG, 2022-2032, \$ mn

Figure 78. Global Industrial Robotics Market by Payload: > 3000 KG, 2022-2032, \$ mn Figure 79. Breakdown of Global Industrial Robotics Market by Industry Vertical, 2022-2032, % of Revenue

Figure 80. Global Addressable Market Cap in 2023-2032 by Industry Vertical, Value (\$ mn) and Share (%)

Figure 81. Breakdown of Global Industrial Robotics Market by Industry Vertical, 2022-2032, % of Shipment

Figure 82. Global Addressable Market Cap in 2023-2032 by Industry Vertical, Shipment (thousand units) and Share (%)

Figure 83. Global Industrial Robotics Market by Industry Vertical: Automotive, 2022-2032, \$ mn

Figure 84. Global Industrial Robotics Market by Industry Vertical: Automotive, 2022-2032, thousand units

Figure 85. Global Industrial Robotics Market by Industry Vertical: Electrical & Electronics, 2022-2032, \$ mn

Figure 86. Global Industrial Robotics Market by Industry Vertical: Electrical & Electronics, 2022-2032, thousand units



Figure 87. Global Industrial Robotics Market by Industry Vertical: Metal & Machinery, 2022-2032, \$ mn

Figure 88. Global Industrial Robotics Market by Industry Vertical: Metal & Machinery, 2022-2032, thousand units

Figure 89. Global Industrial Robotics Market by Industry Vertical: Chemicals, Rubber & Plastics, 2022-2032, \$ mn

Figure 90. Global Industrial Robotics Market by Industry Vertical: Chemicals, Rubber & Plastics, 2022-2032, thousand units

Figure 91. Global Industrial Robotics Market by Industry Vertical: Medical & Pharmaceutical, 2022-2032, \$ mn

Figure 92. Global Industrial Robotics Market by Industry Vertical: Medical & Pharmaceutical, 2022-2032, thousand units

Figure 93. Global Industrial Robotics Market by Industry Vertical: Food & Agriculture, 2022-2032, \$ mn

Figure 94. Global Industrial Robotics Market by Industry Vertical: Food & Agriculture, 2022-2032, thousand units

Figure 95. Global Industrial Robotics Market by Industry Vertical: Other Industry Verticals, 2022-2032, \$ mn

Figure 96. Global Industrial Robotics Market by Industry Vertical: Other Industry Verticals, 2022-2032, thousand units

Figure 97. Global Market Snapshot by Region

Figure 98. Geographic Spread of Worldwide Industrial Robotics Market, 2022-2032, % of Sales Revenue

Figure 99. Global Addressable Market Cap in 2023-2032 by Region, Value (\$ mn) and Share (%)

Figure 100. Geographic Spread of Worldwide Industrial Robotics Market, 2022-2032, % of Shipment

Figure 101. Global Addressable Market Cap in 2023-2032 by Region, Shipment (thousand units) and Share (%)

Figure 102. North American Industrial Robotics Market, 2022-2032, \$ mn

Figure 103. North American Industrial Robotics Market, 2022-2032, thousand units

Figure 104. Breakdown of North America Industrial Robotics Market by Country, 2022 and 2032, % of Revenue

Figure 105. Contribution to North America 2023-2032 Cumulative Market by Country, Value (\$ mn) and Share (%)

Figure 106. Breakdown of North America Industrial Robotics Market by Country, 2022 and 2032, % of Shipment

Figure 107. Contribution to North America 2023-2032 Cumulative Market by Country, Shipment (thousand units) and Share (%)



- Figure 108. U.S. Industrial Robotics Market, 2022-2032, \$ mn
- Figure 109. Canada Industrial Robotics Market, 2022-2032, \$ mn
- Figure 110. Industrial Robotics Market in Mexico, 2022-2032, \$ mn
- Figure 111. European Industrial Robotics Market, 2022-2032, \$ mn
- Figure 112. European Industrial Robotics Market, 2022-2032, thousand units
- Figure 113. Breakdown of European Industrial Robotics Market by Country, 2022 and 2032, % of Revenue
- Figure 114. Contribution to Europe 2023-2032 Cumulative Market by Country, Value (\$mn) and Share (%)
- Figure 115. Breakdown of European Industrial Robotics Market by Country, 2022 and 2032, % of Shipment
- Figure 116. Contribution to Europe 2023-2032 Cumulative Market by Country, Shipment (thousand units) and Share (%)
- Figure 117. Industrial Robotics Market in Germany, 2022-2032, \$ mn
- Figure 118. Industrial Robotics Market in U.K., 2022-2032, \$ mn
- Figure 119. Industrial Robotics Market in France, 2022-2032, \$ mn
- Figure 120. Industrial Robotics Market in Spain, 2022-2032, \$ mn
- Figure 121. Industrial Robotics Market in Italy, 2022-2032, \$ mn
- Figure 122. Industrial Robotics Market in Russia, 2022-2032, \$ mn
- Figure 123. Industrial Robotics Market in Rest of Europe, 2022-2032, \$ mn
- Figure 124. Asia-Pacific Industrial Robotics Market, 2022-2032, \$ mn
- Figure 125. Asia-Pacific Industrial Robotics Market, 2022-2032, thousand units
- Figure 126. Breakdown of APAC Industrial Robotics Market by Country/Region, 2022 and 2032, % of Revenue
- Figure 127. Contribution to APAC 2023-2032 Cumulative Market by Country, Value (\$mn) and Share (%)
- Figure 128. Breakdown of APAC Industrial Robotics Market by Country/Region, 2022 and 2032, % of Shipment
- Figure 129. Contribution to APAC 2023-2032 Cumulative Market by Country, Shipment (thousand units) and Share (%)
- Figure 130. Industrial Robotics Market in Japan, 2022-2032, \$ mn
- Figure 131. Industrial Robotics Market in China, 2022-2032, \$ mn
- Figure 132. Industrial Robotics Market in Taiwan, 2022-2032, \$ mn
- Figure 133. Industrial Robotics Market in India, 2022-2032, \$ mn
- Figure 134. Industrial Robotics Market in South Korea, 2022-2032, \$ mn
- Figure 135. Industrial Robotics Market in Rest of APAC, 2022-2032, \$ mn
- Figure 136. South America Industrial Robotics Market, 2022-2032, \$ mn
- Figure 137. South America Industrial Robotics Market, 2022-2032, thousand units
- Figure 138. Breakdown of South America Industrial Robotics Market by Country, 2022



and 2032, % of Revenue

Figure 139. Contribution to South America 2023-2032 Cumulative Market by Country, Value (\$ mn) and Share (%)

Figure 140. Breakdown of South America Industrial Robotics Market by Country, 2022 and 2032, % of Shipment

Figure 141. Contribution to South America 2023-2032 Cumulative Market by Country, Shipment (thousand units) and Share (%)

Figure 142. Industrial Robotics Market in Argentina, 2022-2032, \$ mn

Figure 143. Industrial Robotics Market in Brazil, 2022-2032, \$ mn

Figure 144. Industrial Robotics Market in Chile, 2022-2032, \$ mn

Figure 145. Industrial Robotics Market in Rest of South America, 2022-2032, \$ mn

Figure 146. Industrial Robotics Market in Middle East and Africa (MEA), 2022-2032, \$ mn

Figure 147. Industrial Robotics Market in Middle East and Africa (MEA), 2022-2032, thousand units

Figure 148. Breakdown of MEA Industrial Robotics Market by Country, 2022 and 2032, % of Revenue

Figure 149. Contribution to MEA 2023-2032 Cumulative Market by Country, Value (\$ mn) and Share (%)

Figure 150. Breakdown of MEA Industrial Robotics Market by Country, 2022 and 2032, % of Shipment

Figure 151. Contribution to MEA 2023-2032 Cumulative Market by Country, Shipment (thousand units) and Share (%)

Figure 152. Industrial Robotics Market in UAE, 2022-2032, \$ mn

Figure 153. Industrial Robotics Market in Saudi Arabia, 2022-2032, \$ mn

Figure 154. Industrial Robotics Market in Qatar, 2022-2032, \$ mn

Figure 155. Growth Stage of Global Industrial Robotics Industry over the Forecast Period



I would like to order

Product name: Global Industrial Robotics Market 2022-2032 by Subsystem (Robot Machines, Software,

Peripherals & System Engineering), Robot Type, Application, Component, Configuration (Mounted, Mobile, Cobots), Payload, Industry Vertical, and Region: Trend Forecast and

Growth Opportunity

Product link: https://marketpublishers.com/r/G5A9DB51F507EN.html

Price: US\$ 2,788.00 (Single User License / Electronic Delivery)

If you want to order Corporate License or Hard Copy, please, contact our Customer

Service:

info@marketpublishers.com

Payment

First name:

To pay by Credit Card (Visa, MasterCard, American Express, PayPal), please, click button on product page https://marketpublishers.com/r/G5A9DB51F507EN.html

To pay by Wire Transfer, please, fill in your contact details in the form below:

Last name:	
Email:	
Company:	
Address:	
City:	
Zip code:	
Country:	
Tel:	
Fax:	
Your message:	
•	**All fields are required
(Custumer signature

Please, note that by ordering from marketpublishers.com you are agreeing to our Terms & Conditions at https://marketpublishers.com/docs/terms.html



To place an order via fax simply print this form, fill in the information below and fax the completed form to $+44\ 20\ 7900\ 3970$