

Europe Clinical Trials Market 2022-2031 by Product Category (Drugs, Devices, Procedures), Phase (I, II, III, IV), Design (Interventional, Observational, Expanded Access), Service Type (Site Identification, Lab Services, Supply & Logistic, Decentralized Services), Indication (Oncology, Infectious Diseases, Cardiology, Obesity, Diabetes, Neurology), End User, and Country: Trend Forecast and Growth Opportunity

https://marketpublishers.com/r/EB864752658EEN.html

Date: April 2023

Pages: 186

Price: US\$ 2,720.00 (Single User License)

ID: EB864752658EEN

Abstracts

Europe clinical trials market was valued at valued at \$10,939.1 million in 2022 and will grow by 6.4% annually over 2022-2031, driven by the increasing number of clinical trials and increase in demand for novel therapies, rising prevalence on chronic diseases such as cancer and diabetes, the outbreak of tropical and infectious diseases such as COVID-19, and the increase in government initiatives and R&D investments.

Highlighted with 99 tables and 79 figures, this 186-page report "Europe Clinical Trials Market 2022-2031 by Product Category (Drugs, Devices, Procedures), Phase (I, II, III, IV), Design (Interventional, Observational, Expanded Access), Service Type (Site Identification, Lab Services, Supply & Logistic, Decentralized Services), Indication (Oncology, Infectious Diseases, Cardiology, Obesity, Diabetes, Neurology), End User, and Country: Trend Forecast and Growth Opportunity" is based on a comprehensive research of the entire Europe clinical trials market and all its sub-segments through extensively detailed classifications. Profound analysis and assessment are generated from premium primary and secondary information sources with inputs derived from industry professionals across the value chain. The report is based on studies on 2021-2022 and provides forecast from 2023 till 2031 with 2022 as the base year.



(Please note: The report will be updated before delivery so that the latest historical year is the base year and the forecast covers at least 5 years over the base year.)

In-depth qualitative analyses include identification and investigation of the following aspects:

Market Structure

Growth Drivers

Restraints and Challenges

Emerging Product Trends & Market Opportunities

Porter's Fiver Forces

The trend and outlook of Europe market is forecast in optimistic, balanced, and conservative view by taking into account of COVID-19 and Russia-Ukraine conflict. The balanced (most likely) projection is used to quantify Europe clinical trials market in every aspect of the classification from perspectives of Product Category, Phase, Design, Service Type, Indication, End User, and Country.

Based on Product Category, the Europe market is segmented into the following submarkets with annual revenue (\$ mn) for 2022-2031 included in each section.

Trials of Drugs

Small Molecule Drugs

Vaccines

Cell & Gene Therapy

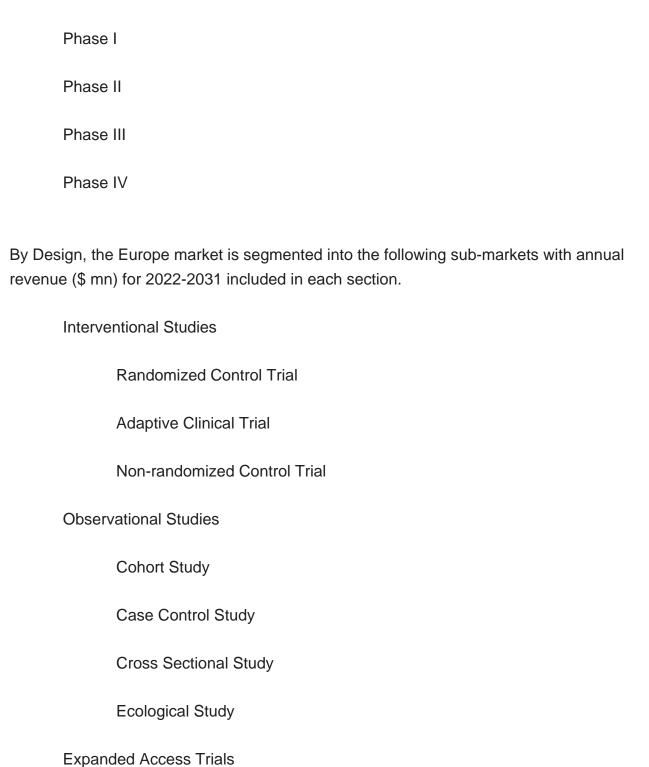
Other Drugs

Trials of Devices



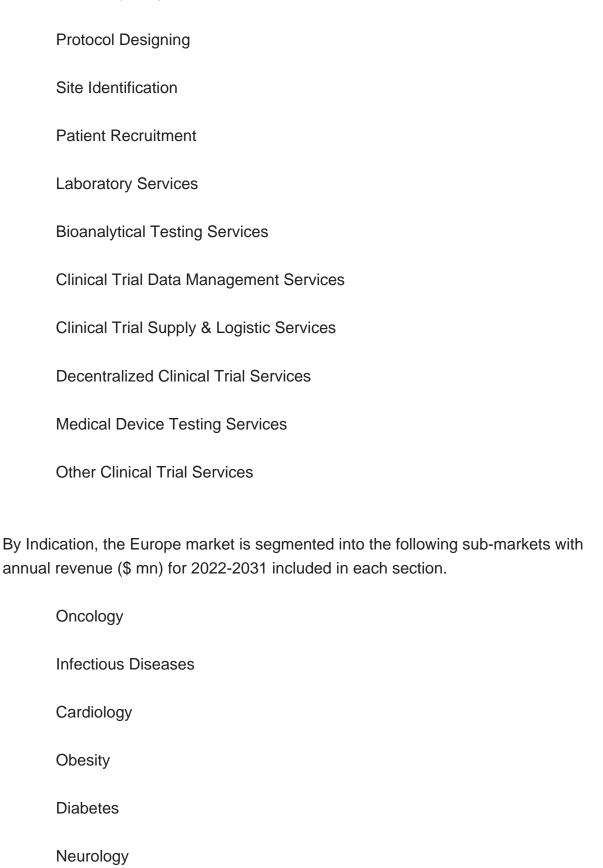
Trials of Procedures

Based on Phase, the Europe market is segmented into the following sub-markets with annual revenue (\$ mn) for 2022-2031 included in each section.

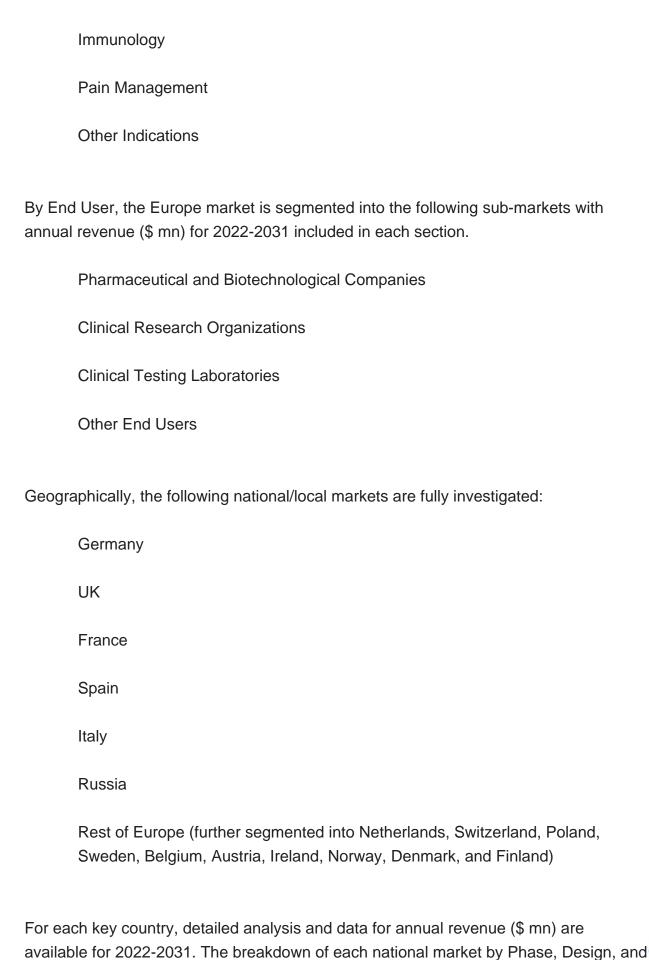




By Service Type, the Europe market is segmented into the following sub-markets with annual revenue (\$ mn) for 2022-2031 included in each section.







Europe Clinical Trials Market 2022-2031 by Product Category (Drugs, Devices, Procedures), Phase (I, II, III, I...



Indication over the forecast years are also included.

The report also covers the current competitive scenario and the predicted trend; and profiles key vendors including market leaders and important emerging players.

Selected Key Players:		
Accell Clinical Research LLC		
Charles River Laboratories		
ClinDatrix Inc		
Clinipace		
Eli Lilly and Company		
F. Hoffmann-La Roche Ltd.		
ICON PLC		
IQVIA Holdings, Inc.		
Laboratory Corporation of America (Covance Inc.)		
Novo Nordisk AS		
PAREXEL International Corporation		
Pfizer Inc.		
Pharmaceutical Product Development LLC		
PhlexEurope		
PRA Health Sciences		

Sanofi SA



SGS SA (SGS Life Scien	ces)
------------------------	------

Syneos Health Inc.

Wuxi AppTec Inc.

(Please note: The report will be updated before delivery so that the latest historical year is the base year and the forecast covers at least 5 years over the base year.)



Contents

1 INTRODUCTION

- 1.1 Industry Definition and Research Scope
 - 1.1.1 Industry Definition
 - 1.1.2 Research Scope
- 1.2 Research Methodology
 - 1.2.1 Overview of Market Research Methodology
 - 1.2.2 Market Assumption
 - 1.2.3 Secondary Data
 - 1.2.4 Primary Data
 - 1.2.5 Data Filtration and Model Design
 - 1.2.6 Market Size/Share Estimation
 - 1.2.7 Research Limitations
- 1.3 Executive Summary

2 MARKET OVERVIEW AND DYNAMICS

- 2.1 Market Size and Forecast
 - 2.1.1 Impact of COVID-19 on World Economy
 - 2.1.2 Impact of COVID-19 on the Market
 - 2.1.3 Impact of Russia-Ukraine Conflict: War Slows Economic Recovery
- 2.2 Major Growth Drivers
- 2.3 Market Restraints and Challenges
- 2.4 Emerging Opportunities and Market Trends
- 2.5 Porter's Fiver Forces Analysis

3 SEGMENTATION OF EUROPE MARKET BY PRODUCT CATEGORY

- 3.1 Market Overview by Product Category
- 3.2 Trials of Drugs
- 3.2.1 Small Molecule Drugs
- 3.2.2 Vaccines
- 3.2.3 Cell & Gene Therapy
- 3.2.4 Other Drugs
- 3.3 Trials of Devices
- 3.4 Trials of Procedures



4 SEGMENTATION OF EUROPE MARKET BY PHASE

- 4.1 Market Overview by Phase
- 4.2 Phase I
- 4.3 Phase II
- 4.4 Phase III
- 4.5 Phase IV

5 SEGMENTATION OF EUROPE MARKET BY DESIGN

- 5.1 Market Overview by Design
- 5.2 Interventional Studies
 - 5.2.1 Randomized Control Trial
 - 5.2.2 Adaptive Clinical Trial
 - 5.2.3 Non-randomized Control Trial
- 5.3 Observational Studies
 - 5.3.1 Cohort Study
 - 5.3.2 Case Control Study
 - 5.3.3 Cross Sectional Study
 - 5.3.4 Ecological Study
- 5.4 Expanded Access Trials

6 SEGMENTATION OF EUROPE MARKET BY SERVICE TYPE

- 6.1 Market Overview by Service Type
- 6.2 Protocol Designing
- 6.3 Site Identification
- 6.4 Patient Recruitment
- 6.5 Laboratory Services
- 6.6 Bioanalytical Testing Services
- 6.7 Clinical Trial Data Management Services
- 6.8 Clinical Trial Supply & Logistic Services
- 6.9 Decentralized Clinical Trial Services
- 6.10 Medical Device Testing Services
- 6.11 Other Clinical Trial Services

7 SEGMENTATION OF EUROPE MARKET BY INDICATION

7.1 Market Overview by Indication



- 7.2 Oncology
- 7.3 Infectious Diseases
- 7.4 Cardiology
- 7.5 Obesity
- 7.6 Diabetes
- 7.7 Neurology
- 7.8 Immunology
- 7.9 Pain Management
- 7.10 Other Indications

8 SEGMENTATION OF EUROPE MARKET BY END USER

- 8.1 Market Overview by End User
- 8.2 Pharmaceutical and Biotechnological Companies
- 8.3 Clinical Research Organizations
- 8.4 Clinical Testing Laboratories
- 8.5 Other End Users

9 EUROPEAN MARKET 2021-2031 BY COUNTRY

- 9.1 Overview of European Market
- 9.2 Germany
- 9.3 U.K.
- 9.4 France
- 9.5 Spain
- 9.6 Italy
- 9.7 Russia
- 9.8 Rest of European Market

10 COMPETITIVE LANDSCAPE

- 10.1 Overview of Key Vendors
- 10.2 New Product Launch, Partnership, Investment, and M&A
- 10.3 Company Profiles

Accell Clinical Research LLC

Charles River Laboratories

ClinDatrix Inc

Clinipace

Eli Lilly and Company



F. Hoffmann-La Roche Ltd.

ICON PLC

IQVIA Holdings, Inc.

Laboratory Corporation of America (Covance Inc.)

Novo Nordisk AS

PAREXEL International Corporation

Pfizer Inc.

Pharmaceutical Product Development LLC

Phlexglobal

PRA Health Sciences

Sanofi SA

SGS SA (SGS Life Sciences)

Syneos Health Inc.

Wuxi AppTec Inc.

RELATED REPORTS



List Of Tables

LIST OF TABLES:

- Table 1. Snapshot of Europe Clinical Trials Market in Balanced Perspective, 2022-2031
- Table 2. Total Number of Registered Clinical Studies Worldwide, 2010-2021
- Table 3. World Economic Outlook, 2021-2031
- Table 4. World Economic Outlook, 2021-2023
- Table 5. Scenarios for Economic Impact of Ukraine Crisis
- Table 6. World Health Spending by Region, \$ bn, 2013-2020
- Table 7. Main Product Trends and Market Opportunities in Europe Clinical Trials Market
- Table 8. Europe Clinical Trials Market by Product Category, 2021-2031, \$ mn
- Table 9. Europe Clinical Trials Market: Trials of Drugs by Drug Type, 2021-2031, \$ mn
- Table 10. Europe Clinical Trials Market by Phase, 2021-2031, \$ mn
- Table 11. Europe Clinical Trials Market by Design, 2021-2031, \$ mn
- Table 12. Europe Clinical Trials Market: Interventional Studies by Segment, 2021-2031, \$ mn
- Table 13. Europe Clinical Trials Market: Observational Studies by Segment, 2021-2031, \$ mn
- Table 14. Europe Clinical Trials Market by Service Type, 2021-2031, \$ mn
- Table 15. Europe Clinical Trials Market by Indication, 2021-2031, \$ mn
- Table 16. Europe Clinical Trials Market by End User, 2021-2031, \$ mn
- Table 17. Europe Clinical Trials Market by Country, 2021-2031, \$ mn
- Table 18. Germany Clinical Trials Market by Phase, 2021-2031, \$ mn
- Table 19. Germany Clinical Trials Market by Design, 2021-2031, \$ mn
- Table 20. Germany Clinical Trials Market by Indication, 2021-2031, \$ mn
- Table 21. U.K. Clinical Trials Market by Phase, 2021-2031, \$ mn
- Table 22. U.K. Clinical Trials Market by Design, 2021-2031, \$ mn
- Table 23. U.K. Clinical Trials Market by Indication, 2021-2031, \$ mn
- Table 24. France Clinical Trials Market by Phase, 2021-2031, \$ mn
- Table 25. France Clinical Trials Market by Design, 2021-2031, \$ mn
- Table 26. France Clinical Trials Market by Indication, 2021-2031, \$ mn
- Table 27. Spain Clinical Trials Market by Phase, 2021-2031, \$ mn
- Table 28. Spain Clinical Trials Market by Design, 2021-2031, \$ mn
- Table 29. Spain Clinical Trials Market by Indication, 2021-2031, \$ mn
- Table 30. Italy Clinical Trials Market by Phase, 2021-2031, \$ mn
- Table 31. Italy Clinical Trials Market by Design, 2021-2031, \$ mn
- Table 32. Italy Clinical Trials Market by Indication, 2021-2031, \$ mn
- Table 33. Russia Clinical Trials Market by Phase, 2021-2031, \$ mn



- Table 34. Russia Clinical Trials Market by Design, 2021-2031, \$ mn
- Table 35. Russia Clinical Trials Market by Indication, 2021-2031, \$ mn
- Table 36. Clinical Trials Market in Rest of Europe by Country, 2021-2031, \$ mn
- Table 37. Percentage of Registered Studies by Location (as of February 24, 2022)
- Table 38. Percentage of Recruiting Studies by Location (as of February 24, 2022)
- Table 39. Accell Clinical Research LLC: Company Snapshot
- Table 40. Accell Clinical Research LLC: Business Segmentation
- Table 41. Accell Clinical Research LLC: Product Portfolio
- Table 42. Charles River Laboratories: Company Snapshot
- Table 43. Charles River Laboratories: Product Portfolio
- Table 44. Charles River Laboratories: Breakdown of Revenue by Division
- Table 45. Charles River Laboratories: Breakdown of Revenue by Region
- Table 46. ClinDatrix Inc: Company Snapshot
- Table 47. Clinipace: Company Snapshot
- Table 48. Clinipace: Product Portfolio
- Table 49. Eli Lilly and Company: Company Snapshot
- Table 50. Eli Lilly and Company: Pharmaceutical Brands
- Table 51. Eli Lilly and Company: Clinical Trial Service
- Table 52. Eli Lilly and Company: Breakdown of Revenue by Therapeutic Area
- Table 53. Eli Lilly and Company: Breakdown of Revenue by Region
- Table 54. F. Hoffmann-La Roche: Company Snapshot
- Table 55. F. Hoffmann-La Roche: Clinical Trial Service
- Table 56. F. Hoffmann-La Roche: Business Segmentation
- Table 57. F. Hoffmann-La Roche: Revenue by Region
- Table 58. ICON Plc: Company Snapshot
- Table 59. ICON Plc: Business Segmentation
- Table 60. ICON Plc: Product Portfolio
- Table 61. ICON Plc: Revenue by Region, 2020, %
- Table 62. IQVIA Holdings Inc.: Company Snapshot
- Table 63. IQVIA Holdings Inc.: Business Segmentation
- Table 64. IQVIA Holdings Inc.: Revenue by Region, 2020, %
- Table 65. IQVIA Holdings Inc.: Product Portfolio
- Table 66. Covance Inc.: Company Snapshot
- Table 67. Covance Inc.: Product Portfolio
- Table 68. Covance Inc.: Revenue by Region, 2020, %
- Table 69. Novo Nordisk: Company Snapshot
- Table 70. Novo Nordisk: Product Portfolio
- Table 71. Novo Nordisk: Breakdown of Revenue by Business Segment
- Table 72. Novo Nordisk: Breakdown of Revenue by Region



- Table 73. PAREXEL International Corporation: Company Snapshot
- Table 74. PAREXEL International Corporation: Business Segmentation
- Table 75. PAREXEL International Corporation: Revenue by Region, 2018, %
- Table 76. PAREXEL International Corporation: Product Portfolio
- Table 77. Pfizer Inc.: Company Snapshot
- Table 78. Pfizer Inc.: Business Segmentation
- Table 79. Pfizer Inc.: Breakdown of Revenue by Product Category
- Table 80. Pfizer Inc.: Breakdown of Revenue by Region
- Table 81. Pfizer Inc.: Product Portfolio
- Table 82. Pfizer Inc.: Revenue, 2018-2020, \$ bn
- Table 83. Pharmaceutical Product Development LLC (PPD): Company Snapshot
- Table 84. Pharmaceutical Product Development LLC (PPD): Breakdown of Revenue by Division
- Table 85. Pharmaceutical Product Development LLC (PPD): Breakdown of Revenue by Region
- Table 86. Phlexglobal: Company Snapshot
- Table 87. PRA Health Sciences Inc.: Company Snapshot
- Table 88. PRA Health Sciences Inc.: Business Segmentation
- Table 89. PRA Health Sciences Inc.: Revenue by Region, 2018, %
- Table 90. Sanofi: Company Snapshot
- Table 91. Sanofi: Business Segmentation
- Table 92. Sanofi: Breakdown of Revenue by Region
- Table 93. SGS SA (SGS Life Sciences): Company Snapshot
- Table 94. SGS SA (SGS Life Sciences): Business Segmentation
- Table 95. SGS SA (SGS Life Sciences): Revenue by Region, 2018, %
- Table 96. Syneos Health Inc.: Company Snapshot
- Table 97. Syneos Health Inc.: Business Segmentation
- Table 98. Syneos Health Inc.: Revenue by Region, 2020, %
- Table 99. WuXi AppTec Inc.: Company Snapshot



List Of Figures

LIST OF FIGURES:

- Figure 1. Research Method Flow Chart
- Figure 2. Bottom-up Approach and Top-down Approach for Market Estimation
- Figure 3. Europe Market Forecast in Optimistic, Conservative and Balanced Perspectives, 2022-2031
- Figure 4. Europe Clinical Trials Market, 2021-2031, \$ mn
- Figure 5. Impact of COVID-19 on Business
- Figure 6. Primary Drivers and Impact Factors of Europe Clinical Trials Market
- Figure 7. Percentage of Trial Participants by Country, 2015-2019
- Figure 8. Leading Causes of Death in the World, 2000 and 2019, million
- Figure 9. Worldwide Geriatric Population (60 years and above) by Regions, 2015 & 2030, million
- Figure 10. World Population 65 and Over, % of Total Population, 1950-2060
- Figure 11. Primary Restraints and Impact Factors of Europe Clinical Trials Market
- Figure 12. Investment Opportunity Analysis
- Figure 13. Porter's Fiver Forces Analysis of Europe Clinical Trials Market
- Figure 14. Breakdown of Europe Clinical Trials Market by Product Category, 2021-2031, % of Revenue
- Figure 15. Europe Addressable Market Cap in 2023-2031 by Product Category, Value (\$ mn) and Share (%)
- Figure 16. Europe Clinical Trials Market by Product Category: Trials of Drugs, 2021-2031, \$ mn
- Figure 17. Europe Clinical Trials Market by Trials of Drugs: Small Molecule Drugs, 2021-2031, \$ mn
- Figure 18. Europe Clinical Trials Market by Trials of Drugs: Vaccines, 2021-2031, \$ mn
- Figure 19. Europe Clinical Trials Market by Trials of Drugs: Cell & Gene Therapy,
- 2021-2031, \$ mn
- Figure 20. Europe Clinical Trials Market by Trials of Drugs: Other Drugs, 2021-2031, \$ mn
- Figure 21. Europe Clinical Trials Market by Product Category: Trials of Devices, 2021-2031, \$ mn
- Figure 22. Europe Clinical Trials Market by Product Category: Trials of Procedures, 2021-2031, \$ mn
- Figure 23. Breakdown of Europe Clinical Trials Market by Phase, 2021-2031, % of Sales Revenue
- Figure 24. Europe Addressable Market Cap in 2023-2031 by Phase, Value (\$ mn) and



- Share (%)
- Figure 25. Europe Clinical Trials Market by Phase: Phase I, 2021-2031, \$ mn
- Figure 26. Europe Clinical Trials Market by Phase: Phase II, 2021-2031, \$ mn
- Figure 27. Europe Clinical Trials Market by Phase: Phase III, 2021-2031, \$ mn
- Figure 28. Europe Clinical Trials Market by Phase: Phase IV, 2021-2031, \$ mn
- Figure 29. Breakdown of Europe Clinical Trials Market by Design, 2021-2031, % of Sales Revenue
- Figure 30. Europe Addressable Market Cap in 2023-2031 by Design, Value (\$ mn) and Share (%)
- Figure 31. Europe Clinical Trials Market by Design: Interventional Studies, 2021-2031, \$ mn
- Figure 32. Europe Clinical Trials Market by Interventional Studies: Randomized Control Trial, 2021-2031, \$ mn
- Figure 33. Europe Clinical Trials Market by Interventional Studies: Adaptive Clinical Trial, 2021-2031, \$ mn
- Figure 34. Europe Clinical Trials Market by Interventional Studies: Non-randomized Control Trial, 2021-2031, \$ mn
- Figure 35. Europe Clinical Trials Market by Design: Observational Studies, 2021-2031, \$ mn
- Figure 36. Europe Clinical Trials Market by Observational Studies: Cohort Study, 2021-2031, \$ mn
- Figure 37. Europe Clinical Trials Market by Observational Studies: Case Control Study, 2021-2031, \$ mn
- Figure 38. Europe Clinical Trials Market by Observational Studies: Cross Sectional Study, 2021-2031, \$ mn
- Figure 39. Europe Clinical Trials Market by Observational Studies: Ecological Study, 2021-2031, \$ mn
- Figure 40. Europe Clinical Trials Market by Design: Expanded Access Trials, 2021-2031, \$ mn
- Figure 41. Breakdown of Europe Clinical Trials Market by Service Type, 2021-2031, % of Revenue
- Figure 42. Europe Addressable Market Cap in 2023-2031 by Service Type, Value (\$ mn) and Share (%)
- Figure 43. Europe Clinical Trials Market by Service Type: Protocol Designing, 2021-2031, \$ mn
- Figure 44. Europe Clinical Trials Market by Service Type: Site Identification, 2021-2031, \$ mn
- Figure 45. Europe Clinical Trials Market by Service Type: Patient Recruitment, 2021-2031, \$ mn



- Figure 46. Europe Clinical Trials Market by Service Type: Laboratory Services, 2021-2031, \$ mn
- Figure 47. Europe Clinical Trials Market by Service Type: Bioanalytical Testing Services, 2021-2031, \$ mn
- Figure 48. Europe Clinical Trials Market by Service Type: Clinical Trial Data Management Services, 2021-2031, \$ mn
- Figure 49. Europe Clinical Trials Market by Service Type: Clinical Trial Supply & Logistic Services, 2021-2031, \$ mn
- Figure 50. Europe Clinical Trials Market by Service Type: Decentralized Clinical Trial Services, 2021-2031, \$ mn
- Figure 51. Europe Clinical Trials Market by Service Type: Medical Device Testing Services, 2021-2031, \$ mn
- Figure 52. Europe Clinical Trials Market by Service Type: Other Clinical Trial Services, 2021-2031, \$ mn
- Figure 53. Breakdown of Europe Clinical Trials Market by Indication, 2021-2031, % of Revenue
- Figure 54. Europe Addressable Market Cap in 2023-2031 by Indication, Value (\$ mn) and Share (%)
- Figure 55. Europe Clinical Trials Market by Indication: Oncology, 2021-2031, \$ mn
- Figure 56. Europe Clinical Trials Market by Indication: Infectious Diseases, 2021-2031, \$mn
- Figure 57. Europe Clinical Trials Market by Indication: Cardiology, 2021-2031, \$ mn
- Figure 58. Europe Clinical Trials Market by Indication: Obesity, 2021-2031, \$ mn
- Figure 59. Europe Clinical Trials Market by Indication: Diabetes, 2021-2031, \$ mn
- Figure 60. Europe Clinical Trials Market by Indication: Neurology, 2021-2031, \$ mn
- Figure 61. Europe Clinical Trials Market by Indication: Immunology, 2021-2031, \$ mn
- Figure 62. Europe Clinical Trials Market by Indication: Pain Management, 2021-2031, \$ mn
- Figure 63. Europe Clinical Trials Market by Indication: Other Indications, 2021-2031, \$
- Figure 64. Breakdown of Europe Clinical Trials Market by End User, 2021-2031, % of Revenue
- Figure 65. Europe Addressable Market Cap in 2023-2031 by End User, Value (\$ mn) and Share (%)
- Figure 66. Europe Clinical Trials Market by End User: Pharmaceutical and Biotechnological Companies, 2021-2031, \$ mn
- Figure 67. Europe Clinical Trials Market by End User: Clinical Research Organizations, 2021-2031, \$ mn
- Figure 68. Europe Clinical Trials Market by End User: Clinical Testing Laboratories,



2021-2031, \$ mn

Figure 69. Europe Clinical Trials Market by End User: Other End Users, 2021-2031, \$ mn

Figure 70. Breakdown of European Clinical Trials Market by Country, 2022 and 2031, % of Revenue

Figure 71. Contribution to Europe 2023-2031 Cumulative Market by Country, Value (\$mn) and Share (%)

Figure 72. Clinical Trials Market in Germany, 2021-2031, \$ mn

Figure 73. Clinical Trials Market in U.K., 2021-2031, \$ mn

Figure 74. Clinical Trials Market in France, 2021-2031, \$ mn

Figure 75. Clinical Trials Market in Spain, 2021-2031, \$ mn

Figure 76. Clinical Trials Market in Italy, 2021-2031, \$ mn

Figure 77. Clinical Trials Market in Russia, 2021-2031, \$ mn

Figure 78. Clinical Trials Market in Rest of Europe, 2021-2031, \$ mn

Figure 79. Growth Stage of Europe Clinical Trials Industry over the Forecast Period



I would like to order

Product name: Europe Clinical Trials Market 2022-2031 by Product Category (Drugs, Devices,

Procedures), Phase (I, II, III, IV), Design (Interventional, Observational, Expanded

Access), Service Type (Site Identification, Lab Services, Supply & Logistic, Decentralized Services), Indication (Oncology, Infectious Diseases, Cardiology, Obesity, Diabetes,

Neurology), End User, and Country: Trend Forecast and Growth Opportunity

Product link: https://marketpublishers.com/r/EB864752658EEN.html

Price: US\$ 2,720.00 (Single User License / Electronic Delivery)

If you want to order Corporate License or Hard Copy, please, contact our Customer

Service:

info@marketpublishers.com

Payment

First name:

To pay by Credit Card (Visa, MasterCard, American Express, PayPal), please, click button on product page https://marketpublishers.com/r/EB864752658EEN.html

To pay by Wire Transfer, please, fill in your contact details in the form below:

Last name:	
Email:	
Company:	
Address:	
City:	
Zip code:	
Country:	
Tel:	
Fax:	
Your message:	
	**All fields are required
	Custumer signature

Please, note that by ordering from marketpublishers.com you are agreeing to our Terms & Conditions at https://marketpublishers.com/docs/terms.html



To place an order via fax simply print this form, fill in the information below and fax the completed form to $+44\ 20\ 7900\ 3970$