

Global Hanfu Skirt Supply, Demand and Key Producers, 2023-2029

https://marketpublishers.com/r/G36DEA66E46BEN.html

Date: July 2023

Pages: 105

Price: US\$ 4,480.00 (Single User License)

ID: G36DEA66E46BEN

Abstracts

The global Hanfu Skirt market size is expected to reach \$ million by 2029, rising at a market growth of % CAGR during the forecast period (2023-2029).

The hanfu skirt is a kind of hanfu. The short jacket on the upper body and the skirt on the lower body are collectively called the hanfu skirt. It is a typical 'upper garment and lower garment' clothing system. It was the daily wear of ordinary people (women) until the early Tang Dynasty.

This report studies the global Hanfu Skirt production, demand, key manufacturers, and key regions.

This report is a detailed and comprehensive analysis of the world market for Hanfu Skirt, and provides market size (US\$ million) and Year-over-Year (YoY) Growth, considering 2022 as the base year. This report explores demand trends and competition, as well as details the characteristics of Hanfu Skirt that contribute to its increasing demand across many markets.

Highlights and key features of the study

Global Hanfu Skirt total production and demand, 2018-2029, (Units)

Global Hanfu Skirt total production value, 2018-2029, (USD Million)

Global Hanfu Skirt production by region & country, production, value, CAGR, 2018-2029, (USD Million) & (Units)



Global Hanfu Skirt consumption by region & country, CAGR, 2018-2029 & (Units)

U.S. VS China: Hanfu Skirt domestic production, consumption, key domestic manufacturers and share

Global Hanfu Skirt production by manufacturer, production, price, value and market share 2018-2023, (USD Million) & (Units)

Global Hanfu Skirt production by Type, production, value, CAGR, 2018-2029, (USD Million) & (Units)

Global Hanfu Skirt production by Application production, value, CAGR, 2018-2029, (USD Million) & (Units).

This reports profiles key players in the global Hanfu Skirt market based on the following parameters – company overview, production, value, price, gross margin, product portfolio, geographical presence, and key developments. Key companies covered as a part of this study include Guangzhou Riyue Huatang Clothing Design, Chengdu Returns to Han and Tang Culture, Nanchang Ziyi Mingtang Cultural Communication, Nanjing Tiansheng Jiahe Culture Media, Guangzhou Zhiyu Collection Clothing, Chengdu Lanruoting Culture Communication, Zhumadian Tianhan Clothing, Beijing Enterprises Culture Media and Hangzhou Hanchu Culture and Creativity, etc.

This report also provides key insights about market drivers, restraints, opportunities, new product launches or approvals, COVID-19 and Russia-Ukraine War Influence.

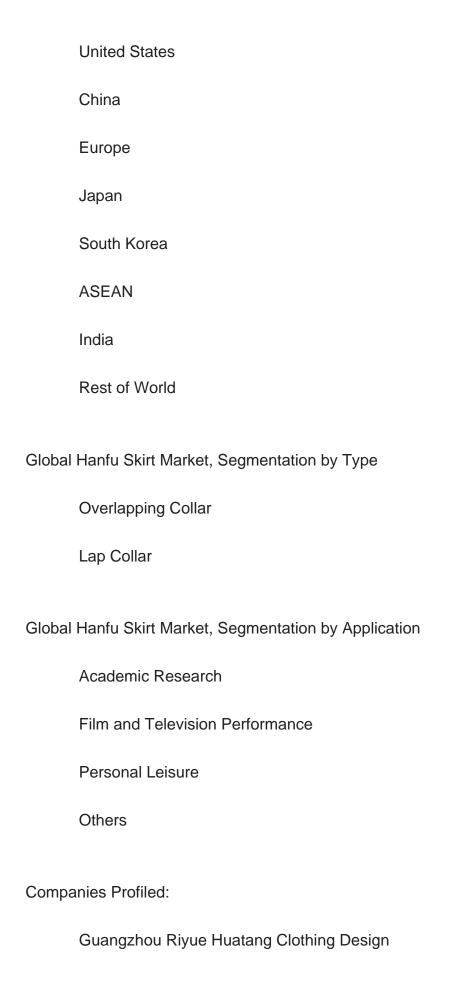
Stakeholders would have ease in decision-making through various strategy matrices used in analyzing the World Hanfu Skirt market.

Detailed Segmentation:

Each section contains quantitative market data including market by value (US\$ Millions), volume (production, consumption) & (Units) and average price (US\$/Unit) by manufacturer, by Type, and by Application. Data is given for the years 2018-2029 by year with 2022 as the base year, 2023 as the estimate year, and 2024-2029 as the forecast year.

Global Hanfu Skirt Market, By Region:







Chengdu Returns to Han and Tang Culture

Nanchang Ziyi Mingtang Cultural Communication

Nanjing Tiansheng Jiahe Culture Media

Guangzhou Zhiyu Collection Clothing

Chengdu Lanruoting Culture Communication

Zhumadian Tianhan Clothing

Beijing Enterprises Culture Media

Hangzhou Hanchu Culture and Creativity

Shaoxing Tayun Pavilion Cultural Media

Hanke Silk Road

Key Questions Answered

- 1. How big is the global Hanfu Skirt market?
- 2. What is the demand of the global Hanfu Skirt market?
- 3. What is the year over year growth of the global Hanfu Skirt market?
- 4. What is the production and production value of the global Hanfu Skirt market?
- 5. Who are the key producers in the global Hanfu Skirt market?
- 6. What are the growth factors driving the market demand?



Contents

1 SUPPLY SUMMARY

- 1.1 Hanfu Skirt Introduction
- 1.2 World Hanfu Skirt Supply & Forecast
 - 1.2.1 World Hanfu Skirt Production Value (2018 & 2022 & 2029)
 - 1.2.2 World Hanfu Skirt Production (2018-2029)
 - 1.2.3 World Hanfu Skirt Pricing Trends (2018-2029)
- 1.3 World Hanfu Skirt Production by Region (Based on Production Site)
 - 1.3.1 World Hanfu Skirt Production Value by Region (2018-2029)
 - 1.3.2 World Hanfu Skirt Production by Region (2018-2029)
 - 1.3.3 World Hanfu Skirt Average Price by Region (2018-2029)
- 1.3.4 North America Hanfu Skirt Production (2018-2029)
- 1.3.5 Europe Hanfu Skirt Production (2018-2029)
- 1.3.6 China Hanfu Skirt Production (2018-2029)
- 1.3.7 Japan Hanfu Skirt Production (2018-2029)
- 1.4 Market Drivers, Restraints and Trends
 - 1.4.1 Hanfu Skirt Market Drivers
 - 1.4.2 Factors Affecting Demand
 - 1.4.3 Hanfu Skirt Major Market Trends
- 1.5 Influence of COVID-19 and Russia-Ukraine War
 - 1.5.1 Influence of COVID-19
 - 1.5.2 Influence of Russia-Ukraine War

2 DEMAND SUMMARY

- 2.1 World Hanfu Skirt Demand (2018-2029)
- 2.2 World Hanfu Skirt Consumption by Region
 - 2.2.1 World Hanfu Skirt Consumption by Region (2018-2023)
 - 2.2.2 World Hanfu Skirt Consumption Forecast by Region (2024-2029)
- 2.3 United States Hanfu Skirt Consumption (2018-2029)
- 2.4 China Hanfu Skirt Consumption (2018-2029)
- 2.5 Europe Hanfu Skirt Consumption (2018-2029)
- 2.6 Japan Hanfu Skirt Consumption (2018-2029)
- 2.7 South Korea Hanfu Skirt Consumption (2018-2029)
- 2.8 ASEAN Hanfu Skirt Consumption (2018-2029)
- 2.9 India Hanfu Skirt Consumption (2018-2029)



3 WORLD HANFU SKIRT MANUFACTURERS COMPETITIVE ANALYSIS

- 3.1 World Hanfu Skirt Production Value by Manufacturer (2018-2023)
- 3.2 World Hanfu Skirt Production by Manufacturer (2018-2023)
- 3.3 World Hanfu Skirt Average Price by Manufacturer (2018-2023)
- 3.4 Hanfu Skirt Company Evaluation Quadrant
- 3.5 Industry Rank and Concentration Rate (CR)
 - 3.5.1 Global Hanfu Skirt Industry Rank of Major Manufacturers
 - 3.5.2 Global Concentration Ratios (CR4) for Hanfu Skirt in 2022
 - 3.5.3 Global Concentration Ratios (CR8) for Hanfu Skirt in 2022
- 3.6 Hanfu Skirt Market: Overall Company Footprint Analysis
 - 3.6.1 Hanfu Skirt Market: Region Footprint
 - 3.6.2 Hanfu Skirt Market: Company Product Type Footprint
 - 3.6.3 Hanfu Skirt Market: Company Product Application Footprint
- 3.7 Competitive Environment
 - 3.7.1 Historical Structure of the Industry
 - 3.7.2 Barriers of Market Entry
 - 3.7.3 Factors of Competition
- 3.8 New Entrant and Capacity Expansion Plans
- 3.9 Mergers, Acquisition, Agreements, and Collaborations

4 UNITED STATES VS CHINA VS REST OF THE WORLD

- 4.1 United States VS China: Hanfu Skirt Production Value Comparison
- 4.1.1 United States VS China: Hanfu Skirt Production Value Comparison (2018 & 2022 & 2029)
- 4.1.2 United States VS China: Hanfu Skirt Production Value Market Share Comparison (2018 & 2022 & 2029)
- 4.2 United States VS China: Hanfu Skirt Production Comparison
- 4.2.1 United States VS China: Hanfu Skirt Production Comparison (2018 & 2022 & 2029)
- 4.2.2 United States VS China: Hanfu Skirt Production Market Share Comparison (2018 & 2022 & 2029)
- 4.3 United States VS China: Hanfu Skirt Consumption Comparison
- 4.3.1 United States VS China: Hanfu Skirt Consumption Comparison (2018 & 2022 & 2029)
- 4.3.2 United States VS China: Hanfu Skirt Consumption Market Share Comparison (2018 & 2022 & 2029)
- 4.4 United States Based Hanfu Skirt Manufacturers and Market Share, 2018-2023



- 4.4.1 United States Based Hanfu Skirt Manufacturers, Headquarters and Production Site (States, Country)
 - 4.4.2 United States Based Manufacturers Hanfu Skirt Production Value (2018-2023)
- 4.4.3 United States Based Manufacturers Hanfu Skirt Production (2018-2023)
- 4.5 China Based Hanfu Skirt Manufacturers and Market Share
- 4.5.1 China Based Hanfu Skirt Manufacturers, Headquarters and Production Site (Province, Country)
- 4.5.2 China Based Manufacturers Hanfu Skirt Production Value (2018-2023)
- 4.5.3 China Based Manufacturers Hanfu Skirt Production (2018-2023)
- 4.6 Rest of World Based Hanfu Skirt Manufacturers and Market Share, 2018-2023
- 4.6.1 Rest of World Based Hanfu Skirt Manufacturers, Headquarters and Production Site (State, Country)
- 4.6.2 Rest of World Based Manufacturers Hanfu Skirt Production Value (2018-2023)
- 4.6.3 Rest of World Based Manufacturers Hanfu Skirt Production (2018-2023)

5 MARKET ANALYSIS BY TYPE

- 5.1 World Hanfu Skirt Market Size Overview by Type: 2018 VS 2022 VS 2029
- 5.2 Segment Introduction by Type
 - 5.2.1 Overlapping Collar
 - 5.2.2 Lap Collar
- 5.3 Market Segment by Type
- 5.3.1 World Hanfu Skirt Production by Type (2018-2029)
- 5.3.2 World Hanfu Skirt Production Value by Type (2018-2029)
- 5.3.3 World Hanfu Skirt Average Price by Type (2018-2029)

6 MARKET ANALYSIS BY APPLICATION

- 6.1 World Hanfu Skirt Market Size Overview by Application: 2018 VS 2022 VS 2029
- 6.2 Segment Introduction by Application
 - 6.2.1 Academic Research
 - 6.2.2 Film and Television Performance
 - 6.2.3 Personal Leisure
 - 6.2.4 Others
- 6.3 Market Segment by Application
- 6.3.1 World Hanfu Skirt Production by Application (2018-2029)
- 6.3.2 World Hanfu Skirt Production Value by Application (2018-2029)
- 6.3.3 World Hanfu Skirt Average Price by Application (2018-2029)



7 COMPANY PROFILES

- 7.1 Guangzhou Riyue Huatang Clothing Design
 - 7.1.1 Guangzhou Riyue Huatang Clothing Design Details
 - 7.1.2 Guangzhou Riyue Huatang Clothing Design Major Business
 - 7.1.3 Guangzhou Riyue Huatang Clothing Design Hanfu Skirt Product and Services
- 7.1.4 Guangzhou Riyue Huatang Clothing Design Hanfu Skirt Production, Price, Value, Gross Margin and Market Share (2018-2023)
 - 7.1.5 Guangzhou Riyue Huatang Clothing Design Recent Developments/Updates
 - 7.1.6 Guangzhou Riyue Huatang Clothing Design Competitive Strengths &

Weaknesses

- 7.2 Chengdu Returns to Han and Tang Culture
- 7.2.1 Chengdu Returns to Han and Tang Culture Details
- 7.2.2 Chengdu Returns to Han and Tang Culture Major Business
- 7.2.3 Chengdu Returns to Han and Tang Culture Hanfu Skirt Product and Services
- 7.2.4 Chengdu Returns to Han and Tang Culture Hanfu Skirt Production, Price, Value, Gross Margin and Market Share (2018-2023)
- 7.2.5 Chengdu Returns to Han and Tang Culture Recent Developments/Updates
- 7.2.6 Chengdu Returns to Han and Tang Culture Competitive Strengths &

Weaknesses

- 7.3 Nanchang Ziyi Mingtang Cultural Communication
 - 7.3.1 Nanchang Ziyi Mingtang Cultural Communication Details
 - 7.3.2 Nanchang Ziyi Mingtang Cultural Communication Major Business
- 7.3.3 Nanchang Ziyi Mingtang Cultural Communication Hanfu Skirt Product and Services
- 7.3.4 Nanchang Ziyi Mingtang Cultural Communication Hanfu Skirt Production, Price, Value, Gross Margin and Market Share (2018-2023)
- 7.3.5 Nanchang Ziyi Mingtang Cultural Communication Recent Developments/Updates
- 7.3.6 Nanchang Ziyi Mingtang Cultural Communication Competitive Strengths & Weaknesses
- 7.4 Nanjing Tiansheng Jiahe Culture Media
 - 7.4.1 Nanjing Tiansheng Jiahe Culture Media Details
 - 7.4.2 Nanjing Tiansheng Jiahe Culture Media Major Business
 - 7.4.3 Nanjing Tiansheng Jiahe Culture Media Hanfu Skirt Product and Services
- 7.4.4 Nanjing Tiansheng Jiahe Culture Media Hanfu Skirt Production, Price, Value, Gross Margin and Market Share (2018-2023)
- 7.4.5 Nanjing Tiansheng Jiahe Culture Media Recent Developments/Updates
- 7.4.6 Nanjing Tiansheng Jiahe Culture Media Competitive Strengths & Weaknesses
- 7.5 Guangzhou Zhiyu Collection Clothing



- 7.5.1 Guangzhou Zhiyu Collection Clothing Details
- 7.5.2 Guangzhou Zhiyu Collection Clothing Major Business
- 7.5.3 Guangzhou Zhiyu Collection Clothing Hanfu Skirt Product and Services
- 7.5.4 Guangzhou Zhiyu Collection Clothing Hanfu Skirt Production, Price, Value,
- Gross Margin and Market Share (2018-2023)
- 7.5.5 Guangzhou Zhiyu Collection Clothing Recent Developments/Updates
- 7.5.6 Guangzhou Zhiyu Collection Clothing Competitive Strengths & Weaknesses
- 7.6 Chengdu Lanruoting Culture Communication
 - 7.6.1 Chengdu Lanruoting Culture Communication Details
 - 7.6.2 Chengdu Lanruoting Culture Communication Major Business
 - 7.6.3 Chengdu Lanruoting Culture Communication Hanfu Skirt Product and Services
 - 7.6.4 Chengdu Lanruoting Culture Communication Hanfu Skirt Production, Price,
- Value, Gross Margin and Market Share (2018-2023)
- 7.6.5 Chengdu Lanruoting Culture Communication Recent Developments/Updates
- 7.6.6 Chengdu Lanruoting Culture Communication Competitive Strengths &

Weaknesses

- 7.7 Zhumadian Tianhan Clothing
 - 7.7.1 Zhumadian Tianhan Clothing Details
 - 7.7.2 Zhumadian Tianhan Clothing Major Business
 - 7.7.3 Zhumadian Tianhan Clothing Hanfu Skirt Product and Services
- 7.7.4 Zhumadian Tianhan Clothing Hanfu Skirt Production, Price, Value, Gross Margin and Market Share (2018-2023)
- 7.7.5 Zhumadian Tianhan Clothing Recent Developments/Updates
- 7.7.6 Zhumadian Tianhan Clothing Competitive Strengths & Weaknesses
- 7.8 Beijing Enterprises Culture Media
 - 7.8.1 Beijing Enterprises Culture Media Details
 - 7.8.2 Beijing Enterprises Culture Media Major Business
 - 7.8.3 Beijing Enterprises Culture Media Hanfu Skirt Product and Services
- 7.8.4 Beijing Enterprises Culture Media Hanfu Skirt Production, Price, Value, Gross Margin and Market Share (2018-2023)
 - 7.8.5 Beijing Enterprises Culture Media Recent Developments/Updates
 - 7.8.6 Beijing Enterprises Culture Media Competitive Strengths & Weaknesses
- 7.9 Hangzhou Hanchu Culture and Creativity
 - 7.9.1 Hangzhou Hanchu Culture and Creativity Details
 - 7.9.2 Hangzhou Hanchu Culture and Creativity Major Business
 - 7.9.3 Hangzhou Hanchu Culture and Creativity Hanfu Skirt Product and Services
- 7.9.4 Hangzhou Hanchu Culture and Creativity Hanfu Skirt Production, Price, Value,
- Gross Margin and Market Share (2018-2023)
 - 7.9.5 Hangzhou Hanchu Culture and Creativity Recent Developments/Updates



- 7.9.6 Hangzhou Hanchu Culture and Creativity Competitive Strengths & Weaknesses
- 7.10 Shaoxing Tayun Pavilion Cultural Media
 - 7.10.1 Shaoxing Tayun Pavilion Cultural Media Details
 - 7.10.2 Shaoxing Tayun Pavilion Cultural Media Major Business
- 7.10.3 Shaoxing Tayun Pavilion Cultural Media Hanfu Skirt Product and Services
- 7.10.4 Shaoxing Tayun Pavilion Cultural Media Hanfu Skirt Production, Price, Value, Gross Margin and Market Share (2018-2023)
- 7.10.5 Shaoxing Tayun Pavilion Cultural Media Recent Developments/Updates
- 7.10.6 Shaoxing Tayun Pavilion Cultural Media Competitive Strengths & Weaknesses
- 7.11 Hanke Silk Road
 - 7.11.1 Hanke Silk Road Details
 - 7.11.2 Hanke Silk Road Major Business
- 7.11.3 Hanke Silk Road Hanfu Skirt Product and Services
- 7.11.4 Hanke Silk Road Hanfu Skirt Production, Price, Value, Gross Margin and Market Share (2018-2023)
 - 7.11.5 Hanke Silk Road Recent Developments/Updates
- 7.11.6 Hanke Silk Road Competitive Strengths & Weaknesses

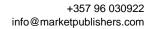
8 INDUSTRY CHAIN ANALYSIS

- 8.1 Hanfu Skirt Industry Chain
- 8.2 Hanfu Skirt Upstream Analysis
 - 8.2.1 Hanfu Skirt Core Raw Materials
- 8.2.2 Main Manufacturers of Hanfu Skirt Core Raw Materials
- 8.3 Midstream Analysis
- 8.4 Downstream Analysis
- 8.5 Hanfu Skirt Production Mode
- 8.6 Hanfu Skirt Procurement Model
- 8.7 Hanfu Skirt Industry Sales Model and Sales Channels
 - 8.7.1 Hanfu Skirt Sales Model
 - 8.7.2 Hanfu Skirt Typical Customers

9 RESEARCH FINDINGS AND CONCLUSION

10 APPENDIX

- 10.1 Methodology
- 10.2 Research Process and Data Source
- 10.3 Disclaimer







List Of Tables

LIST OF TABLES

- Table 1. World Hanfu Skirt Production Value by Region (2018, 2022 and 2029) & (USD Million)
- Table 2. World Hanfu Skirt Production Value by Region (2018-2023) & (USD Million)
- Table 3. World Hanfu Skirt Production Value by Region (2024-2029) & (USD Million)
- Table 4. World Hanfu Skirt Production Value Market Share by Region (2018-2023)
- Table 5. World Hanfu Skirt Production Value Market Share by Region (2024-2029)
- Table 6. World Hanfu Skirt Production by Region (2018-2023) & (Units)
- Table 7. World Hanfu Skirt Production by Region (2024-2029) & (Units)
- Table 8. World Hanfu Skirt Production Market Share by Region (2018-2023)
- Table 9. World Hanfu Skirt Production Market Share by Region (2024-2029)
- Table 10. World Hanfu Skirt Average Price by Region (2018-2023) & (US\$/Unit)
- Table 11. World Hanfu Skirt Average Price by Region (2024-2029) & (US\$/Unit)
- Table 12. Hanfu Skirt Major Market Trends
- Table 13. World Hanfu Skirt Consumption Growth Rate Forecast by Region (2018 & 2022 & 2029) & (Units)
- Table 14. World Hanfu Skirt Consumption by Region (2018-2023) & (Units)
- Table 15. World Hanfu Skirt Consumption Forecast by Region (2024-2029) & (Units)
- Table 16. World Hanfu Skirt Production Value by Manufacturer (2018-2023) & (USD Million)
- Table 17. Production Value Market Share of Key Hanfu Skirt Producers in 2022
- Table 18. World Hanfu Skirt Production by Manufacturer (2018-2023) & (Units)
- Table 19. Production Market Share of Key Hanfu Skirt Producers in 2022
- Table 20. World Hanfu Skirt Average Price by Manufacturer (2018-2023) & (US\$/Unit)
- Table 21. Global Hanfu Skirt Company Evaluation Quadrant
- Table 22. World Hanfu Skirt Industry Rank of Major Manufacturers, Based on Production Value in 2022
- Table 23. Head Office and Hanfu Skirt Production Site of Key Manufacturer
- Table 24. Hanfu Skirt Market: Company Product Type Footprint
- Table 25. Hanfu Skirt Market: Company Product Application Footprint
- Table 26. Hanfu Skirt Competitive Factors
- Table 27. Hanfu Skirt New Entrant and Capacity Expansion Plans
- Table 28. Hanfu Skirt Mergers & Acquisitions Activity
- Table 29. United States VS China Hanfu Skirt Production Value Comparison, (2018 & 2022 & 2029) & (USD Million)
- Table 30. United States VS China Hanfu Skirt Production Comparison, (2018 & 2022 &



2029) & (Units)

Table 31. United States VS China Hanfu Skirt Consumption Comparison, (2018 & 2022 & 2029) & (Units)

Table 32. United States Based Hanfu Skirt Manufacturers, Headquarters and Production Site (States, Country)

Table 33. United States Based Manufacturers Hanfu Skirt Production Value, (2018-2023) & (USD Million)

Table 34. United States Based Manufacturers Hanfu Skirt Production Value Market Share (2018-2023)

Table 35. United States Based Manufacturers Hanfu Skirt Production (2018-2023) & (Units)

Table 36. United States Based Manufacturers Hanfu Skirt Production Market Share (2018-2023)

Table 37. China Based Hanfu Skirt Manufacturers, Headquarters and Production Site (Province, Country)

Table 38. China Based Manufacturers Hanfu Skirt Production Value, (2018-2023) & (USD Million)

Table 39. China Based Manufacturers Hanfu Skirt Production Value Market Share (2018-2023)

Table 40. China Based Manufacturers Hanfu Skirt Production (2018-2023) & (Units)

Table 41. China Based Manufacturers Hanfu Skirt Production Market Share (2018-2023)

Table 42. Rest of World Based Hanfu Skirt Manufacturers, Headquarters and Production Site (States, Country)

Table 43. Rest of World Based Manufacturers Hanfu Skirt Production Value, (2018-2023) & (USD Million)

Table 44. Rest of World Based Manufacturers Hanfu Skirt Production Value Market Share (2018-2023)

Table 45. Rest of World Based Manufacturers Hanfu Skirt Production (2018-2023) & (Units)

Table 46. Rest of World Based Manufacturers Hanfu Skirt Production Market Share (2018-2023)

Table 47. World Hanfu Skirt Production Value by Type, (USD Million), 2018 & 2022 & 2029

Table 48. World Hanfu Skirt Production by Type (2018-2023) & (Units)

Table 49. World Hanfu Skirt Production by Type (2024-2029) & (Units)

Table 50. World Hanfu Skirt Production Value by Type (2018-2023) & (USD Million)

Table 51. World Hanfu Skirt Production Value by Type (2024-2029) & (USD Million)

Table 52. World Hanfu Skirt Average Price by Type (2018-2023) & (US\$/Unit)



- Table 53. World Hanfu Skirt Average Price by Type (2024-2029) & (US\$/Unit)
- Table 54. World Hanfu Skirt Production Value by Application, (USD Million), 2018 & 2022 & 2029
- Table 55. World Hanfu Skirt Production by Application (2018-2023) & (Units)
- Table 56. World Hanfu Skirt Production by Application (2024-2029) & (Units)
- Table 57. World Hanfu Skirt Production Value by Application (2018-2023) & (USD Million)
- Table 58. World Hanfu Skirt Production Value by Application (2024-2029) & (USD Million)
- Table 59. World Hanfu Skirt Average Price by Application (2018-2023) & (US\$/Unit)
- Table 60. World Hanfu Skirt Average Price by Application (2024-2029) & (US\$/Unit)
- Table 61. Guangzhou Riyue Huatang Clothing Design Basic Information, Manufacturing Base and Competitors
- Table 62. Guangzhou Riyue Huatang Clothing Design Major Business
- Table 63. Guangzhou Riyue Huatang Clothing Design Hanfu Skirt Product and Services
- Table 64. Guangzhou Riyue Huatang Clothing Design Hanfu Skirt Production (Units),
- Price (US\$/Unit), Production Value (USD Million), Gross Margin and Market Share (2018-2023)
- Table 65. Guangzhou Riyue Huatang Clothing Design Recent Developments/Updates
- Table 66. Guangzhou Riyue Huatang Clothing Design Competitive Strengths & Weaknesses
- Table 67. Chengdu Returns to Han and Tang Culture Basic Information, Manufacturing Base and Competitors
- Table 68. Chengdu Returns to Han and Tang Culture Major Business
- Table 69. Chengdu Returns to Han and Tang Culture Hanfu Skirt Product and Services
- Table 70. Chengdu Returns to Han and Tang Culture Hanfu Skirt Production (Units),
- Price (US\$/Unit), Production Value (USD Million), Gross Margin and Market Share (2018-2023)
- Table 71. Chengdu Returns to Han and Tang Culture Recent Developments/Updates
- Table 72. Chengdu Returns to Han and Tang Culture Competitive Strengths & Weaknesses
- Table 73. Nanchang Ziyi Mingtang Cultural Communication Basic Information, Manufacturing Base and Competitors
- Table 74. Nanchang Ziyi Mingtang Cultural Communication Major Business
- Table 75. Nanchang Ziyi Mingtang Cultural Communication Hanfu Skirt Product and Services
- Table 76. Nanchang Ziyi Mingtang Cultural Communication Hanfu Skirt Production (Units), Price (US\$/Unit), Production Value (USD Million), Gross Margin and Market Share (2018-2023)



Table 77. Nanchang Ziyi Mingtang Cultural Communication Recent Developments/Updates

Table 78. Nanchang Ziyi Mingtang Cultural Communication Competitive Strengths & Weaknesses

Table 79. Nanjing Tiansheng Jiahe Culture Media Basic Information, Manufacturing Base and Competitors

Table 80. Nanjing Tiansheng Jiahe Culture Media Major Business

Table 81. Nanjing Tiansheng Jiahe Culture Media Hanfu Skirt Product and Services

Table 82. Nanjing Tiansheng Jiahe Culture Media Hanfu Skirt Production (Units), Price (US\$/Unit), Production Value (USD Million), Gross Margin and Market Share (2018-2023)

Table 83. Nanjing Tiansheng Jiahe Culture Media Recent Developments/Updates

Table 84. Nanjing Tiansheng Jiahe Culture Media Competitive Strengths & Weaknesses

Table 85. Guangzhou Zhiyu Collection Clothing Basic Information, Manufacturing Base and Competitors

Table 86. Guangzhou Zhiyu Collection Clothing Major Business

Table 87. Guangzhou Zhiyu Collection Clothing Hanfu Skirt Product and Services

Table 88. Guangzhou Zhiyu Collection Clothing Hanfu Skirt Production (Units), Price (US\$/Unit), Production Value (USD Million), Gross Margin and Market Share (2018-2023)

Table 89. Guangzhou Zhiyu Collection Clothing Recent Developments/Updates

Table 90. Guangzhou Zhiyu Collection Clothing Competitive Strengths & Weaknesses

Table 91. Chengdu Lanruoting Culture Communication Basic Information,

Manufacturing Base and Competitors

Table 92. Chengdu Lanruoting Culture Communication Major Business

Table 93. Chengdu Lanruoting Culture Communication Hanfu Skirt Product and Services

Table 94. Chengdu Lanruoting Culture Communication Hanfu Skirt Production (Units), Price (US\$/Unit), Production Value (USD Million), Gross Margin and Market Share (2018-2023)

Table 95. Chengdu Lanruoting Culture Communication Recent Developments/Updates

Table 96. Chengdu Lanruoting Culture Communication Competitive Strengths & Weaknesses

Table 97. Zhumadian Tianhan Clothing Basic Information, Manufacturing Base and Competitors


Table 98. Zhumadian Tianhan Clothing Major Business

Table 99. Zhumadian Tianhan Clothing Hanfu Skirt Product and Services

Table 100. Zhumadian Tianhan Clothing Hanfu Skirt Production (Units), Price



- (US\$/Unit), Production Value (USD Million), Gross Margin and Market Share (2018-2023)
- Table 101. Zhumadian Tianhan Clothing Recent Developments/Updates
- Table 102. Zhumadian Tianhan Clothing Competitive Strengths & Weaknesses
- Table 103. Beijing Enterprises Culture Media Basic Information, Manufacturing Base and Competitors
- Table 104. Beijing Enterprises Culture Media Major Business
- Table 105. Beijing Enterprises Culture Media Hanfu Skirt Product and Services
- Table 106. Beijing Enterprises Culture Media Hanfu Skirt Production (Units), Price
- (US\$/Unit), Production Value (USD Million), Gross Margin and Market Share (2018-2023)
- Table 107. Beijing Enterprises Culture Media Recent Developments/Updates
- Table 108. Beijing Enterprises Culture Media Competitive Strengths & Weaknesses
- Table 109. Hangzhou Hanchu Culture and Creativity Basic Information, Manufacturing Base and Competitors
- Table 110. Hangzhou Hanchu Culture and Creativity Major Business
- Table 111. Hangzhou Hanchu Culture and Creativity Hanfu Skirt Product and Services
- Table 112. Hangzhou Hanchu Culture and Creativity Hanfu Skirt Production (Units),
- Price (US\$/Unit), Production Value (USD Million), Gross Margin and Market Share (2018-2023)
- Table 113. Hangzhou Hanchu Culture and Creativity Recent Developments/Updates
- Table 114. Hangzhou Hanchu Culture and Creativity Competitive Strengths & Weaknesses
- Table 115. Shaoxing Tayun Pavilion Cultural Media Basic Information, Manufacturing Base and Competitors
- Table 116. Shaoxing Tayun Pavilion Cultural Media Major Business
- Table 117. Shaoxing Tayun Pavilion Cultural Media Hanfu Skirt Product and Services
- Table 118. Shaoxing Tayun Pavilion Cultural Media Hanfu Skirt Production (Units),
- Price (US\$/Unit), Production Value (USD Million), Gross Margin and Market Share (2018-2023)
- Table 119. Shaoxing Tayun Pavilion Cultural Media Recent Developments/Updates
- Table 120. Hanke Silk Road Basic Information, Manufacturing Base and Competitors
- Table 121. Hanke Silk Road Major Business
- Table 122. Hanke Silk Road Hanfu Skirt Product and Services
- Table 123. Hanke Silk Road Hanfu Skirt Production (Units), Price (US\$/Unit),
- Production Value (USD Million), Gross Margin and Market Share (2018-2023)
- Table 124. Global Key Players of Hanfu Skirt Upstream (Raw Materials)
- Table 125. Hanfu Skirt Typical Customers
- Table 126. Hanfu Skirt Typical Distributors







List Of Figures

LIST OF FIGURES

- Figure 1. Hanfu Skirt Picture
- Figure 2. World Hanfu Skirt Production Value: 2018 & 2022 & 2029, (USD Million)
- Figure 3. World Hanfu Skirt Production Value and Forecast (2018-2029) & (USD Million)
- Figure 4. World Hanfu Skirt Production (2018-2029) & (Units)
- Figure 5. World Hanfu Skirt Average Price (2018-2029) & (US\$/Unit)
- Figure 6. World Hanfu Skirt Production Value Market Share by Region (2018-2029)
- Figure 7. World Hanfu Skirt Production Market Share by Region (2018-2029)
- Figure 8. North America Hanfu Skirt Production (2018-2029) & (Units)
- Figure 9. Europe Hanfu Skirt Production (2018-2029) & (Units)
- Figure 10. China Hanfu Skirt Production (2018-2029) & (Units)
- Figure 11. Japan Hanfu Skirt Production (2018-2029) & (Units)
- Figure 12. Hanfu Skirt Market Drivers
- Figure 13. Factors Affecting Demand
- Figure 14. World Hanfu Skirt Consumption (2018-2029) & (Units)
- Figure 15. World Hanfu Skirt Consumption Market Share by Region (2018-2029)
- Figure 16. United States Hanfu Skirt Consumption (2018-2029) & (Units)
- Figure 17. China Hanfu Skirt Consumption (2018-2029) & (Units)
- Figure 18. Europe Hanfu Skirt Consumption (2018-2029) & (Units)
- Figure 19. Japan Hanfu Skirt Consumption (2018-2029) & (Units)
- Figure 20. South Korea Hanfu Skirt Consumption (2018-2029) & (Units)
- Figure 21. ASEAN Hanfu Skirt Consumption (2018-2029) & (Units)
- Figure 22. India Hanfu Skirt Consumption (2018-2029) & (Units)
- Figure 23. Producer Shipments of Hanfu Skirt by Manufacturer Revenue (\$MM) and Market Share (%): 2022
- Figure 24. Global Four-firm Concentration Ratios (CR4) for Hanfu Skirt Markets in 2022
- Figure 25. Global Four-firm Concentration Ratios (CR8) for Hanfu Skirt Markets in 2022
- Figure 26. United States VS China: Hanfu Skirt Production Value Market Share Comparison (2018 & 2022 & 2029)
- Figure 27. United States VS China: Hanfu Skirt Production Market Share Comparison (2018 & 2022 & 2029)
- Figure 28. United States VS China: Hanfu Skirt Consumption Market Share Comparison (2018 & 2022 & 2029)
- Figure 29. United States Based Manufacturers Hanfu Skirt Production Market Share 2022
- Figure 30. China Based Manufacturers Hanfu Skirt Production Market Share 2022



Figure 31. Rest of World Based Manufacturers Hanfu Skirt Production Market Share 2022

Figure 32. World Hanfu Skirt Production Value by Type, (USD Million), 2018 & 2022 & 2029

Figure 33. World Hanfu Skirt Production Value Market Share by Type in 2022

Figure 34. Overlapping Collar

Figure 35. Lap Collar

Figure 36. World Hanfu Skirt Production Market Share by Type (2018-2029)

Figure 37. World Hanfu Skirt Production Value Market Share by Type (2018-2029)

Figure 38. World Hanfu Skirt Average Price by Type (2018-2029) & (US\$/Unit)

Figure 39. World Hanfu Skirt Production Value by Application, (USD Million), 2018 & 2022 & 2029

Figure 40. World Hanfu Skirt Production Value Market Share by Application in 2022

Figure 41. Academic Research

Figure 42. Film and Television Performance

Figure 43. Personal Leisure

Figure 44. Others

Figure 45. World Hanfu Skirt Production Market Share by Application (2018-2029)

Figure 46. World Hanfu Skirt Production Value Market Share by Application (2018-2029)

Figure 47. World Hanfu Skirt Average Price by Application (2018-2029) & (US\$/Unit)

Figure 48. Hanfu Skirt Industry Chain

Figure 49. Hanfu Skirt Procurement Model

Figure 50. Hanfu Skirt Sales Model

Figure 51. Hanfu Skirt Sales Channels, Direct Sales, and Distribution

Figure 52. Methodology

Figure 53. Research Process and Data Source



I would like to order

Product name: Global Hanfu Skirt Supply, Demand and Key Producers, 2023-2029

Product link: https://marketpublishers.com/r/G36DEA66E46BEN.html

Price: US\$ 4,480.00 (Single User License / Electronic Delivery)

If you want to order Corporate License or Hard Copy, please, contact our Customer

Service:

info@marketpublishers.com

Payment

To pay by Credit Card (Visa, MasterCard, American Express, PayPal), please, click button on product page https://marketpublishers.com/r/G36DEA66E46BEN.html