

Nondepository Credit Intermediation Miscellaneous Revenues Global Report

https://marketpublishers.com/r/N74B78BC98DEN.html

Date: September 2019 Pages: 1213 Price: US\$ 950.00 (Single User License) ID: N74B78BC98DEN

Abstracts

NONDEPOSITORY CREDIT INTERMEDIATION MISCELLANEOUS REVENUES GLOBAL PDF REPORT

See descriptive brochure: here

The Nondepository Credit Intermediation Miscellaneous Revenues Global Report gives Market Consumption/Products/Services for 100 countries by each Product by 2 Time series: Historic Past 7 years to Current Year and Forecasts Current Year to Next 7 years.

Whereas the main database for Nondepository Credit Intermediation Miscellaneous Revenues covers over 200 countries, this PDF edition usually covers 100 significant countries, including:

Algeria, Argentina, Armenia, Australia, Austria, Azerbaijan, Bahrain, Bangladesh, Belarus, Belgium, Bolivia, Bosnia and Herzegovina, Botswana, Brazil, Bulgaria, Cambodia, Canada, Chile, Colombia, Costa Rica, Croatia, Cuba, Cyprus, Czech Republic, Denmark, Ecuador, Egypt, El Salvador, Estonia, Finland, France, French Guiana, Georgia, Germany, Ghana, Greece, Guyana, Honduras, Hong Kong, Hungary, Iceland, India, Indonesia, Iran, Ireland, Israel, Italy, Jamaica, Japan, Kazakhstan, Kenya, Kuwait, Kyrgyzstan, Laos, Latvia, Lebanon, Lithuania, Luxembourg, Malawi, Malaysia, Mexico, Morocco, New Zealand, Nicaragua, Nigeria, Norway, Pakistan, Panama, Paraguay, Peru, Philippines, Poland, Portugal, Romania, Russia, Saudi Arabia, Serbia and Montenegro, Singapore, Slovakia, Slovenia, South Africa, South Korea, Spain, Sri Lanka, Suriname, Sweden, Switzerland, Taiwan, Tanzania, Thailand, The Netherlands, Tunisia, Turkey, Uganda, Ukraine, United Arab Emirates, United



Kingdom, United States, Uruguay, Uzbekistan, Venezuela, Vietnam, Zambia.

In addition to data on individual countries, this report also contains a World Total, and 9 Regional Totals: Canada and the USA, Central America, South America, Europe, Eurasia, Middle East, Africa, Asia, and Oceania.

Nondepository Credit Intermediation Miscellaneous Revenues MARKETS DATA - in US\$ by Country by Product/Service by Year: Past 7 years to Current Year to Next 7 years. This data is found in about 200 tables.

NONDEPOSITORY CREDIT INTERMEDIATION MISCELLANEOUS REVENUES

- 1. Nondepository credit intermediation Miscellaneous Lines
- 2. Sales of merchandise
- 3. Loan income from financial businesses
- 4. Interest income from loans to financial businesses
- 5. Origination fees from loans to financial businesses
- 6. Other fees from loans to financial businesses
- 7. Loan income from nonfinancial businesses secured
- 8. Interest income from loans to nonfinancial businesses secured

9. Origination fees from loans to nonfinancial businesses - secured 10. Other fees from loans to nonfinancial businesses - secured 11. Loan income from nonfinancial businesses - unsecured 12. Interest income from loans to nonfin businesses unsecured 13. Origination fees from loans to nonfin businesses - unsecured 14. Other fees from loans to nonfinancial businesses - unsecured 15. Loan income from governments 16. Interest income from loans to governments 17. Origination fees from loans to governments 18. Other fees from loans to governments 19. Loan income from consumers - secured 20. Resident mortgage loans - int income from consu loans secured 21. Home equity loans - interest income from consumer loans - secured 22. Vehicle loans - interest income from consumer loans - secured 23. Other loans to consumers - interest income - secured 24. Residential mortgage loans - orig fees from consu loans - secured 25. Home equity loans - origination fees from consu loans secured 26. Vehicle loans - origination fees from consumer loans - secured 27. Other loans to consumers - origination fees - secured 28. Resident mortgage loans - oth fees from consu loans - secured 29. Home equity loans - other fees from consumer loans secured 30. Vehicle loans - other fees from consumer loans - secured 31. Other loans to consumers - other fees - secured 32. Loan income from consumers - unsecured 33. Credit card cardholder & merchant fees - ct fin prods, exc loans 34. Int income from ct card cardholder & merch fees - ct fin prods 35. Cardholder fees - credit financing



products, except loans 36. Merchant fees - credit financing products, except loans 37. Credit card assn products - fees - credit fin products, exc loan 38. Factoring-fees - credit financing products, except loans 39. Leasing products - credit financing products, except loans 40. Int income from motor vehicle leases - ct fin prods, exc loans 41. Interest income from other leases - ct fin products, exc loans 42. Fees from motor vehicle leases - ct financing prods, exc loans 43. Fees from oth leases, exc real est rents - ct fin prods 44. Installment credit products - credit fin products, exc loans 45. Int income from installment credit fin products, exc loans 46. Fees from installment credit financing products, except loans 47. All other credit financing products, except loans 48. Interest income from other credit fin products, exc loans 49. Fees from other credit financing products, except loans 50. Public offering products - equity securities origination 51. Public offering products - debt securities origination 52. Private placement - equity securities origination 53. Private placement - debt securities origination 54. Corporate & trust notes & bonds - brokering & dealing debt prods 55. Fees & commisn from corp & trust notes & bonds - b & d debt prod 56. Net gain/loss from corp & trust notes & bonds - b & d debt prod 57. Int income from corp & trust notes & bonds - b & d debt prod 58. National govt notes & bonds - brokering & dealing debt instr prod 59. Net gain/loss from nat govt notes & bonds - b & d debt instr prod 60. Int income from nat govt notes & bonds - b & d debt instr prod 61. State & local govt notes & bonds - brokering & dealing debt prod 62. Fees & commisn from st & local govt notes/bonds - b & d debt prod 63. Net gain/loss from st & local govt notes/bonds - b & d debt prod 64. Int income from st & local govt notes & bonds - b & d debt prod 65. Futures conts, exch-traded - brokering & dealing deriv conts prod 66. Fees/commisn futures conts exch-trade - b & d deriv conts prod 67. Option conts exch-traded - broker & dealing derivative conts prod 68. Net gain/loss - option conts exch-trade - b & d deriv conts prod 69. Forward contracts, traded OTC - broker & dealing deriv conts prod 70. Fees/commisn - forward conts traded OTC - b & d deriv conts prod 71. Net gain/loss forward conts traded OTC - b & d deriv conts prod 72. Swaps, traded OTC - brokering & dealing derivative contract prod 73. Fees & commisn from swaps, traded OTC - b & d deriv conts prod 74. Net gain/loss from swaps, traded OTC - b & d deriv conts prod 75. Int income from swaps, traded OTC - b & d deriv conts prod 76. Margin interest from swaps, traded OTC - b & d deriv conts prod 77. Option conts, traded OTC - broker & dealing deriv conts prods 78. Fees/commisn - option conts traded OTC - b & d deriv conts prod 79. Net gain/loss - option conts traded OTC - b & d deriv conts prod 80. Other deriv conts, traded OTC - broker & dealing deriv conts prod 81. Fees/commisn oth deriv conts traded OTC - b & d deriv conts 82. Net gain/loss - oth deriv conts traded OTC - b & d deriv conts 83. Broker/deal inv comp securities, incl mutual funds, etc 84. Broker/deal other fin instr, incl commodity pools, etc 85. Brokerage correspondent products - fees 86. Security lending fees, incl from broker inventory & margin accts 87.



Repurchase agreements - net gains (losses) 88. Fin related to securities, excl lending & repurchase agts - net 89. Trading debt instruments on own account - net gains (losses) 90. Trading equities on own account - net gain (losses) 91. Trading derivatives contracts on own account - net gain (losses) 92. Trading oth security & commdty conts on own acct - net gain/loss 93. Fees for bundled services from deposit account related products 94. Fees for individ services from deposit account related prods 95. ATM charges & oth electr transaction fees for indv dep acct servs 96. Other deposit acct service fees for indv services 97. Business acct service fees from cash handling & management prods 98. Fees for bundled servs from bus accts - cash handling & mgt prods 99. Fees for indv servs from bus accts from cash handling & mgt prods100. Correspondent acct prod servs fees from cash handling & mgt prods101. Other cash handling & management product fees102. Cashier's & certified check fees from document payment products103. Money order fees from document payment products104. Travelers' check fees from document payment products105. Other fees from document payment products106. Foreign currency exch fees from document payment prods - retail 107. Trust products for business & govt-fiduciary fees from doc paymnt108. Financial planning & investment mgt servs for businesses & govt109. Financial planning & investment mgt services for individuals110. Other products supporting financial services - fees

This report is from a Market database which is designed to be compatible with U.S. government databases.

FINANCIAL DATA for each Country for each balance sheet item by year: Past 7 years to Current Year to Next 7 years:

BALANCE SHEET ITEMS:

- 1. Total Sales
- 2. Pre-tax Profit
- 3. Interest Paid
- 4. Non-trading Income
- 5. Operating Profit
- 6. Depreciation: Structures
- 7. Depreciation: Plant and Equipment
- 8. Depreciation: Miscellaneous Items
- 9. Total Depreciation
- 10. Trading Profit
- 11. Intangible Assets



- 12. Intermediate Assets
- 13. Fixed Assets: Structures
- 14. Fixed Assets: Plant and Equipment
- 15. Fixed Assets: Miscellaneous Items
- 16. Fixed Assets
- 17. Capital Expenditure on Structures
- 18. Capital Expenditure on Plant and Equipment
- 19. Capital Expenditure on Vehicles
- 20. Capital Expenditure on Data Processing Equipment
- 21. Capital Expenditure on Miscellaneous Items
- 22. Total Capital Expenditure
- 23. Retirements: Structures
- 24. Retirements: Plant and Equipment
- 25. Retirements: Miscellaneous Items
- 26. Total Retirements
- 27. Total Fixed Assets
- 28. Finished Product Stocks
- 29. Materials as Stocks
- 30. Total Stocks/Inventory
- 31. Debtors
- 32. Miscellaneous Current Assets
- 33. Total Current Assets
- 34. Total Assets
- 35. Creditors
- 36. Short Term Loans
- 37. Miscellaneous Current Liabilities
- 38. Total Current Liabilities
- 39. Net Assets/Capital Employed
- 40. Shareholders' Funds
- 41. Long Term Loans
- 42. Miscellaneous Long Term Liabilities
- 43. Total Employees
- 44. Raw Materials Cost
- 45. Finished Materials Cost
- 46. Fuel Cost
- 47. Electricity Cost
- 48. Total Input Supplies/Materials and Energy Costs
- 49. Payroll Costs
- 50. Wages



- 51. Directors' Remunerations
- 52. Employee Benefits
- 53. Employee Commissions
- 54. Total Employees Remunerations
- 55. Sub-Contractors
- 56. Rental & Leasing: Structures
- 57. Rental & Leasing: Plant and Equipment
- 58. Total Rental & Leasing Costs
- 59. Maintenance: Structures
- 60. Maintenance: Plant and Equipment
- 61. Total Maintenance Costs
- 62. Services Purchased
- 63. Communications Costs
- 64. Miscellaneous Expenses
- 65. Sales Personnel Variable & Commission Costs
- 66. Sales Expenses and Costs
- 67. Sales Materials Costs
- 68. Total Sales Costs
- 69. Distribution Fixed Costs
- 70. Distribution Variable Costs
- 71. Warehousing Fixed Costs
- 72. Warehousing Variable Costs
- 73. Physical Handling Fixed Costs
- 74. Physical Handling Variable Costs
- 75. Physical Process Fixed Costs
- 76. Physical Process Variable Costs
- 77. Total Distribution and Handling Costs
- 78. Mailing & Correspondence Costs
- 79. Media Advertising Costs
- 80. Advertising Materials & Print Costs
- 81. POS & Display Costs
- 82. Exhibition & Events Costs
- 83. Total Advertising Costs
- 84. Product Returns & Rejection Costs
- 85. Product Service & Maintenance Costs
- 86. Customer Problem Solving & Customer Complaint Costs
- 87. Total After-Sales Costs
- 88. Total Marketing Costs
- 89. New Technology Expenditure



- 90. New Production Technology Expenditure
- 91. Total Research and Development Expenditure
- 92. Total Operational & Process Costs
- 93. Debtors within Agreed Terms
- 94. Debtors outside Agreed Terms
- 95. Un-recoverable Debts

INDUSTRY DATA for each Country for each Norm by period (Previous/Current/Forecast):

INDEX:

- 1. Supplier or Producer Market Level Prices
- 2. Distribution Channel Market Level Prices
- 3. Retail or Added Value Market Level Prices
- 4. User or Consumer Market Level Prices
- 5. Discounted & Promotional Market Level Prices
- 6. Plant & Equipment Average Annual Investment
- 7. Product Prices Market Average
- 8. New Product Introductions
- 9. Relative output of Products of a Superior Quality
- 10. Index of Comparative Salesforce and Selling Expenditure
- 11. Index of Comparative Advertising Expenditure
- 12. Index of Comparative General Promotional Expenditure
- 13. Product Adoption Rates
- 14. Product Sales Conversion Rates
- 15. Average Annual Sales Growth Rate
- 16. Capacity Utilization as a measure of Standard Capacity
- 17. Standardized Products & Services Index
- 18. Relative Employee Compensation Index
- 19. Instable Market Share as an Index of Total Market Share
- 20. Relative Forward Integration Index
- 21. Plant and Equipment Investment greater than Depreciation
- 22. Plant and Equipment Investment Equal to Depreciation
- 23. Plant and Equipment Investment Less than Depreciation
- 24. Plant and Equipment Investment Unallocated
- 25. Plant and Equipment in Use within the range 0-3 years
- 26. Plant and Equipment in Use within the range 3-6 years
- 27. Plant and Equipment in Use within the range 6-9 years



28. Plant and Equipment in Use over years 9 old/Unallocated

- 29. Supplier Concentration = 8 Largest
- 30. Supplier Concentration = 20 Largest
- 31. Supplier Concentration = 50 Largest
- 32. Supplier Concentration = Unspecified/Unallocated
- 33. Immediate Wholesale & Retail Customers
- 34. Immediate OEM or Added Value Customers
- 35. Immediate User or Consumer Customers
- 36. Immediate Non-Specific Customers/Unallocated
- 37. Enterprises within the Range 1-19 Employees
- 38. Enterprises within the Range 20-99 Employees
- 39. Enterprises within the Range 100+ Employees
- 40. Enterprises within Unspecified Employee Ranges
- 41. Buyer Age Profile in the range 0-19 Years
- 42. Buyer Age Profile in the range 20-24 Years
- 43. Buyer Age Profile in the range 25-34 Years
- 44. Buyer Age Profile in the range 35-44 Years
- 45. Buyer Age Profile in the range 45-54 Years
- 46. Buyer Age Profile in the range 55-64 Years
- 47. Buyer Age Profile in the range 65+ Years
- 48. Buyer Profile in the AB Social Group
- 49. Buyer Profile in the C1 Social Group
- 50. Buyer Profile in the C2 Social Group
- 51. Buyer Profile in the DE/Unallocated Social Group
- 52. User Age Profile in the range 0-19 Years
- 53. User Age Profile in the range 20-24 Years
- 54. User Age Profile in the range 25-34 Years
- 55. User Age Profile in the range 35-44 Years
- 56. User Age Profile in the range 45-54 Years
- 57. User Age Profile in the range 55-64 Years
- 58. User Age Profile in the range 65+ Years
- 59. User Profile in the AB Social Group
- 60. User Profile in the C1 Social Group
- 61. User Profile in the C2 Social Group
- 62. User Profile in the DE/Unallocated Social Group

111 Products covered for over 100 Countries: 1213 pages.

This database is updated monthly. An Upgrade to a full database edition is available.



It is extremely difficult presenting hard data in PDF form because of the space restrictions of a PDF page. This PDF Express report is a summary of the main database which contains 10052 spreadsheets and 9709 database tables. In fact the data in this Summary PDF is derived from only 300 of the 10052 datasets, and less than 10% of the data in the selected spreadsheets. For example, the main database provides market data from 1997 to Current Year and Current Year to 2044, however simply by adding the missing years would increase the number of pages fourfold – and make this PDF unmanageable.

After reading this report, if readers find that they need more data than contained in this PDF then there is a simple Upgrade process to purchase the full database edition. In addition there is a \$500 Coupon in the PDF report which clients can use to get a \$500 reduction on the price of the full database edition.

UPGRADE:

To upgrade to the full Database Edition you can use the coupon to get the upgrade edition you need at a reduced cost.

World Database: Cost \$ 2850, less the Coupon value of \$500. Regional Database: Cost \$ 1850, less the Coupon value of \$300. Country + Town Database: Cost \$ 2850, less the Coupon value of \$500. Country Database: Cost \$ 1250, less the Coupon value of \$300. NONDEPOSITORY CREDIT INTERMEDIATION MISCELLANEOUS REVENUES WORLD REPORT DATABASE EDITION

The Market for Nondepository Credit Intermediation Miscellaneous Revenues in each country by Products & Services. The Nondepository Credit Intermediation Miscellaneous Revenues World Report covers:

TIME SERIES - Historic: 1997 to Current Year/Current time series: Current Year to next 7 years/Long Term Projection: Current Year to 2044. Consumption given at industry/distribution channel/service or product line level.

PRODUCTS & MARKETS COVERED: As above

59 MARKET RESEARCH CHAPTERS:



1 Administration, 2 Advertising, 3 Buyers - Commercial Operations, 4 Buyers -Competitors, 5 Buyers - Major City, 6 Buyers - Products, 7 Buyers - Trade Cell, 8 Competitive Industry Analysis, 9 Competitor Analysis, 10 Country Focus, 11 Distribution, 12 Business Decision Scenarios, 13 Capital Costs Scenarios, 14 Cashflow Option Scenarios, 15 Cost Structure Scenarios, 16 Historic Industry Balance Sheet, 17 Historic Marketing Costs & Margins, 18 Investment + Cost Reduction Scenarios, 19 Market Climate Scenarios, 20 Marketing Costs, 21 Marketing Expenditure Scenarios, 22 Marketing Margins, 23 Strategic Options Scenarios, 24 Survival Scenarios, 25 Tactical Options Scenarios, 26 Geographic Data, 27 Industry Norms, 28 Major City Market Analysis, 29 Capital Access Scenarios, 30 Market Cashflow Scenarios, 31 Economic Climate Scenarios, 32 Market Investment + Costs Scenarios, 33 Marketing Expenditure Scenarios, 34 Market Risk Scenarios, 35 Market Strategic Options, 36 Market Survival Options, 37 Market Tactical Options, 38 Marketing Expenditure -v- Market Share, 39 Marketing Strategy Development, 40 Markets, 41 Operational Analysis, 42 Overseas Development, 43 Personnel Management, 44 Physical Distribution + Customer Handling, 45 Pricing, 46 Process + Order Handling, 47 Product Analysis, 48 Product Development, 49 Product Marketing Factors, 50 Product Mix, 51 Product Summary, 52 Profit Risk Scenarios, 53 Promotional Mix, 54 Salesforce Decisions, 55 Sales Promotion, 56 Surveys, 57 Targets - Product + Market, 58 Technology, 59 Trade Cell Analysis.

SPREADSHEET CHAPTERS:

PRODUCT CONSUMPTION - in US\$ by Country by Product/Service by Year: 1997 to Current Year, Forecast Current Year to next 7 years, Forecast Current Year to 2044. Market, Financial, Competitive, Market Segmentation, Industry, Critical Parameters, Marketing Costs, Markets, Decision Makers, Performance, Product Launch.

WORLD & NATIONAL REPORT MARKET DATABASE & SPREADSHEETS: 1332 World Database tables & Spreadsheets covering business scenarios. 1435 World Database tables & Spreadsheets covering Markets, Market Forecast, Financial Forecast, Financial Margins, Historic Financial, Historic Costs, Industry Norms for each country. 3816 National Database tables & Spreadsheets covering business scenarios.

FINANCIAL SPREADSHEETS & DATABASES: 188 Balance Sheet, Financial Margins & Ratios for each of 103 Business Scenarios - by Country by Year - Forecast Current Year to next 7 years, Forecast Current Year to 2044.

INDUSTRY SPREADSHEETS & DATABASES: 820 Database tables & Spreadsheets



covering Historic Industry Balance Sheet Data, Forecast Industry Financial Data, Industry Profiles & Norms - by Country by Year - Forecast Current Year to next 7 years, Forecast Current Year to 2044.

NATIONAL DATA - by Country by Year. The report is produced on a DVD containing the entire report web and databases, and it is also supplied online as a zipped file. Readers can access & reproduce the information for their own documents or reports. Tables & databases as Access & Excel formats on the DVD to enable readers to produce their own spreadsheet calculations and modelling.

111 Products covered for over 200 Countries: 2145 pages, 10052 spreadsheets, 9709 database tables, 599 diagrams & maps.

This database is updated monthly. 12 months Full After-Sales Services & Updates available from the publishers.

This database is also available as 9 Regional Reports: Canada and the USA, Central America (31 countries), South America (13 countries), Europe (45 countries), Eurasia (4 countries), Middle East (19 Countries), Africa (54 countries), Asia (48 countries), and Oceania (20 countries).

This database is also available as reports for individual countries, and also reports on Cities and Towns within particular countries.



Contents

NONDEPOSITORY CREDIT INTERMEDIATION MISCELLANEOUS REVENUES GLOBAL REPORT

The Market for Nondepository Credit Intermediation Miscellaneous Revenues in each country by Products & Services.

The Nondepository Credit Intermediation Miscellaneous Revenues World Report covers:

TIME SERIES:

Historic Past 7 years to Current Year - by each year. Forecasts Current Year to Next 7 years - by each year.

TABLE OF CONTENTS:

Report Specifications Products Countries

World Market Historic: US\$ Million World Market Forecast: US\$ Million Canada & USA Market Historic: US\$ Million Canada & USA Market Forecast: US\$ Million Central America Market Historic: US\$ Million Central America Market Forecast: US\$ Million South America Market Historic: US\$ Million South America Market Forecast: US\$ Million Europe Market Historic: US\$ Million Europe Market Forecast: US\$ Million Eurasia Market Historic: US\$ Million Eurasia Market Forecast: US\$ Million Middle East Market Historic: US\$ Million Middle East Market Forecast: US\$ Million Africa Market Historic: US\$ Million Africa Market Forecast: US\$ Million Asia Market Historic: US\$ Million

Nondepository Credit Intermediation Miscellaneous Revenues Global Report



Asia Market Forecast: US\$ Million Oceania Market Historic: US\$ Million Oceania Market Forecast: US\$ Million

Algeria Market Historic: US\$ Million Algeria Market Forecast: US\$ Million Algeria Financials Historic Algeria Financials Forecast Algeria Industry Norms Argentina Market Historic: US\$ Million Argentina Market Forecast: US\$ Million Argentina Financials Historic Argentina Financials Forecast Argentina Industry Norms Australia Market Historic: US\$ Million Australia Market Forecast: US\$ Million Australia Financials Historic Australia Financials Forecast Australia Industry Norms Austria Market Historic: US\$ Million Austria Market Forecast: US\$ Million Austria Financials Historic Austria Financials Forecast Austria Industry Norms Azerbaijan Market Historic: US\$ Million Azerbaijan Market Forecast: US\$ Million Azerbaijan Financials Historic Azerbaijan Financials Forecast Azerbaijan Industry Norms Bahrain Market Historic: US\$ Million Bahrain Market Forecast: US\$ Million **Bahrain Financials Historic Bahrain Financials Forecast Bahrain Industry Norms** Bangladesh Market Historic: US\$ Million Bangladesh Market Forecast: US\$ Million **Bangladesh Financials Historic Bangladesh Financials Forecast** Bangladesh Industry Norms



Belarus Market Historic: US\$ Million Belarus Market Forecast: US\$ Million **Belarus Financials Historic Belarus Financials Forecast Belarus Industry Norms** Belgium Market Historic: US\$ Million Belgium Market Forecast: US\$ Million **Belgium Financials Historic Belgium Financials Forecast Belgium Industry Norms** Bolivia Market Historic: US\$ Million Bolivia Market Forecast: US\$ Million **Bolivia Financials Historic Bolivia Financials Forecast Bolivia Industry Norms** Bosnia and Herzegovina Market Historic: US\$ Million Bosnia and Herzegovina Market Forecast: US\$ Million Bosnia and Herzegovina Financials Historic Bosnia and Herzegovina Financials Forecast Bosnia and Herzegovina Industry Norms Botswana Market Historic: US\$ Million Botswana Market Forecast: US\$ Million **Botswana Financials Historic Botswana Financials Forecast Botswana Industry Norms** Brazil Market Historic: US\$ Million Brazil Market Forecast: US\$ Million **Brazil Financials Historic Brazil Financials Forecast Brazil Industry Norms** Bulgaria Market Historic: US\$ Million Bulgaria Market Forecast: US\$ Million **Bulgaria Financials Historic Bulgaria Financials Forecast Bulgaria Industry Norms** Cambodia Market Historic: US\$ Million Cambodia Market Forecast: US\$ Million Cambodia Financials Historic **Cambodia Financials Forecast**



Cambodia Industry Norms Canada Market Historic: US\$ Million Canada Market Forecast: US\$ Million Canada Financials Historic Canada Financials Forecast Canada Industry Norms Chile Market Historic: US\$ Million Chile Market Forecast: US\$ Million Chile Financials Historic Chile Financials Forecast Chile Industry Norms China Market Historic: US\$ Million China Market Forecast: US\$ Million China Financials Historic China Financials Forecast China Industry Norms Colombia Market Historic: US\$ Million Colombia Market Forecast: US\$ Million **Colombia Financials Historic Colombia Financials Forecast Colombia Industry Norms** Costa Rica Market Historic: US\$ Million Costa Rica Market Forecast: US\$ Million Costa Rica Financials Historic Costa Rica Financials Forecast Costa Rica Industry Norms Croatia Market Historic: US\$ Million Croatia Market Forecast: US\$ Million Croatia Financials Historic **Croatia Financials Forecast** Croatia Industry Norms Cuba Market Historic: US\$ Million Cuba Market Forecast: US\$ Million Cuba Financials Historic **Cuba Financials Forecast** Cuba Industry Norms Cyprus Market Historic: US\$ Million Cyprus Market Forecast: US\$ Million Cyprus Financials Historic

Nondepository Credit Intermediation Miscellaneous Revenues Global Report



Cyprus Financials Forecast Cyprus Industry Norms Czech Republic Market Historic: US\$ Million Czech Republic Market Forecast: US\$ Million Czech Republic Financials Historic **Czech Republic Financials Forecast** Czech Republic Industry Norms Denmark Market Historic: US\$ Million Denmark Market Forecast: US\$ Million **Denmark Financials Historic Denmark Financials Forecast Denmark Industry Norms** Ecuador Market Historic: US\$ Million Ecuador Market Forecast: US\$ Million Ecuador Financials Historic **Ecuador Financials Forecast** Ecuador Industry Norms Egypt Market Historic: US\$ Million Egypt Market Forecast: US\$ Million Egypt Financials Historic Egypt Financials Forecast Egypt Industry Norms El Salvador Market Historic: US\$ Million El Salvador Market Forecast: US\$ Million El Salvador Financials Historic El Salvador Financials Forecast El Salvador Industry Norms Estonia Market Historic: US\$ Million Estonia Market Forecast: US\$ Million Estonia Financials Historic Estonia Financials Forecast Estonia Industry Norms Finland Market Historic: US\$ Million Finland Market Forecast: US\$ Million **Finland Financials Historic Finland Financials Forecast Finland Industry Norms** France Market Historic: US\$ Million France Market Forecast: US\$ Million



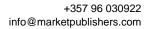
France Financials Historic France Financials Forecast France Industry Norms French Guiana Market Historic: US\$ Million French Guiana Market Forecast: US\$ Million French Guiana Financials Historic French Guiana Financials Forecast French Guiana Industry Norms Georgia Market Historic: US\$ Million Georgia Market Forecast: US\$ Million Georgia Financials Historic Georgia Financials Forecast Georgia Industry Norms Germany Market Historic: US\$ Million Germany Market Forecast: US\$ Million **Germany Financials Historic Germany Financials Forecast** Germany Industry Norms Ghana Market Historic: US\$ Million Ghana Market Forecast: US\$ Million **Ghana Financials Historic Ghana Financials Forecast** Ghana Industry Norms Greece Market Historic: US\$ Million Greece Market Forecast: US\$ Million Greece Financials Historic **Greece Financials Forecast** Greece Industry Norms Guyana Market Historic: US\$ Million Guyana Market Forecast: US\$ Million Guyana Financials Historic **Guyana Financials Forecast** Guyana Industry Norms Honduras Market Historic: US\$ Million Honduras Market Forecast: US\$ Million Honduras Financials Historic Honduras Financials Forecast Honduras Industry Norms Hong Kong Market Historic: US\$ Million



Hong Kong Market Forecast: US\$ Million Hong Kong Financials Historic Hong Kong Financials Forecast Hong Kong Industry Norms Hungary Market Historic: US\$ Million Hungary Market Forecast: US\$ Million Hungary Financials Historic Hungary Financials Forecast Hungary Industry Norms Iceland Market Historic: US\$ Million Iceland Market Forecast: US\$ Million Iceland Financials Historic **Iceland Financials Forecast Iceland Industry Norms** India Market Historic: US\$ Million India Market Forecast: US\$ Million India Financials Historic India Financials Forecast India Industry Norms Indonesia Market Historic: US\$ Million Indonesia Market Forecast: US\$ Million Indonesia Financials Historic Indonesia Financials Forecast Indonesia Industry Norms Iran Market Historic: US\$ Million Iran Market Forecast: US\$ Million Iran Financials Historic Iran Financials Forecast Iran Industry Norms Ireland Market Historic: US\$ Million Ireland Market Forecast: US\$ Million **Ireland Financials Historic Ireland Financials Forecast** Ireland Industry Norms Israel Market Historic: US\$ Million Israel Market Forecast: US\$ Million **Israel Financials Historic Israel Financials Forecast** Israel Industry Norms

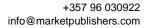


Italy Market Historic: US\$ Million Italy Market Forecast: US\$ Million **Italy Financials Historic Italy Financials Forecast** Italy Industry Norms Jamaica Market Historic: US\$ Million Jamaica Market Forecast: US\$ Million Jamaica Financials Historic Jamaica Financials Forecast Jamaica Industry Norms Japan Market Historic: US\$ Million Japan Market Forecast: US\$ Million Japan Financials Historic Japan Financials Forecast Japan Industry Norms Kazakhstan Market Historic: US\$ Million Kazakhstan Market Forecast: US\$ Million Kazakhstan Financials Historic Kazakhstan Financials Forecast Kazakhstan Industry Norms Kenya Market Historic: US\$ Million Kenya Market Forecast: US\$ Million Kenya Financials Historic Kenya Financials Forecast Kenya Industry Norms Kuwait Market Historic: US\$ Million Kuwait Market Forecast: US\$ Million Kuwait Financials Historic Kuwait Financials Forecast Kuwait Industry Norms Kyrgyzstan Market Historic: US\$ Million Kyrgyzstan Market Forecast: US\$ Million Kyrgyzstan Financials Historic Kyrgyzstan Financials Forecast Kyrgyzstan Industry Norms Laos Market Historic: US\$ Million Laos Market Forecast: US\$ Million Laos Financials Historic Laos Financials Forecast





Laos Industry Norms Latvia Market Historic: US\$ Million Latvia Market Forecast: US\$ Million Latvia Financials Historic Latvia Financials Forecast Latvia Industry Norms Lebanon Market Historic: US\$ Million Lebanon Market Forecast: US\$ Million Lebanon Financials Historic Lebanon Financials Forecast Lebanon Industry Norms Lithuania Market Historic: US\$ Million Lithuania Market Forecast: US\$ Million Lithuania Financials Historic Lithuania Financials Forecast Lithuania Industry Norms Luxembourg Market Historic: US\$ Million Luxembourg Market Forecast: US\$ Million Luxembourg Financials Historic Luxembourg Financials Forecast Luxembourg Industry Norms Malawi Market Historic: US\$ Million Malawi Market Forecast: US\$ Million Malawi Financials Historic Malawi Financials Forecast Malawi Industry Norms Malaysia Market Historic: US\$ Million Malaysia Market Forecast: US\$ Million Malaysia Financials Historic Malaysia Financials Forecast Malaysia Industry Norms Mexico Market Historic: US\$ Million Mexico Market Forecast: US\$ Million Mexico Financials Historic **Mexico Financials Forecast** Mexico Industry Norms Morocco Market Historic: US\$ Million Morocco Market Forecast: US\$ Million Morocco Financials Historic





Morocco Financials Forecast Morocco Industry Norms Netherlands Market Historic: US\$ Million Netherlands Market Forecast: US\$ Million Netherlands Financials Historic Netherlands Financials Forecast Netherlands Industry Norms New Zealand Market Historic: US\$ Million New Zealand Market Forecast: US\$ Million New Zealand Financials Historic New Zealand Financials Forecast New Zealand Industry Norms Nicaragua Market Historic: US\$ Million Nicaragua Market Forecast: US\$ Million Nicaragua Financials Historic Nicaragua Financials Forecast Nicaragua Industry Norms Nigeria Market Historic: US\$ Million Nigeria Market Forecast: US\$ Million Nigeria Financials Historic Nigeria Financials Forecast Nigeria Industry Norms Norway Market Historic: US\$ Million Norway Market Forecast: US\$ Million **Norway Financials Historic** Norway Financials Forecast Norway Industry Norms Pakistan Market Historic: US\$ Million Pakistan Market Forecast: US\$ Million Pakistan Financials Historic Pakistan Financials Forecast Pakistan Industry Norms Panama Market Historic: US\$ Million Panama Market Forecast: US\$ Million Panama Financials Historic Panama Financials Forecast Panama Industry Norms Paraguay Market Historic: US\$ Million Paraguay Market Forecast: US\$ Million





Paraguay Financials Historic Paraguay Financials Forecast Paraguay Industry Norms Peru Market Historic: US\$ Million Peru Market Forecast: US\$ Million Peru Financials Historic Peru Financials Forecast Peru Industry Norms Philippines Market Historic: US\$ Million Philippines Market Forecast: US\$ Million **Philippines Financials Historic Philippines Financials Forecast** Philippines Industry Norms Poland Market Historic: US\$ Million Poland Market Forecast: US\$ Million **Poland Financials Historic** Poland Financials Forecast Poland Industry Norms Portugal Market Historic: US\$ Million Portugal Market Forecast: US\$ Million Portugal Financials Historic Portugal Financials Forecast Portugal Industry Norms Romania Market Historic: US\$ Million Romania Market Forecast: US\$ Million **Romania Financials Historic Romania Financials Forecast** Romania Industry Norms Russia Market Historic: US\$ Million Russia Market Forecast: US\$ Million **Russia Financials Historic Russia Financials Forecast** Russia Industry Norms Saudi Arabia Market Historic: US\$ Million Saudi Arabia Market Forecast: US\$ Million Saudi Arabia Financials Historic Saudi Arabia Financials Forecast Saudi Arabia Industry Norms Serbia and Montenegro Market Historic: US\$ Million



Serbia and Montenegro Market Forecast: US\$ Million Serbia and Montenegro Financials Historic Serbia and Montenegro Financials Forecast Serbia and Montenegro Industry Norms Singapore Market Historic: US\$ Million Singapore Market Forecast: US\$ Million **Singapore Financials Historic** Singapore Financials Forecast Singapore Industry Norms Slovakia Market Historic: US\$ Million Slovakia Market Forecast: US\$ Million Slovakia Financials Historic Slovakia Financials Forecast Slovakia Industry Norms Slovenia Market Historic: US\$ Million Slovenia Market Forecast: US\$ Million Slovenia Financials Historic Slovenia Financials Forecast Slovenia Industry Norms South Africa Market Historic: US\$ Million South Africa Market Forecast: US\$ Million South Africa Financials Historic South Africa Financials Forecast South Africa Industry Norms South Korea Market Historic: US\$ Million South Korea Market Forecast: US\$ Million South Korea Financials Historic South Korea Financials Forecast South Korea Industry Norms Spain Market Historic: US\$ Million Spain Market Forecast: US\$ Million **Spain Financials Historic** Spain Financials Forecast Spain Industry Norms Sri Lanka Market Historic: US\$ Million Sri Lanka Market Forecast: US\$ Million Sri Lanka Financials Historic Sri Lanka Financials Forecast Sri Lanka Industry Norms



Suriname Market Historic: US\$ Million Suriname Market Forecast: US\$ Million Suriname Financials Historic **Suriname Financials Forecast** Suriname Industry Norms Sweden Market Historic: US\$ Million Sweden Market Forecast: US\$ Million Sweden Financials Historic Sweden Financials Forecast Sweden Industry Norms Switzerland Market Historic: US\$ Million Switzerland Market Forecast: US\$ Million Switzerland Financials Historic Switzerland Financials Forecast Switzerland Industry Norms Taiwan Market Historic: US\$ Million Taiwan Market Forecast: US\$ Million **Taiwan Financials Historic Taiwan Financials Forecast Taiwan Industry Norms** Tanzania Market Historic: US\$ Million Tanzania Market Forecast: US\$ Million **Tanzania Financials Historic Tanzania Financials Forecast Tanzania Industry Norms** Thailand Market Historic: US\$ Million Thailand Market Forecast: US\$ Million **Thailand Financials Historic Thailand Financials Forecast** Thailand Industry Norms **Tunisia Market Historic: US\$ Million Tunisia Market Forecast: US\$ Million Tunisia Financials Historic Tunisia Financials Forecast Tunisia Industry Norms** Turkey Market Historic: US\$ Million Turkey Market Forecast: US\$ Million **Turkey Financials Historic Turkey Financials Forecast**



Turkey Industry Norms Uganda Market Historic: US\$ Million Uganda Market Forecast: US\$ Million Uganda Financials Historic Uganda Financials Forecast Uganda Industry Norms Ukraine Market Historic: US\$ Million Ukraine Market Forecast: US\$ Million Ukraine Financials Historic Ukraine Financials Forecast Ukraine Industry Norms United Arab Emirates Market Historic: US\$ Million United Arab Emirates Market Forecast: US\$ Million United Arab Emirates Financials Historic United Arab Emirates Financials Forecast United Arab Emirates Industry Norms United Kingdom Market Historic: US\$ Million United Kingdom Market Forecast: US\$ Million United Kingdom Financials Historic **United Kingdom Financials Forecast** United Kingdom Industry Norms United States Market Historic: US\$ Million United States Market Forecast: US\$ Million United States Financials Historic **United States Financials Forecast** United States Industry Norms Uruguay Market Historic: US\$ Million Uruguay Market Forecast: US\$ Million **Uruguay Financials Historic Uruguay Financials Forecast Uruguay Industry Norms** Uzbekistan Market Historic: US\$ Million Uzbekistan Market Forecast: US\$ Million Uzbekistan Financials Historic **Uzbekistan Financials Forecast** Uzbekistan Industry Norms Venezuela Market Historic: US\$ Million Venezuela Market Forecast: US\$ Million Venezuela Financials Historic



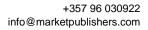
Venezuela Financials Forecast Venezuela Industry Norms Vietnam Market Historic: US\$ Million Vietnam Market Forecast: US\$ Million Vietnam Financials Historic Vietnam Financials Forecast Vietnam Industry Norms Zambia Market Historic: US\$ Million Zambia Market Forecast: US\$ Million Zambia Financials Historic Zambia Financials Forecast Zambia Industry Norms

Market Notes & Definitions Financial Notes & Definitions Industry Norms Definitions

To upgrade to the full Database Edition you can use the coupon to order the upgrade edition you need at a reduced cost.

Methodology Database Editions Editions available Markets & Products Products covered Geographic Coverage Financial data General Contents Database Edition Market Research Contents Databases & Structures Spreadsheets Chapters Countries

Toolkits Proprietary Software package compatibility Resource Web The Entry Level product





Real Time Support Research & Survey Methodology Analysis

Appendix 1: Regional Report country coverage
Appendix 2: About the After-Sales Service
How to order After-Sales Services
Modular Research
1. Market Research
2. Distribution Channels & End Users Data
3. Survey Data
4. Corporate Data
5. Additional Data
Database Products supported by the After-Sales Service

About DataGroup



I would like to order

Product name: Nondepository Credit Intermediation Miscellaneous Revenues Global Report Product link: <u>https://marketpublishers.com/r/N74B78BC98DEN.html</u>

Price: US\$ 950.00 (Single User License / Electronic Delivery) If you want to order Corporate License or Hard Copy, please, contact our Customer Service: <u>info@marketpublishers.com</u>

Payment

To pay by Credit Card (Visa, MasterCard, American Express, PayPal), please, click button on product page <u>https://marketpublishers.com/r/N74B78BC98DEN.html</u>