

Global Telecom Expense Management Market Size study & Forecast, by Solution, Service, Deployment, Enterprise, Industry Vertical and Regional Forecasts 2025-2035

https://marketpublishers.com/r/G2281BE4F35CEN.html

Date: June 2025

Pages: 285

Price: US\$ 3,218.00 (Single User License)

ID: G2281BE4F35CEN

Abstracts

The Global Telecom Expense Management (TEM) Market is valued at approximately USD 3.59 billion in 2024 and is anticipated to expand with a remarkable CAGR of 11.90% over the forecast period 2025-2035. Telecom Expense Management refers to the set of processes, software, and services designed to manage, monitor, and optimize enterprise communication costs. As enterprises become increasingly digitized and reliant on global connectivity, the urgency to gain visibility into complex telecom infrastructures has never been more pronounced. This surge in digital ecosystems—spanning cloud communications, VoIP, mobile fleets, and unified communications—has amplified the need for intelligent cost governance. TEM platforms are being rapidly adopted to automate invoice audits, eliminate billing discrepancies, enforce contract compliance, and optimize telecom resources in real time.

Rising telecom usage across global enterprises, especially amid widespread digital transformation and the hybrid workforce culture, has escalated the deployment of sophisticated expense management tools. As organizations scale across geographies, they must navigate the maze of varying telecom tariffs, vendor contracts, roaming policies, and regulatory obligations. Herein lies the critical value proposition of modern TEM systems, which now extend far beyond cost tracking to include real-time analytics, Al-driven forecasting, cloud migration planning, and mobile device lifecycle management. The adoption of cloud-based TEM solutions, in particular, has unlocked scalability and accessibility for small and medium enterprises, further intensifying competition within the market.



Geographically, North America continues to dominate the global landscape due to early adoption of digital infrastructure, presence of key vendors, and high IT spending among Fortune 500 companies. The region's robust telecom ecosystem and enterprise maturity have fostered a fertile environment for TEM solution providers. Meanwhile, Asia Pacific is projected to grow at an accelerated pace, fueled by rising digitization across industries in countries such as India, China, and Southeast Asian economies. Europe maintains a strong foothold with stringent regulatory frameworks pushing enterprises to adopt more transparent and auditable telecom cost structures. Latin America and the Middle East & Africa are gradually catching up, driven by the expansion of enterprise mobility, cloud computing, and IT outsourcing initiatives.

Major market player included in this report are: Calero-MDSL Tangoe Inc. **IBM** Corporation Accenture plc Sakon Valicom Vodafone Group Plc Cimpl (Upland Software, Inc.) Tellennium, Inc. Network Control **Avotus Corporation Dimension Data**

Econocom Group



Asentinel

Cass Information Systems, Inc.

Global Telecom Expense Management Market Report Scope:

Historical Data – 2023, 2024

Base Year for Estimation - 2024

Forecast period - 2025-2035

Report Coverage - Revenue forecast, Company Ranking, Competitive Landscape, Growth factors, and Trends

Regional Scope - North America; Europe; Asia Pacific; Latin America; Middle East & Africa

Customization Scope - Free report customization (equivalent up to 8 analysts' working hours) with purchase. Addition or alteration to country, regional & segment scope*

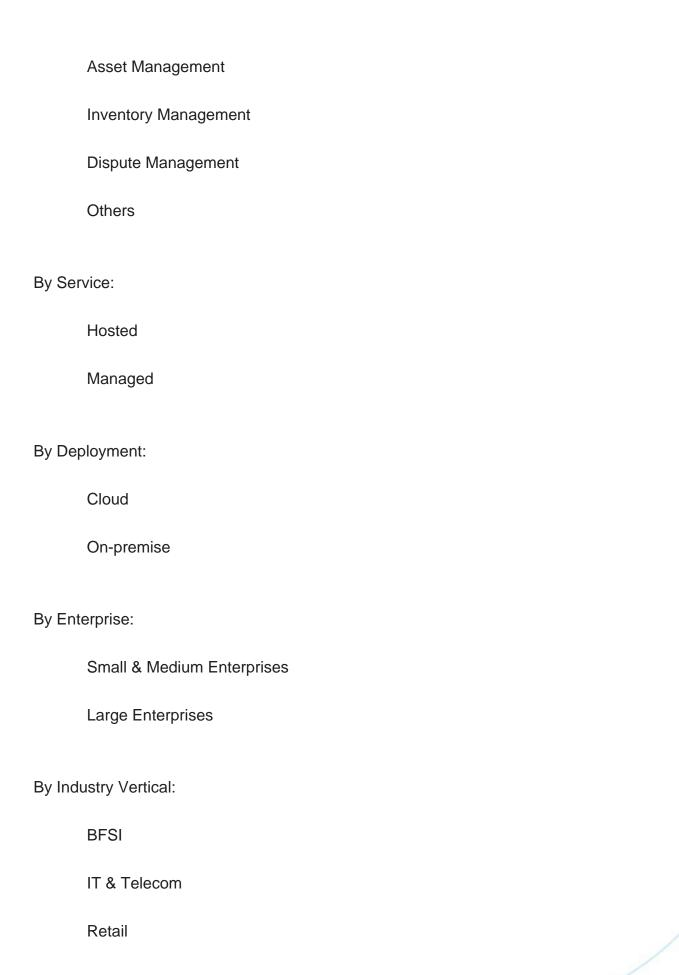
The objective of the study is to define market sizes of different segments & countries in recent years and to forecast the values for the coming years. The report is designed to incorporate both qualitative and quantitative aspects of the industry within the countries involved in the study. The report also provides detailed information about crucial aspects, such as driving factors and challenges, which will define the future growth of the market. Additionally, it incorporates potential opportunities in micro-markets for stakeholders to invest, along with a detailed analysis of the competitive landscape and product offerings of key players. The detailed segments and sub-segments of the market are explained below:

By Solution:

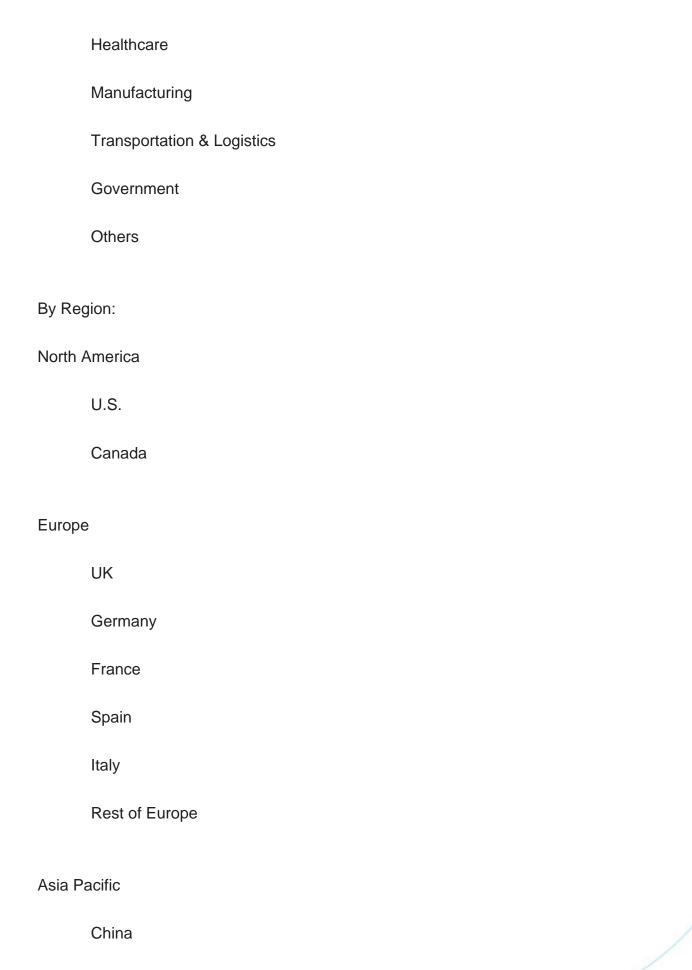
Invoice Management

Ordering & Provisioning Management

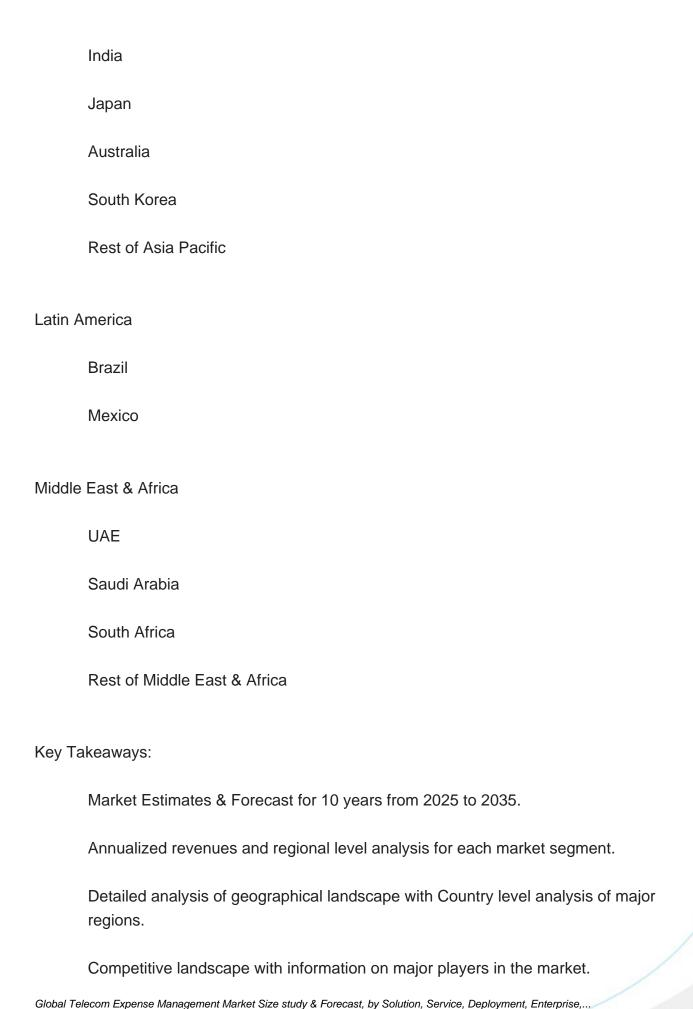














Analysis of key business strategies and recommendations on future market approach.

Analysis of competitive structure of the market.

Demand side and supply side analysis of the market.



Contents

CHAPTER 1. GLOBAL TELECOM EXPENSE MANAGEMENT MARKET REPORT SCOPE & METHODOLOGY

- 1.1. Research Objective
- 1.2. Research Methodology
 - 1.2.1. Forecast Model
 - 1.2.2. Desk Research
 - 1.2.3. Top Down and Bottom-Up Approach
- 1.3. Research Attributes
- 1.4. Scope of the Study
- 1.4.1. Market Definition
- 1.4.2. Market Segmentation
- 1.5. Research Assumption
 - 1.5.1. Inclusion & Exclusion
 - 1.5.2. Limitations
 - 1.5.3. Years Considered for the Study

CHAPTER 2. EXECUTIVE SUMMARY

- 2.1. CEO/CXO Standpoint
- 2.2. Strategic Insights
- 2.3. ESG Analysis
- 2.4. Key Findings

CHAPTER 3. GLOBAL TELECOM EXPENSE MANAGEMENT MARKET FORCES ANALYSIS

- 3.1. Market Forces Shaping the Global Telecom Expense Management Market (2024-2035)
- 3.2. Drivers
- 3.2.1. Proliferation of Telecom Services and Digital Transformation
- 3.2.2. Need for Cost Optimization and Compliance Enforcement
- 3.3. Restraints
 - 3.3.1. High Implementation Costs and Legacy System Integration
 - 3.3.2. Data Security, Privacy, and Integration Challenges
- 3.4. Opportunities
- 3.4.1. Expansion of Cloud-Based TEM Deployments



3.4.2. AI-Enabled Analytics and Predictive Forecasting

CHAPTER 4. GLOBAL TELECOM EXPENSE MANAGEMENT INDUSTRY ANALYSIS

- 4.1. Porter's Five Forces Model
- 4.1.1. Bargaining Power of Buyer
- 4.1.2. Bargaining Power of Supplier
- 4.1.3. Threat of New Entrants
- 4.1.4. Threat of Substitutes
- 4.1.5. Competitive Rivalry
- 4.2. Porter's Five Force Forecast Model (2024-2035)
- 4.3. PESTEL Analysis
 - 4.3.1. Political
 - 4.3.2. Economical
 - 4.3.3. Social
 - 4.3.4. Technological
 - 4.3.5. Environmental
 - 4.3.6. Legal
- 4.4. Top Investment Opportunities
- 4.5. Top Winning Strategies (2025)
- 4.6. Market Share Analysis (2024-2025)
- 4.7. Global Pricing Analysis and Trends 2025
- 4.8. Analyst Recommendation & Conclusion

CHAPTER 5. GLOBAL TELECOM EXPENSE MANAGEMENT MARKET SIZE & FORECASTS BY SOLUTION AND SERVICE 2025-2035

- 5.1. Market Overview
- 5.2. Global Market Performance Potential Analysis (2025)
- 5.3. Solution
 - 5.3.1. Invoice Management
 - 5.3.1.1. Top Countries Breakdown Estimates & Forecasts, 2024-2035
 - 5.3.1.2. Market Size Analysis, by Region, 2025-2035
 - 5.3.2. Ordering & Provisioning Management
 - 5.3.2.1. Top Countries Breakdown Estimates & Forecasts, 2024-2035
 - 5.3.2.2. Market Size Analysis, by Region, 2025-2035
 - 5.3.3. Asset Management
 - 5.3.3.1. Top Countries Breakdown Estimates & Forecasts, 2024-2035
 - 5.3.3.2. Market Size Analysis, by Region, 2025-2035



- 5.3.4. Inventory Management
 - 5.3.4.1. Top Countries Breakdown Estimates & Forecasts, 2024-2035
 - 5.3.4.2. Market Size Analysis, by Region, 2025-2035
- 5.3.5. Dispute Management
 - 5.3.5.1. Top Countries Breakdown Estimates & Forecasts, 2024-2035
- 5.3.5.2. Market Size Analysis, by Region, 2025-2035
- 5.3.6. Others
 - 5.3.6.1. Top Countries Breakdown Estimates & Forecasts, 2024-2035
 - 5.3.6.2. Market Size Analysis, by Region, 2025-2035
- 5.4. Service
 - 5.4.1. Hosted
 - 5.4.1.1. Top Countries Breakdown Estimates & Forecasts, 2024-2035
 - 5.4.1.2. Market Size Analysis, by Region, 2025-2035
 - 5.4.2. Managed
 - 5.4.2.1. Top Countries Breakdown Estimates & Forecasts, 2024-2035
 - 5.4.2.2. Market Size Analysis, by Region, 2025-2035

CHAPTER 6. GLOBAL TELECOM EXPENSE MANAGEMENT MARKET SIZE & FORECASTS BY DEPLOYMENT, ENTERPRISE, INDUSTRY VERTICAL 2025-2035

- 6.1. Market Overview
- 6.2. Global Market Performance Potential Analysis (2025)
- 6.3. Deployment
 - 6.3.1. Cloud
 - 6.3.1.1. Top Countries Breakdown Estimates & Forecasts, 2024-2035
 - 6.3.1.2. Market Size Analysis, by Region, 2025-2035
 - 6.3.2. On-premise
 - 6.3.2.1. Top Countries Breakdown Estimates & Forecasts, 2024-2035
 - 6.3.2.2. Market Size Analysis, by Region, 2025-2035
- 6.4. Enterprise
 - 6.4.1. Small & Medium Enterprises
 - 6.4.1.1. Top Countries Breakdown Estimates & Forecasts, 2024-2035
 - 6.4.1.2. Market Size Analysis, by Region, 2025-2035
 - 6.4.2. Large Enterprises
 - 6.4.2.1. Top Countries Breakdown Estimates & Forecasts, 2024-2035
 - 6.4.2.2. Market Size Analysis, by Region, 2025-2035
- 6.5. Industry Vertical
 - 6.5.1. BFSI
 - 6.5.1.1. Top Countries Breakdown Estimates & Forecasts, 2024-2035



- 6.5.1.2. Market Size Analysis, by Region, 2025-2035
- 6.5.2. IT & Telecom
 - 6.5.2.1. Top Countries Breakdown Estimates & Forecasts, 2024-2035
 - 6.5.2.2. Market Size Analysis, by Region, 2025-2035
- 6.5.3. Retail
 - 6.5.3.1. Top Countries Breakdown Estimates & Forecasts, 2024-2035
- 6.5.3.2. Market Size Analysis, by Region, 2025-2035
- 6.5.4. Healthcare
 - 6.5.4.1. Top Countries Breakdown Estimates & Forecasts, 2024-2035
 - 6.5.4.2. Market Size Analysis, by Region, 2025-2035
- 6.5.5. Manufacturing
 - 6.5.5.1. Top Countries Breakdown Estimates & Forecasts, 2024-2035
 - 6.5.5.2. Market Size Analysis, by Region, 2025-2035
- 6.5.6. Transportation & Logistics
 - 6.5.6.1. Top Countries Breakdown Estimates & Forecasts, 2024-2035
 - 6.5.6.2. Market Size Analysis, by Region, 2025-2035
- 6.5.7. Government
 - 6.5.7.1. Top Countries Breakdown Estimates & Forecasts, 2024-2035
- 6.5.7.2. Market Size Analysis, by Region, 2025-2035
- 6.5.8. Others
 - 6.5.8.1. Top Countries Breakdown Estimates & Forecasts, 2024-2035
- 6.5.8.2. Market Size Analysis, by Region, 2025-2035

CHAPTER 7. GLOBAL TELECOM EXPENSE MANAGEMENT MARKET SIZE & FORECASTS BY REGION 2025-2035

- 7.1. Telecom Expense Management Market, Regional Market Snapshot
- 7.2. Top Leading & Emerging Countries
- 7.3. North America Telecom Expense Management Market
 - 7.3.1. U.S. Telecom Expense Management Market
 - 7.3.1.1. Solution Breakdown Size & Forecasts, 2025-2035
 - 7.3.1.2. Service Breakdown Size & Forecasts, 2025-2035
 - 7.3.1.3. Deployment Breakdown Size & Forecasts, 2025-2035
 - 7.3.1.4. Enterprise Breakdown Size & Forecasts, 2025-2035
 - 7.3.1.5. Industry Vertical Breakdown Size & Forecasts, 2025-2035
 - 7.3.2. Canada Telecom Expense Management Market
 - 7.3.2.1. Solution Breakdown Size & Forecasts, 2025-2035
 - 7.3.2.2. Service Breakdown Size & Forecasts, 2025-2035
 - 7.3.2.3. Deployment Breakdown Size & Forecasts, 2025-2035



- 7.3.2.4. Enterprise Breakdown Size & Forecasts, 2025-2035
- 7.3.2.5. Industry Vertical Breakdown Size & Forecasts, 2025-2035
- 7.4. Europe Telecom Expense Management Market
 - 7.4.1. UK Telecom Expense Management Market
 - 7.4.1.1. Solution Breakdown Size & Forecasts, 2025-2035
 - 7.4.1.2. Service Breakdown Size & Forecasts, 2025-2035
 - 7.4.1.3. Deployment Breakdown Size & Forecasts, 2025-2035
 - 7.4.1.4. Enterprise Breakdown Size & Forecasts, 2025-2035
 - 7.4.1.5. Industry Vertical Breakdown Size & Forecasts, 2025-2035
 - 7.4.2. Germany Telecom Expense Management Market
 - 7.4.2.1. Solution Breakdown Size & Forecasts, 2025-2035
 - 7.4.2.2. Service Breakdown Size & Forecasts, 2025-2035
 - 7.4.2.3. Deployment Breakdown Size & Forecasts, 2025-2035
 - 7.4.2.4. Enterprise Breakdown Size & Forecasts, 2025-2035
 - 7.4.2.5. Industry Vertical Breakdown Size & Forecasts, 2025-2035
 - 7.4.3. France Telecom Expense Management Market
 - 7.4.3.1. Solution Breakdown Size & Forecasts, 2025-2035
 - 7.4.3.2. Service Breakdown Size & Forecasts, 2025-2035
 - 7.4.3.3. Deployment Breakdown Size & Forecasts, 2025-2035
 - 7.4.3.4. Enterprise Breakdown Size & Forecasts, 2025-2035
 - 7.4.3.5. Industry Vertical Breakdown Size & Forecasts, 2025-2035
 - 7.4.4. Spain Telecom Expense Management Market
 - 7.4.4.1. Solution Breakdown Size & Forecasts, 2025-2035
 - 7.4.4.2. Service Breakdown Size & Forecasts, 2025-2035
 - 7.4.4.3. Deployment Breakdown Size & Forecasts, 2025-2035
 - 7.4.4.4. Enterprise Breakdown Size & Forecasts, 2025-2035
 - 7.4.4.5. Industry Vertical Breakdown Size & Forecasts, 2025-2035
 - 7.4.5. Italy Telecom Expense Management Market
 - 7.4.5.1. Solution Breakdown Size & Forecasts, 2025-2035
 - 7.4.5.2. Service Breakdown Size & Forecasts, 2025-2035
 - 7.4.5.3. Deployment Breakdown Size & Forecasts, 2025-2035
 - 7.4.5.4. Enterprise Breakdown Size & Forecasts, 2025-2035
 - 7.4.5.5. Industry Vertical Breakdown Size & Forecasts, 2025-2035
 - 7.4.6. Rest of Europe Telecom Expense Management Market
 - 7.4.6.1. Solution Breakdown Size & Forecasts, 2025-2035
 - 7.4.6.2. Service Breakdown Size & Forecasts, 2025-2035
 - 7.4.6.3. Deployment Breakdown Size & Forecasts, 2025-2035
 - 7.4.6.4. Enterprise Breakdown Size & Forecasts, 2025-2035
 - 7.4.6.5. Industry Vertical Breakdown Size & Forecasts, 2025-2035



- 7.5. Asia Pacific Telecom Expense Management Market
 - 7.5.1. China Telecom Expense Management Market
 - 7.5.1.1. Solution Breakdown Size & Forecasts, 2025-2035
 - 7.5.1.2. Service Breakdown Size & Forecasts, 2025-2035
 - 7.5.1.3. Deployment Breakdown Size & Forecasts, 2025-2035
 - 7.5.1.4. Enterprise Breakdown Size & Forecasts, 2025-2035
 - 7.5.1.5. Industry Vertical Breakdown Size & Forecasts, 2025-2035
 - 7.5.2. India Telecom Expense Management Market
 - 7.5.2.1. Solution Breakdown Size & Forecasts, 2025-2035
 - 7.5.2.2. Service Breakdown Size & Forecasts, 2025-2035
 - 7.5.2.3. Deployment Breakdown Size & Forecasts, 2025-2035
 - 7.5.2.4. Enterprise Breakdown Size & Forecasts, 2025-2035
 - 7.5.2.5. Industry Vertical Breakdown Size & Forecasts, 2025-2035
 - 7.5.3. Japan Telecom Expense Management Market
 - 7.5.3.1. Solution Breakdown Size & Forecasts, 2025-2035
 - 7.5.3.2. Service Breakdown Size & Forecasts, 2025-2035
 - 7.5.3.3. Deployment Breakdown Size & Forecasts, 2025-2035
 - 7.5.3.4. Enterprise Breakdown Size & Forecasts, 2025-2035
 - 7.5.3.5. Industry Vertical Breakdown Size & Forecasts, 2025-2035
 - 7.5.4. Australia Telecom Expense Management Market
 - 7.5.4.1. Solution Breakdown Size & Forecasts, 2025-2035
 - 7.5.4.2. Service Breakdown Size & Forecasts, 2025-2035
 - 7.5.4.3. Deployment Breakdown Size & Forecasts, 2025-2035
 - 7.5.4.4. Enterprise Breakdown Size & Forecasts, 2025-2035
 - 7.5.4.5. Industry Vertical Breakdown Size & Forecasts, 2025-2035
 - 7.5.5. South Korea Telecom Expense Management Market
 - 7.5.5.1. Solution Breakdown Size & Forecasts, 2025-2035
 - 7.5.5.2. Service Breakdown Size & Forecasts, 2025-2035
 - 7.5.5.3. Deployment Breakdown Size & Forecasts, 2025-2035
 - 7.5.5.4. Enterprise Breakdown Size & Forecasts, 2025-2035
 - 7.5.5.5. Industry Vertical Breakdown Size & Forecasts, 2025-2035
 - 7.5.6. Rest of Asia Pacific Telecom Expense Management Market
 - 7.5.6.1. Solution Breakdown Size & Forecasts, 2025-2035
 - 7.5.6.2. Service Breakdown Size & Forecasts, 2025-2035
 - 7.5.6.3. Deployment Breakdown Size & Forecasts, 2025-2035
 - 7.5.6.4. Enterprise Breakdown Size & Forecasts, 2025-2035
 - 7.5.6.5. Industry Vertical Breakdown Size & Forecasts, 2025-2035
- 7.6. Latin America Telecom Expense Management Market
- 7.6.1. Brazil Telecom Expense Management Market



- 7.6.1.1. Solution Breakdown Size & Forecasts, 2025-2035
- 7.6.1.2. Service Breakdown Size & Forecasts, 2025-2035
- 7.6.1.3. Deployment Breakdown Size & Forecasts, 2025-2035
- 7.6.1.4. Enterprise Breakdown Size & Forecasts, 2025-2035
- 7.6.1.5. Industry Vertical Breakdown Size & Forecasts, 2025-2035
- 7.6.2. Mexico Telecom Expense Management Market
 - 7.6.2.1. Solution Breakdown Size & Forecasts, 2025-2035
 - 7.6.2.2. Service Breakdown Size & Forecasts, 2025-2035
 - 7.6.2.3. Deployment Breakdown Size & Forecasts, 2025-2035
 - 7.6.2.4. Enterprise Breakdown Size & Forecasts, 2025-2035
 - 7.6.2.5. Industry Vertical Breakdown Size & Forecasts, 2025-2035
- 7.7. Middle East & Africa Telecom Expense Management Market
 - 7.7.1. UAE Telecom Expense Management Market
 - 7.7.1.1. Solution Breakdown Size & Forecasts, 2025-2035
 - 7.7.1.2. Service Breakdown Size & Forecasts, 2025-2035
 - 7.7.1.3. Deployment Breakdown Size & Forecasts, 2025-2035
 - 7.7.1.4. Enterprise Breakdown Size & Forecasts, 2025-2035
 - 7.7.1.5. Industry Vertical Breakdown Size & Forecasts, 2025-2035
 - 7.7.2. Saudi Arabia Telecom Expense Management Market
 - 7.7.2.1. Solution Breakdown Size & Forecasts, 2025-2035
 - 7.7.2.2. Service Breakdown Size & Forecasts, 2025-2035
 - 7.7.2.3. Deployment Breakdown Size & Forecasts, 2025-2035
 - 7.7.2.4. Enterprise Breakdown Size & Forecasts, 2025-2035
 - 7.7.2.5. Industry Vertical Breakdown Size & Forecasts, 2025-2035
 - 7.7.3. South Africa Telecom Expense Management Market
 - 7.7.3.1. Solution Breakdown Size & Forecasts, 2025-2035
 - 7.7.3.2. Service Breakdown Size & Forecasts, 2025-2035
 - 7.7.3.3. Deployment Breakdown Size & Forecasts, 2025-2035
 - 7.7.3.4. Enterprise Breakdown Size & Forecasts, 2025-2035
 - 7.7.3.5. Industry Vertical Breakdown Size & Forecasts, 2025-2035
 - 7.7.4. Rest of Middle East & Africa Telecom Expense Management Market
 - 7.7.4.1. Solution Breakdown Size & Forecasts, 2025-2035
 - 7.7.4.2. Service Breakdown Size & Forecasts, 2025-2035
 - 7.7.4.3. Deployment Breakdown Size & Forecasts, 2025-2035
 - 7.7.4.4. Enterprise Breakdown Size & Forecasts, 2025-2035
 - 7.7.4.5. Industry Vertical Breakdown Size & Forecasts, 2025-2035

CHAPTER 8. COMPETITIVE INTELLIGENCE



- 8.1. Top Market Strategies
- 8.2. Calero-MDSL
 - 8.2.1. Company Overview
 - 8.2.2. Key Executives
 - 8.2.3. Company Snapshot
 - 8.2.4. Financial Performance (Subject to Data Availability)
 - 8.2.5. Product/Services Port
 - 8.2.6. Recent Development
 - 8.2.7. Market Strategies
 - 8.2.8. SWOT Analysis
- 8.3. Tangoe Inc.
- 8.4. IBM Corporation
- 8.5. Accenture plc
- 8.6. Sakon
- 8.7. Valicom
- 8.8. Vodafone Group Plc
- 8.9. Cimpl (Upland Software, Inc.)
- 8.10. Tellennium, Inc.
- 8.11. Network Control
- 8.12. Avotus Corporation
- 8.13. Dimension Data
- 8.14. Econocom Group
- 8.15. Asentinel
- 8.16. Cass Information Systems, Inc.



List Of Tables

LIST OF TABLES

- Table 1. Global Telecom Expense Management Market, Report Scope
- Table 2. Global Telecom Expense Management Market Estimates & Forecasts By Region 2024–2035
- Table 3. Global Telecom Expense Management Market Estimates & Forecasts By Solution 2024–2035
- Table 4. Global Telecom Expense Management Market Estimates & Forecasts By Service 2024–2035
- Table 5. Global Telecom Expense Management Market Estimates & Forecasts By Deployment 2024–2035
- Table 6. Global Telecom Expense Management Market Estimates & Forecasts By Enterprise 2024–2035
- Table 7. Global Telecom Expense Management Market Estimates & Forecasts By Industry Vertical 2024–2035
- Table 8. U.S. Telecom Expense Management Market Estimates & Forecasts, 2024–2035
- Table 9. Canada Telecom Expense Management Market Estimates & Forecasts, 2024–2035
- Table 10. UK Telecom Expense Management Market Estimates & Forecasts, 2024–2035
- Table 11. Germany Telecom Expense Management Market Estimates & Forecasts, 2024–2035
- Table 12. France Telecom Expense Management Market Estimates & Forecasts, 2024–2035
- Table 13. Spain Telecom Expense Management Market Estimates & Forecasts, 2024–2035
- Table 14. Italy Telecom Expense Management Market Estimates & Forecasts, 2024–2035
- Table 15. Rest of Europe Telecom Expense Management Market Estimates & Forecasts, 2024–2035
- Table 16. China Telecom Expense Management Market Estimates & Forecasts, 2024–2035
- Table 17. India Telecom Expense Management Market Estimates & Forecasts, 2024–2035
- Table 18. Japan Telecom Expense Management Market Estimates & Forecasts, 2024–2035



Table 19. Australia Telecom Expense Management Market Estimates & Forecasts, 2024–2035

Table 20. South Korea Telecom Expense Management Market Estimates & Forecasts, 2024–2035

Table 21. Brazil Telecom Expense Management Market Estimates & Forecasts, 2024–2035

Table 22. Mexico Telecom Expense Management Market Estimates & Forecasts, 2024–2035

Table 23. UAE Telecom Expense Management Market Estimates & Forecasts, 2024–2035

Table 24. Saudi Arabia Telecom Expense Management Market Estimates & Forecasts, 2024–2035

Table 25. South Africa Telecom Expense Management Market Estimates & Forecasts, 2024–2035

Table 26. Rest of Middle East & Africa Telecom Expense Management Market Estimates & Forecasts, 2024–2035



List Of Figures

LIST OF FIGURES

- Fig 1. Global Telecom Expense Management Market, Research Methodology
- Fig 2. Global Telecom Expense Management Market, Market Estimation Techniques
- Fig 3. Global Market Size Estimates & Forecast Methods
- Fig 4. Global Telecom Expense Management Market, Key Trends 2025
- Fig 5. Global Telecom Expense Management Market, Growth Prospects 2024–2035
- Fig 6. Global Telecom Expense Management Market, Porter's Five Forces Model
- Fig 7. Global Telecom Expense Management Market, PESTEL Analysis
- Fig 8. Global Telecom Expense Management Market, Value Chain Analysis
- Fig 9. Telecom Expense Management Market By Solution, 2025 & 2035
- Fig 10. Telecom Expense Management Market By Service, 2025 & 2035
- Fig 11. Telecom Expense Management Market By Deployment, 2025 & 2035
- Fig 12. Telecom Expense Management Market By Enterprise, 2025 & 2035
- Fig 13. Telecom Expense Management Market By Industry Vertical, 2025 & 2035
- Fig 14. North America Telecom Expense Management Market, 2025 & 2035
- Fig 15. Europe Telecom Expense Management Market, 2025 & 2035
- Fig 16. Asia Pacific Telecom Expense Management Market, 2025 & 2035
- Fig 17. Latin America Telecom Expense Management Market, 2025 & 2035
- Fig 18. Middle East & Africa Telecom Expense Management Market, 2025 & 2035
- Fig 19. Global Telecom Expense Management Market, Company Market Share Analysis (2025)



I would like to order

Product name: Global Telecom Expense Management Market Size study & Forecast, by Solution,

Service, Deployment, Enterprise, Industry Vertical and Regional Forecasts 2025-2035

Product link: https://marketpublishers.com/r/G2281BE4F35CEN.html

Price: US\$ 3,218.00 (Single User License / Electronic Delivery)

If you want to order Corporate License or Hard Copy, please, contact our Customer

Service:

info@marketpublishers.com

Payment

To pay by Credit Card (Visa, MasterCard, American Express, PayPal), please, click button on product page https://marketpublishers.com/r/G2281BE4F35CEN.html