

Europe Mead Beverages Market Research Report 2018

https://marketpublishers.com/r/E79C4511E17EN.html

Date: February 2018

Pages: 129

Price: US\$ 2,350.00 (Single User License)

ID: E79C4511E17EN

Abstracts

Summary

This report studies the Mead Beverages market status and outlook of Europe and major countries, from angles of players, countries, product types and end industries; this report analyzes the top players in Europe and major countries, and splits the Mead Beverages market by product type and applications/end industries.

The global Mead Beverages market is valued at XX million USD in 2018 and is expected to reach XX million USD by the end of 2025, growing at a CAGR of XX% between 2017 and 2025.

Europe also play important roles in global market, with market size of xx million USD in 2018 and will be xx million USD in 2025, with a CAGR of XX.

The major players in Europe market include

Competition by Company

Sales (MT)

Revenue(Million USD)

Volume

Market Share

Value

Market Share

Pleva

XX

xx%

XX

хх%

Battle-Merchant





Europe Mead Beverages Market Research Report 2018



From: Annual Reports, Secondary Information, Press Releases, Expert Interviews and BisReport

Geographically, this report is segmented into several key regions, with sales, revenue, market share and growth Rate of Mead Beverages in these regions, from 2013 to 2025 (forecast), covering

Table Europe Mead Beverages Volume (MT) and Value (Revenue: Million USD) by Regions

Regions
Market Size by Regions
2013

2017

2023

Volume

Value

Volume

Value

Volume

Value

Germany

XX

XX

XX

XX

XX

XX

UK

XX

XX

XX

XX

XX

XX

France

XX

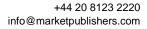
XX

XX

XX

XX

XX

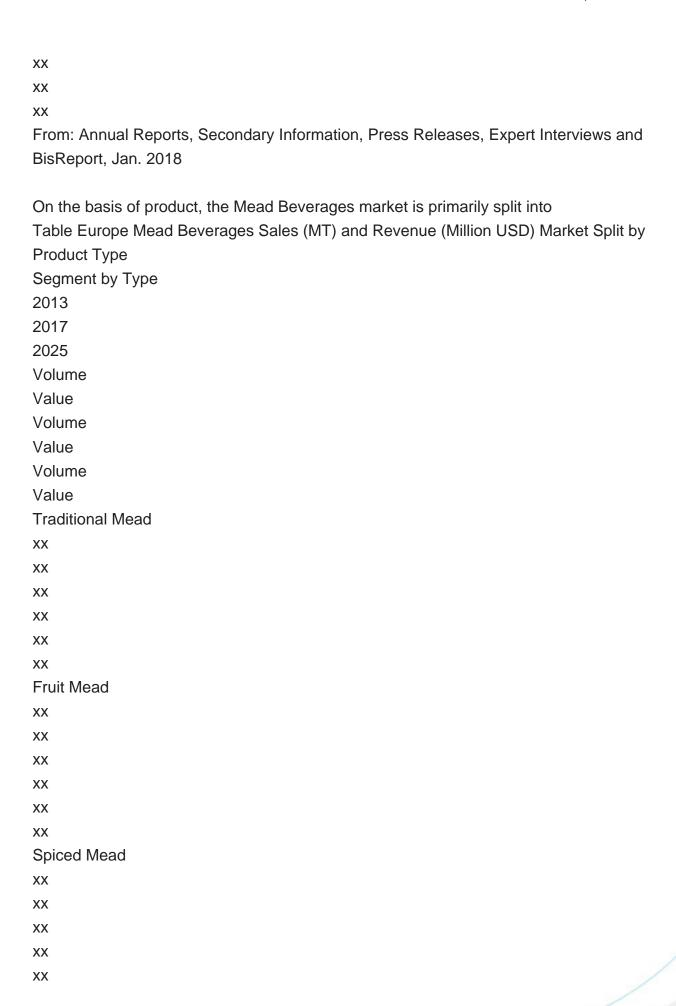




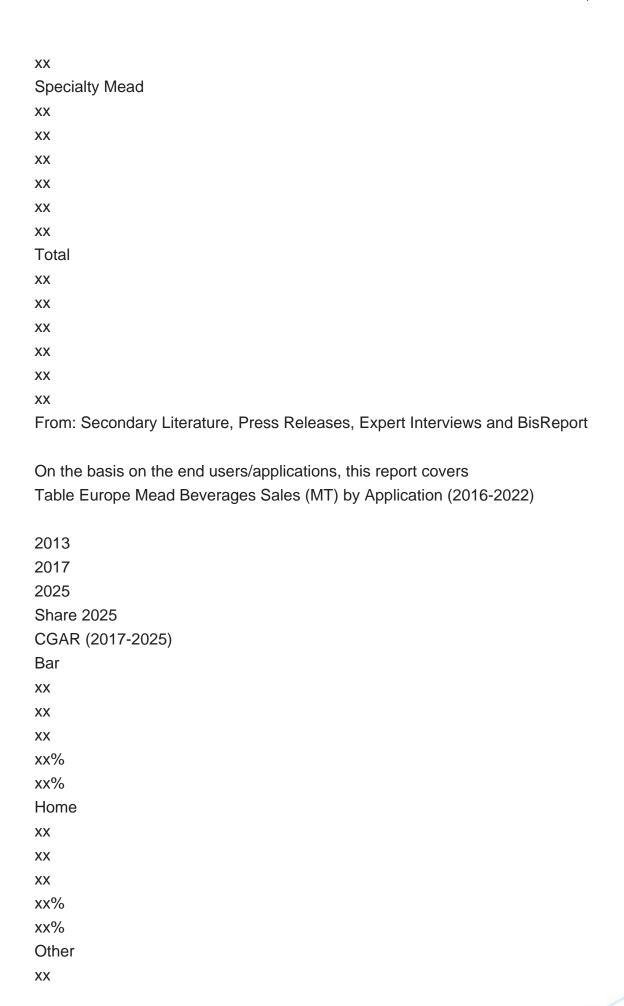
Russia XXXX XXXXXXXXBenelux XX XXXXXXXXXXItaly XXXXXXXXXXXXSpain XXXXXXXXXXXXOthers XXXXXXXXXXXXTotal XX

XX XX











xx xx% xx% Total xx xx xx xx

xx%

From: Secondary Literature, Press Releases, Expert Interviews and BisReport



Contents

SECTION 1 1,3,5-TRIMETHYLBENZENE PRODUCT DEFINITION

SECTION 2 GLOBAL 1,3,5-TRIMETHYLBENZENE MARKET MANUFACTURER SHARE AND MARKET OVERVIEW

- 2.1 Global Manufacturer 1,3,5-Trimethylbenzene Shipments
- 2.2 Global Manufacturer 1,3,5-Trimethylbenzene Business Revenue
- 2.3 Global 1,3,5-Trimethylbenzene Market Overview

SECTION 3 MANUFACTURER 1,3,5-TRIMETHYLBENZENE BUSINESS INTRODUCTION

- 3.1 TCI Chemicals 1,3,5-Trimethylbenzene Business Introduction
- 3.1.1 TCI Chemicals 1,3,5-Trimethylbenzene Shipments, Price, Revenue and Gross profit 2014-2017
 - 3.1.2 TCI Chemicals 1,3,5-Trimethylbenzene Business Distribution by Region
 - 3.1.3 TCI Chemicals Interview Record
 - 3.1.4 TCI Chemicals 1,3,5-Trimethylbenzene Business Profile
 - 3.1.5 TCI Chemicals 1,3,5-Trimethylbenzene Product Specification
- 3.2 Dow Chemical 1,3,5-Trimethylbenzene Business Introduction
- 3.2.1 Dow Chemical 1,3,5-Trimethylbenzene Shipments, Price, Revenue and Gross profit 2014-2017
 - 3.2.2 Dow Chemical 1,3,5-Trimethylbenzene Business Distribution by Region
 - 3.2.3 Interview Record
 - 3.2.4 Dow Chemical 1,3,5-Trimethylbenzene Business Overview
 - 3.2.5 Dow Chemical 1,3,5-Trimethylbenzene Product Specification
- 3.3 The Chemours Company 1,3,5-Trimethylbenzene Business Introduction
- 3.3.1 The Chemours Company 1,3,5-Trimethylbenzene Shipments, Price, Revenue and Gross profit 2014-2017
- 3.3.2 The Chemours Company 1,3,5-Trimethylbenzene Business Distribution by Region
 - 3.3.3 Interview Record
- 3.3.4 The Chemours Company 1,3,5-Trimethylbenzene Business Overview
- 3.3.5 The Chemours Company 1,3,5-Trimethylbenzene Product Specification
- 3.4 Fisher Scientific 1,3,5-Trimethylbenzene Business Introduction
- 3.5 Henry Company 1,3,5-Trimethylbenzene Business Introduction
- 3.6 Manufacturer Six 1,3,5-Trimethylbenzene Business Introduction



SECTION 4 GLOBAL 1,3,5-TRIMETHYLBENZENE MARKET SEGMENTATION (REGION LEVEL)

- 4.1 North America Country
 - 4.1.1 United States 1,3,5-Trimethylbenzene Market Size and Price Analysis 2014-2017
- 4.1.2 Canada 1,3,5-Trimethylbenzene Market Size and Price Analysis 2014-2017
- 4.2 South America Country
- 4.2.1 South America 1,3,5-Trimethylbenzene Market Size and Price Analysis 2014-2017
- 4.3 Asia Country
- 4.3.1 China 1,3,5-Trimethylbenzene Market Size and Price Analysis 2014-2017
- 4.3.2 Japan 1,3,5-Trimethylbenzene Market Size and Price Analysis 2014-2017
- 4.3.3 India 1,3,5-Trimethylbenzene Market Size and Price Analysis 2014-2017
- 4.3.4 Korea 1,3,5-Trimethylbenzene Market Size and Price Analysis 2014-2017
- 4.4 Europe Country
 - 4.4.1 Germany 1,3,5-Trimethylbenzene Market Size and Price Analysis 2014-2017
 - 4.4.2 UK 1,3,5-Trimethylbenzene Market Size and Price Analysis 2014-2017
 - 4.4.3 France 1,3,5-Trimethylbenzene Market Size and Price Analysis 2014-2017
 - 4.4.4 Italy 1,3,5-Trimethylbenzene Market Size and Price Analysis 2014-2017
 - 4.4.5 Europe 1,3,5-Trimethylbenzene Market Size and Price Analysis 2014-2017
- 4.5 Other Country and Region
 - 4.5.1 Middle East 1,3,5-Trimethylbenzene Market Size and Price Analysis 2014-2017
- 4.5.2 Africa 1,3,5-Trimethylbenzene Market Size and Price Analysis 2014-2017
- 4.5.3 GCC 1,3,5-Trimethylbenzene Market Size and Price Analysis 2014-2017
- 4.6 Global 1,3,5-Trimethylbenzene Market Segmentation (Region Level) Analysis 2014-2017
- 4.7 Global 1,3,5-Trimethylbenzene Market Segmentation (Region Level) Analysis

SECTION 5 GLOBAL 1,3,5-TRIMETHYLBENZENE MARKET SEGMENTATION (PRODUCT TYPE LEVEL)

- 5.1 Global 1,3,5-Trimethylbenzene Market Segmentation (Product Type Level) Market Size 2014-2017
- 5.2 Different 1,3,5-Trimethylbenzene Product Type Price 2014-2017
- 5.3 Global 1,3,5-Trimethylbenzene Market Segmentation (Product Type Level) Analysis

SECTION 6 GLOBAL 1,3,5-TRIMETHYLBENZENE MARKET SEGMENTATION (INDUSTRY LEVEL)



- 6.1 Global 1,3,5-Trimethylbenzene Market Segmentation (Industry Level) Market Size 2014-2017
- 6.2 Different Industry Price 2014-2017
- 6.3 Global 1,3,5-Trimethylbenzene Market Segmentation (Industry Level) Analysis

SECTION 7 GLOBAL 1,3,5-TRIMETHYLBENZENE MARKET SEGMENTATION (CHANNEL LEVEL)

- 7.1 Global 1,3,5-Trimethylbenzene Market Segmentation (Channel Level) Sales Volume and Share 2014-2017
- 7.2 Global 1,3,5-Trimethylbenzene Market Segmentation (Channel Level) Analysis

SECTION 8 1,3,5-TRIMETHYLBENZENE MARKET FORECAST 2018-2022

- 8.1 1,3,5-Trimethylbenzene Segmentation Market Forecast (Region Level)
- 8.2 1,3,5-Trimethylbenzene Segmentation Market Forecast (Product Type Level)
- 8.3 1,3,5-Trimethylbenzene Segmentation Market Forecast (Industry Level)
- 8.4 1,3,5-Trimethylbenzene Segmentation Market Forecast (Channel Level)

SECTION 9 1,3,5-TRIMETHYLBENZENE SEGMENTATION PRODUCT TYPE

- 9.1 Preparation Method: Aromatics Separation Product Introduction
- 9.2 Preparation Method:Isomerization Process Product Introduction

SECTION 10 1,3,5-TRIMETHYLBENZENE SEGMENTATION INDUSTRY

- 10.1 Plasticizer Clients
- 10.2 Stabilizer Clients
- 10.3 Curing Agent Clients
- 10.4 Others Clients

SECTION 11 1,3,5-TRIMETHYLBENZENE COST OF PRODUCTION ANALYSIS

- 11.1 Raw Material Cost Analysis
- 11.2 Technology Cost Analysis
- 11.3 Labor Cost Analysis
- 11.4 Cost Overview



SECTION 12 CONCLUSION

LIST OF CHART AND FIGURE

Figure 1,3,5-Trimethylbenzene Product Picture from TCI Chemicals

Chart 2014-2017 Global Manufacturer 1,3,5-Trimethylbenzene Shipments (Units)

Chart 2014-2017 Global Manufacturer 1,3,5-Trimethylbenzene Shipments Share

Chart 2014-2017 Global Manufacturer 1,3,5-Trimethylbenzene Business Revenue (Million USD)

Chart 2014-2017 Global Manufacturer 1,3,5-Trimethylbenzene Business Revenue Share

Chart TCI Chemicals 1,3,5-Trimethylbenzene Shipments, Price, Revenue and Gross profit 2014-2017

Chart TCI Chemicals 1,3,5-Trimethylbenzene Business Distribution

Chart TCI Chemicals Interview Record (Partly)

Figure TCI Chemicals 1,3,5-Trimethylbenzene Product Picture

Chart TCI Chemicals 1,3,5-Trimethylbenzene Business Profile

Table TCI Chemicals 1,3,5-Trimethylbenzene Product Specification

Chart Dow Chemical 1,3,5-Trimethylbenzene Shipments, Price, Revenue and Gross profit 2014-2017

Chart Dow Chemical 1,3,5-Trimethylbenzene Business Distribution

Chart Dow Chemical Interview Record (Partly)

Figure Dow Chemical 1,3,5-Trimethylbenzene Product Picture

Chart Dow Chemical 1,3,5-Trimethylbenzene Business Overview

Table Dow Chemical 1,3,5-Trimethylbenzene Product Specification

Chart The Chemours Company 1,3,5-Trimethylbenzene Shipments, Price, Revenue and Gross profit 2014-2017

Chart The Chemours Company 1,3,5-Trimethylbenzene Business Distribution

Chart The Chemours Company Interview Record (Partly)

Figure The Chemours Company 1,3,5-Trimethylbenzene Product Picture

Chart The Chemours Company 1,3,5-Trimethylbenzene Business Overview

Table The Chemours Company 1,3,5-Trimethylbenzene Product Specification

3.4 Fisher Scientific 1,3,5-Trimethylbenzene Business Introduction

Chart United States 1,3,5-Trimethylbenzene Sales Volume (Units) and Market Size (Million \$) 2014-2017

Chart United States 1,3,5-Trimethylbenzene Sales Price (\$/Unit) 2014-2017

Chart Canada 1,3,5-Trimethylbenzene Sales Volume (Units) and Market Size (Million \$) 2014-2017

Chart Canada 1,3,5-Trimethylbenzene Sales Price (\$/Unit) 2014-2017



Chart South America 1,3,5-Trimethylbenzene Sales Volume (Units) and Market Size (Million \$) 2014-2017

Chart South America 1,3,5-Trimethylbenzene Sales Price (\$/Unit) 2014-2017

Chart China 1,3,5-Trimethylbenzene Sales Volume (Units) and Market Size (Million \$) 2014-2017

Chart China 1,3,5-Trimethylbenzene Sales Price (\$/Unit) 2014-2017

Chart Japan 1,3,5-Trimethylbenzene Sales Volume (Units) and Market Size (Million \$) 2014-2017

Chart Japan 1,3,5-Trimethylbenzene Sales Price (\$/Unit) 2014-2017

Chart India 1,3,5-Trimethylbenzene Sales Volume (Units) and Market Size (Million \$) 2014-2017

Chart India 1,3,5-Trimethylbenzene Sales Price (\$/Unit) 2014-2017

Chart Korea 1,3,5-Trimethylbenzene Sales Volume (Units) and Market Size (Million \$) 2014-2017

Chart Korea 1,3,5-Trimethylbenzene Sales Price (\$/Unit) 2014-2017

Chart Germany 1,3,5-Trimethylbenzene Sales Volume (Units) and Market Size (Million \$) 2014-2017

Chart Germany 1,3,5-Trimethylbenzene Sales Price (\$/Unit) 2014-2017

Chart UK 1,3,5-Trimethylbenzene Sales Volume (Units) and Market Size (Million \$) 2014-2017

Chart UK 1,3,5-Trimethylbenzene Sales Price (\$/Unit) 2014-2017

Chart France 1,3,5-Trimethylbenzene Sales Volume (Units) and Market Size (Million \$) 2014-2017

Chart France 1,3,5-Trimethylbenzene Sales Price (\$/Unit) 2014-2017

Chart Italy 1,3,5-Trimethylbenzene Sales Volume (Units) and Market Size (Million \$) 2014-2017

Chart Italy 1,3,5-Trimethylbenzene Sales Price (\$/Unit) 2014-2017

Chart Europe 1,3,5-Trimethylbenzene Sales Volume (Units) and Market Size (Million \$) 2014-2017

Chart Europe 1,3,5-Trimethylbenzene Sales Price (\$/Unit) 2014-2017

Chart Middle East 1,3,5-Trimethylbenzene Sales Volume (Units) and Market Size (Million \$) 2014-2017

Chart Middle East 1,3,5-Trimethylbenzene Sales Price (\$/Unit) 2014-2017

Chart Africa 1,3,5-Trimethylbenzene Sales Volume (Units) and Market Size (Million \$) 2014-2017

Chart Africa 1,3,5-Trimethylbenzene Sales Price (\$/Unit) 2014-2017

Chart GCC 1,3,5-Trimethylbenzene Sales Volume (Units) and Market Size (Million \$) 2014-2017

Chart GCC 1,3,5-Trimethylbenzene Sales Price (\$/Unit) 2014-2017



Chart Global 1,3,5-Trimethylbenzene Market Segmentation (Region Level) Sales Volume 2014-2017

Chart Global 1,3,5-Trimethylbenzene Market Segmentation (Region Level) Market size 2014-2017

Chart 1,3,5-Trimethylbenzene Market Segmentation (Product Type Level) Volume (Units) 2014-2017

Chart 1,3,5-Trimethylbenzene Market Segmentation (Product Type Level) Market Size (Million \$) 2014-2017

Chart Different 1,3,5-Trimethylbenzene Product Type Price (\$/Unit) 2014-2017

Chart 1,3,5-Trimethylbenzene Market Segmentation (Industry Level) Market Size (Volume) 2014-2017

Chart 1,3,5-Trimethylbenzene Market Segmentation (Industry Level) Market Size (Share) 2014-2017

Chart 1,3,5-Trimethylbenzene Market Segmentation (Industry Level) Market Size (Value) 2014-2017

Chart Global 1,3,5-Trimethylbenzene Market Segmentation (Channel Level) Sales Volume (Units) 2014-2017

Chart Global 1,3,5-Trimethylbenzene Market Segmentation (Channel Level) Share 2014-2017

Chart 1,3,5-Trimethylbenzene Segmentation Market Forecast (Region Level) 2018-2022

Chart 1,3,5-Trimethylbenzene Segmentation Market Forecast (Product Type Level) 2018-2022

Chart 1,3,5-Trimethylbenzene Segmentation Market Forecast (Industry Level) 2018-2022

Chart 1,3,5-Trimethylbenzene Segmentation Market Forecast (Channel Level) 2018-2022

Chart Preparation Method: Aromatics Separation Product Figure

Chart Preparation Method:Aromatics Separation Product Advantage and Disadvantage Comparison

Chart Preparation Method:Isomerization Process Product Figure

Chart Preparation Method:Isomerization Process Product Advantage and Disadvantage Comparison

Chart Plasticizer Clients

Chart Stabilizer Clients

Chart Curing Agent Clients

Chart Others Clients



I would like to order

Product name: Europe Mead Beverages Market Research Report 2018

Product link: https://marketpublishers.com/r/E79C4511E17EN.html

Price: US\$ 2,350.00 (Single User License / Electronic Delivery)

If you want to order Corporate License or Hard Copy, please, contact our Customer

Service:

info@marketpublishers.com

Payment

To pay by Credit Card (Visa, MasterCard, American Express, PayPal), please, click button on product page https://marketpublishers.com/r/E79C4511E17EN.html

To pay by Wire Transfer, please, fill in your contact details in the form below:

riist name.		
Last name:		
Email:		
Company:		
Address:		
City:		
Zip code:		
Country:		
Tel:		
Fax:		
Your message:		
	**All fields are required	
	Custumer signature	

Please, note that by ordering from marketpublishers.com you are agreeing to our Terms & Conditions at https://marketpublishers.com/docs/terms.html

To place an order via fax simply print this form, fill in the information below and fax the completed form to +44 20 7900 3970